## V.V.VANNIAPERUMAL COLLEGE FOR WOMEN



(Belonging to Virudhunagar Hindu Nadars)

An Autonomous Institution Affiliated to Madurai Kamaraj University, Madurai Re-accredited with 'A' Grade (3<sup>rd</sup> Cycle) by NAAC

#### VIRUDHUNAGAR - 626 001

## OUTCOME BASED EDUCATION WITH CHOICE BASED CREDIT SYSTEM **REGULATIONS AND SYLLABUS**

(with effect from Academic Year 2020 - 2021)

V.V.Vanniaperumal College for Women, Virudhunagar, established in 1962, offers 20 UG Programmes, 14 PG Programmes, 6 M.Phil. Programmes and 6 Ph.D. Programmes. The curricula for all these Programmes, except Ph.D. Programmes, have been framed as per the guidelines given by the University Grants Commission (UGC) & Tamil Nadu State Council for Higher Education (TANSCHE) under Choice Based Credit System (CBCS) and the guidelines for Outcome Based Education (OBE).

The Departments of Commerce, English, History, Mathematics, Biochemistry and Tamil upgraded as Research Centres offer Ph.D. Programmes as per the norms and regulations of Madurai Kamaraj University, Madurai and do not come under the purview of CBCS.

#### A. CHOICE BASED CREDIT SYSTEM (CBCS)

The CBCS provides an opportunity for the students to choose Courses from the prescribed Courses. The CBCS is followed as per the guidelines formulated by the UGC. The performance of students is evaluated based on the uniform grading system. Computation of the Cumulative Grade Point Average (CGPA) is made to ensure uniformity in evaluation system.

#### List of Programmes in which CBCS/Elective Course System is implemented

#### UG PROGRAMMES

Arts & Humanities History (E.M. & T.M.), English, Tamil

Mathematics, Zoology, Chemistry, Physics, Biochemistry, Physical & Life Sciences

> Home Science - Nutrition and Dietetics, Costume Design and Fashion, Microbiology, Biotechnology, Computer Science,

Information Technology and Computer Applications.

Commerce, Commerce (Computer Applications), Commerce & Management :

Commerce (Professional Accounting),

Business Administration.

#### **PG PROGRAMMES**

Arts & Humanities : History, English, Tamil

Physical & Life Sciences : Mathematics, Physics, Chemistry, Zoology,

Biochemistry, Home Science - Nutrition and Dietetics,

Computer Science, Information Technology,

Computer Applications (MCA\*)

Commerce & Management : Commerce, Business Administration (MBA\*)

\* AICTE approved Programmes

#### PRE-DOCTORAL PROGRAMMES (M.Phil.)

Arts & Humanities : History, English, Tamil

Physical & Life Sciences : Mathematics, Biochemistry

Commerce & Management : Commerce

#### OUTLINE OF CHOICE BASED CREDIT SYSTEM - UG

- 1. Core Courses
- 2. Discipline Specific Elective Courses (DSEC)
- 3. Allied Courses
- 4. Skill Enhancement Courses (SEC)
- **5.** Non Major Elective Courses (NMEC)
- **6.** Ability Enhancement Compulsory Courses (AECC)
- **7.** Generic Elective Courses (GEC)
- 8. Internship / Field Project
- 9. Self-Study Courses
- 10. Extra Credit Courses (optional)

## List of Non Major Elective Courses (NMEC)

(2020-2023)

## **UG PROGRAMMES**

Name of the Course	Semester	Department
History of India upto A.D.1858	III	History(EM)
இந்திய வரலாறு கி.பி. 1858 வரை	III	History (TM)
Indian National Movement (A.D 1885-1947)	IV	History(EM)
இந்திய தேசிய இயக்கம் (கி.பி. 1885 — 1947)	IV	History(TM)
English for Professions I	III	English
English for Professions II	IV	
இக்கால நீதி இலக்கியம்	III	Tamil
உரைநடை இலக்கியம்	IV	
Basic Hindi – I	III	Hindi
Basic Hindi – II	IV	
Practical Banking	III	Commerce
Basic Accounting Principles	IV	
Business Management	III	Business Administration
Entrepreneurship	IV	
Quantitative Aptitude – I	III	Mathematics
Statistics and Operation Research	IV	
Physics in Everyday life	III	Physics
Fundamentals of Electronics	IV	
Industrial Chemistry	III	Chemistry
Drugs and Natural Products	IV	_
Applied Zoology	III	Zoology
Animal Science	IV	
Basic Food Science	III	Home Science –
Basic Nutrition and Dietetics	IV	Nutrition and Dietetics
Women and Health	III	Biochemistry
Lifestyle associated disorders	IV	J
Medical Lab Technology	III	Microbiology
Applied Microbiology	IV	
Infectious Diseases	III	Biotechnology
Organic Farming	IV	
Basics of Fashion	III	Costume Design And
Interior Designing	IV	Fashion
Introduction to Computers and Office Automation	III	Computer Science
Introduction to Internet and HTML 5	IV	
Spreadsheet	III	Information Technology
Introduction to HTML	IV	
Fundamentals of Computers	III	Computer Applications
Web Design with HTML	IV	
Horticulture – I	III	
Horticulture – II	IV	Botany
மருத்துவ தாவரவியல் - I	III	
மருத்துவ தாவரவியல் - II	IV	
Library and Information Science – I	III	Library Science
Library and Information Science - II	IV	

மேல்நிலை கல்வி வரை தமிழை முதன்மை பாடமாக எடுத்து படிக்காத மாணவிகள் கீழ்கண்ட பாடங்களை கட்டாயம் படிக்க வேண்டும்

- 1. அடிப்படைத் தமிழ் எழுத்தறிதல்
- 2. அடிப்படைத் தமிழ் மொழித்திறனநிதல்

## List of Non Major Elective Courses (NMEC) (2023-2024 onwards)

## **UG PROGRAMMES**

Name of the Course	Semester	Department
History of India up to A.D.1858	III	History(EM)
இந்திய வரலாறு கி.பி. 1858 வரை	III	History (TM)
Indian National Movement (A.D 1885-1947)	IV	History(EM)
இந்திய தேசிய இயக்கம் (கி.பி. 1885 – 1947)	IV	History(TM)
English for Professions I	III	English
English for Professions II	IV	]
இக்கால நீதி இலக்கியம்	III	Tamil
உரைநடை இலக்கியம்	IV	7
Basic Hindi – I	III	Hindi
Basic Hindi – II	IV	1
Fundamental Hindi - I	III	7
Fundamental Hindi - II	IV	7
Practical Banking	III	Commerce
Basic Accounting Principles	IV	1
Financial Literacy I	III	
Financial Literacy II	IV	
Self-Employment and Start-Up Business	III	Commerce CA
Fundamentals of Marketing	IV	1
Women Protection Laws	III	Commerce (Professional
Basic Labour Laws	IV	Accounting)
Business Management	III	Business Administration
Entrepreneurship	IV	1
Quantitative Aptitude I	eative Antitude I	
Basic Statistics	III	
Quantitative Aptitude II	137	
Operations Research	IV	
Physics in Everyday life -I	III	Physics
Physics in Everyday life -II	IV	
Industrial Chemistry	III	Chemistry
Drugs and Natural Products	IV	
Applied Zoology	III	Zoology
Animal Science	IV	
Basic Food Science	III	Home Science – Nutrition
Basic Nutrition and Dietetics	IV	and Dietetics
Women and Health	III	Biochemistry
Lifestyle Associated Disorders	IV	
Medical Lab Technology	III	Microbiology
Applied Microbiology	IV	
Infectious Diseases	III	Biotechnology
Organic Farming	IV	
Basics of Fashion	III	Costume Design And Fashion
Interior Designing	IV	

Introduction to Computers and Office	III	Computer Science
Automation		
Introduction to Internet and HTML 5	IV	Computer Science
MS Office	III	Information Technology
Introduction to HTML	IV	
Fundamentals of Computers	III	Computer Applications
Web Design with HTML	IV	
Horticulture – I	III	
Horticulture – II	IV	Botany
மருத்துவ தாவரவியல் - I	III	
மருத்துவ தாவரவியல் - II	IV	
Library and Information Science – I	III	Library Science
Library and Information Science - II	IV	
Cadet Corps for Career Development I	Corps for Career Development I III National Cadet Corps	
Cadet Corps for Career Development II	IV	

மேல்நிலைக் கல்வி வரை தமிழை முதன்மைப் பாடமாக எடுத்துப் படிக்காத மாணவிகள் கீழ்க்கண்ட பாடங்களைக் கட்டாயம் படிக்க வேண்டும்

- 1. அடிப்படைத் தமிழ் எழுத்தறிதல்
- 2. அடிப்படைத் தமிழ் மொழித்திறனறிதல்

# List of Ability Enhancement Compulsory Courses (AECC) & Generic Elective Courses (GEC) offered

#### ABILITY ENHANCEMENT COMPULSORY COURSES (AECC)

- 1. Value Education
- 2. Environmental Studies

#### **GENERIC ELECTIVE COURSES 1**

- 1. Human Rights
- 2. Women Studies

#### **GENERIC ELECTIVE COURSES 2**

- 1. Constitution of India
- 2. Modern Economics
- 3. Adolescent Psychology
- 4. Disaster Management

#### B. OUTCOME BASED EDUCATION (OBE) FRAMEWORK

The core philosophy of Outcome Based Education rests in employing a student - centric learning approach to measure the performance of students based on a set of predetermined outcomes. The significant advantage of OBE is that it enables a revamp of the curriculum based on the learning outcomes, upgrade of academic resources, quality enhancement in research and integration of technology in the teaching —learning process.

It also helps in bringing clarity among students as to what is expected of them after completion of the Programme in general and the Course in particular. The OBE directs the teachers to channelize their teaching methodologies and evaluation strategies to attain the PEOs and fulfil the Vision and Mission of the Institution.

#### **Vision of the Institution**

The founding vision of the Institution is to impart Quality Education to the rural womenfolk and to empower them with knowledge and leadership quality.

## **Mission of the Institution**

The mission of the Institution is to impart liberal education committed to quality and excellence. Its quest is to mould learners into globally competent individuals instilling in them life-oriented skills, personal integrity, leadership qualities and service mindedness.

# B.1 Programme Educational Objectives, Programme Outcomes and Programme Specific Outcomes

It is imperative for the institution to set the Programme Educational Objectives (PEOs), Programme Outcomes (POs) and Course Outcomes (COs), consistent with its Vision and Mission statements. The PEOs and the POs should be driven by the mission of the institution and should provide distinctive paths to achieve the stated goals. The PEOs for each Programme have to fulfil the Vision and Mission of the Department offering the Programme.

#### **Vision of the Department of Computer Science**

The Department of Computer Science is envisioned to create industry ready Computer Science students with ardour for personal growth.

#### Mission of the Department of Computer Science

To create an environment conducive for transforming rural women students into eminent students prepared for a globalized technological era and to instil in them a passion to strive for perpetual personal uplift.

PEO1	Students gain knowledge and expertise in advanced domains of Computer
	Science like website design, mobile apps development and data analytics.
PEO2	The rural women students will emerge as eminent software professionals with
	team building capacity and leadership quality to suit the modern software
	industry.
PEO3	The students imbibe moral values and professional ethics to shape themselves as
	skilled persons to work as an individual with topical updates and as a team to
	contribute towards the need of industry and society.

## Programme Educational Objectives (PEOs) of B.Sc. Computer Science

Key Components of Mission Statement	Programme Educational Objectives (PEOs)			
	PEO1	PEO2	PEO3	
transforming rural women students		V		
eminent students	V	V	V	
prepared for a globalized technological era	V	V		
a passion to strive for perpetual personal uplift			V	

#### **B.1.2 Programme Outcomes (POs)**

POs shall be based on Graduate Attributes (GAs) of the Programme. The GAs are the attributes expected of a graduate from a Programme in terms of knowledge, skills, attitude and values. The Graduate Attributes include Disciplinary Knowledge, Communication Skills, Critical Thinking, Problem Solving, Analytical Reasoning, Research Related Skills, Co-operation/Team Work, Scientific Reasoning, Reflective Thinking, Information/Digital Literacy, Multicultural Competence, Moral and Ethical Awareness/Reasoning, Leadership Qualities and Lifelong Learning.

#### On successful completion of the Programme, the students will be able to

- apply effectively the acquired knowledge and skill in the field of Arts, Physical Science, Life Science, Computer Science, Commerce and Management for higher studies and employment. (*Disciplinary Knowledge*)
- 2 communicate proficiently and confidently with the ability to express original/complex ideas effectively in different situations. (*Communication Skills*)
- 3 identify, formulate and solve problems in real life situations scientifically / systematically by adapting updated skills in using modern tools and techniques. (Scientific Reasoning and Problem Solving)
- 4 critically analyse, synthesize and evaluate data, theories and ideas to provide valid suggestions for the betterment of the society. (*Critical Thinking and Analytical Reasoning*)
- 5 use ICT in a variety of self-directed lifelong learning activities to face career challenges in the changing environment. (*Digital Literacy*, *Self Directed and Lifelong Learning*)

- 6 self-manage and function efficiently as a member or a leader in diverse teams in a multicultural society for nation building. (*Co-operation/Team Work and Multicultural Competence*)
- 7 uphold the imbibed ethical and moral values in personal, professional and social life for sustainable environment. (*Moral and Ethical Awareness*)

#### **B.1.3 Programme Specific Outcomes (PSOs)**

Based on the Programme Outcomes, Programme Specific Outcomes are framed for each UG Programme. Programme Specific Outcomes denote what the students would be able to do at the time of graduation. They are Programme specific. It is mandatory that each PO should be mapped to the respective PSO.

#### PROGRAMME SPECIFIC OUTCOMES

#### On completion of B.Sc. Computer Science programme, the students will be able to

#### **PO1 -** Disciplinary Knowledge

- **PSO 1.a:** apply principles, methods and techniques of various domains of Computer Science and courses related to Computer Science to a wide range of applications.
  - **PSO 1.b:** use modern software development tools, packages and platforms.

#### **PO2 -** Communication Skills

- **PSO 2.a:** give and receive clear instructions, write effectual reports, design documentation and make remarkable presentations on concepts related to Computer Science.
- **PSO 2.b:** express complex technical ideas effectively to peers, other assemblage like IT community and the entire society.

#### **PO3 -** Scientific Reasoning and Problem Solving

**PSO 3:** design and develop computer programs using programming languages efficiently, in the areas related to database management, mobile applications, operating systems and web design.

## PO4 - Critical Thinking and Analytical Reasoning

**PSO 4:** analyse real world problems, identify and formulate the computing requirements appropriate to give efficient and constructive solutions in different fields of Computer Science and for environmental sustainability.

## PO5 - Digital Literacy, Self - directed and Lifelong Learning

**PSO 5.a:** create high quality e-content for demonstrating complex concepts; pursue the appropriate Massive Open Online Courses.

**PSO 5.b:** adapt to an ever-changing technological landscape by pursuing higher studies and engaging in independent and life-long learning.

#### **PO6 -** Cooperation/Team Work and Multi-Cultural Competence

**PSO 6:** demonstrate the knowledge of technological and management principles to work as a member or leader, with multicultural competence in diverse teams of software projects.

#### **PO7 -** Moral and Ethical Awareness

**PSO 7**: develop innovative applications as an employee of a company or an entrepreneur, employing contemporary technologies adhering to ethical, security and legal issues of Internet and Cyber systems.

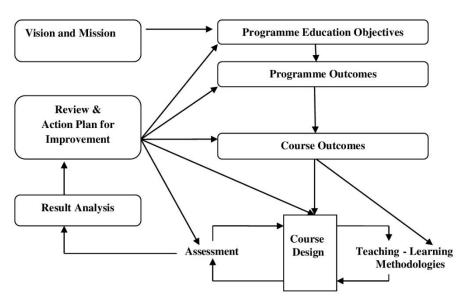
## **PO-PEO Mapping Matrix**

Attainment of PEOs can be measured by a PO-PEO matrix. PEOs should evolve through constant feedback from alumnae, students, industry, management, *etc*. It is mandatory that each PEO should be mapped to at least one of the POs.

PEOs	PEO1	PEO2	PEO3
POs/PSOs			
PO1/PSO1	✓	✓	✓
PO2/PSO2	✓	✓	✓
PO3/PSO3	✓	✓	-
PO4/PSO4	✓	✓	✓
PO5/PSO5	✓	✓	-
PO6/PSO6	✓	✓	✓
PO7/PSO7	-	✓	✓

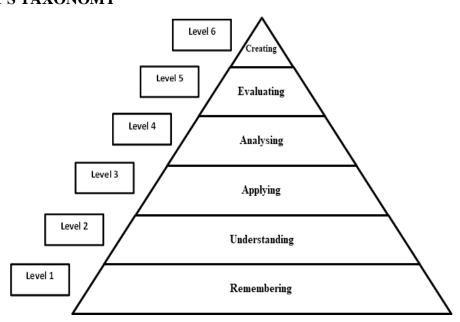
#### **B.1.4** Course Outcomes (COs)

Course Outcomes are narrow statements restricted to the Course contents given in five units. Course Outcomes describe what students would be capable of, after learning the contents of the Course. They reflect the level of knowledge gained, skills acquired and attributes developed by the students after learning of Course contents. COs are measurable, attainable and manageable in number. COs contribute to attain POs in such a way that each CO addresses at least one of the POs and also each PO is reasonably addressed by adequate number of COs.



It is important to determine the methods of assessment. A comprehensive assessment strategy may be outlined using the revised Bloom's Taxonomy levels.

#### **BLOOM'S TAXONOMY**



#### **CO – PO Mapping of Courses**

After framing the CO statements, the COs framed for each Course is mapped with POs based on the relationship that exists between them. The COs which are not related to any of the POs is indicated with (-), signifying Nil. Measurement Mapping is based on Four Points Scale [High (H), Medium (M), Low (L) and Nil (-)]. For calculating weighted percentage of contribution of each Course in the attainment of the respective POs, the weights assigned for H, M and L are 3, 2and 1 respectively.

## **CO-PO/PSO Mapping Table (Course Articulation Matrix)**

PO/PSOs	PO1/	PO2/	PO3/	PO4/	PO5/	PO6/	PO7/
COs	PSO1	PSO2	PSO3	PSO4	PSO5	PSO6	PSO7
CO1							
CO2							
CO3							
CO4							
CO5							

#### **ELIGIBILITY FOR ADMISSION**

Candidate should have passed the Higher Secondary Examination conducted by the Board of Higher Secondary Education, Tamil Nadu or any other examination accepted by Academic Council with Mathematics as one of the subjects.

#### **DURATION OF THE PROGRAMME**

The candidates shall undergo the prescribed Programme of study for a period of three academic years (six semesters).

#### **MEDIUM OF INSTRUCTION**

English

## **COURSES OFFERED**

Part I	:	Tamil/Hindi/Alternate Course		
Part II	:	English		
Part III	:	Core Courses		
	:	Discipline Specific Elective Courses		
	:	Allied Courses		
	:	Self-Study Course		
Part IV	:	Skill Enhancement Courses (SEC)		
	:	Field Project/Internship		
	:	Non-Major Elective Courses (NMEC)		
	:	Ability Enhancement Compulsory Courses (AECC)		
	:	Generic Elective Courses (GEC)		
	:	Self-Study Course		
Part V	:	National Service Scheme/ Physical Education/ Youth Red Cross		
		Society/ Red Ribbon Club/ Science Forum/ Eco Club/ Library and		
		Information Science/ Consumer Club / Health and Fitness Club and		
		National Cadet Corps/ Rotaract club		

## **B.2. EVALUATION SCHEME**

## **B.2.1 PART II**

Components	Internal Assessment Marks	External Examination Marks	Total Marks
Theory	15	75	100
Practical	5+5	1	

## INTERNAL ASSESSMENT

## **Distribution of Marks**

Mode of Evaluation	Marks
Periodic Test	15
Practical	10
Total	25

Three Periodic Tests - Average of the best two will be considered

## **B.2.1.1 PART II (II UG – 2023-2024 onwards)**

Components	Internal Assessment Marks	External Examination Marks	Total Marks
Test	15	60	100
Practical	10	15	

## INTERNAL ASSESSMENT

## **Distribution of Marks**

Mode of Evaluation	Marks
Periodic Test	15
Practical	10
Total	25

Three Periodic Tests - Average of the best two will be considered

## **EXTERNAL ASSESSMENT**

## **Distribution of Marks**

Mode of Evaluation	Marks
Theory	60
Practical	15
Total	75

# B 2.1 Part I & PART III - Core Courses, Discipline Specific Elective Courses & Allied Courses

Components	Internal Assessment Marks	External Examination Marks	Total Marks
Theory	25	75	100
Practical	40	60	100
Project	100	-	100

## INTERNAL ASSESSMENT

Distribution of Marks

## Theory

Mode of Evaluation			Marks
Periodic Test		:	15
Assignment	Core: I UG-K4 Level,	:	5
	II & III UG- K5 Level		
	Part I & Allied: K4 Level		
	DSEC: K5 Level		
Quiz	K2 Level	:	5
	Total	:	25

**Duration: 2 Hours** 

Three Periodic Tests - Average of the best two will be considered

Two Assignments - Best of the two will be considered

Three Quiz Tests - Best of the three will be considered

#### **Practical**

Mode of Evaluation Marks		Marks
Periodic Test	:	30
Record and Performance	:	10
Total	:	40

Three Periodic Tests – Average of the best two will be considered

## **Question Pattern for Periodic Tests**

Section	Types of Question	No. of Questions	No. of Questions	Marks for each	Total Marks
			to be answered	Question	
A	Multiple Choice	4	4	1	4
Q.No.(1-4)		4	<del>'1</del>	1	4
В	Internal Choice -	3	3	7	21
Q.No.(5-7)	Either or Type	3	3	,	∠1 
С	Internal Choice –	2	2	10	20
Q.No.(8-9)	Either or Type	2	2	10	20
				Total	45*

<sup>\*</sup>The total marks obtained in the Periodic Test will be calculated for 15 marks

## **EXTERNAL EXAMINATION**

## **Question Pattern**

Section	Types of Question	No. of Questions	No. of Questions to be answered	Marks for each Question	Total Marks
A Q. No. (1- 10)	Multiple Choice	10	10	1	10
B Q. No. (11 -15)	Internal Choice – Either or Type	5	5	7	35
C Q. No. (16-18)	Internal Choice – Either or Type	3	3	10	30
	•	•		Total	75

**Duration: 3 Hours** 

#### **PROJECT**

## **Assessment by Internal Examiner only**

#### **Distribution of Marks**

Mode of Evaluation	Marks
Project Work and Report	60
Presentation and Viva -Voce	40
Total	100

#### **B.2.2 PART III - SELF STUDY COURSE**

#### Core Courses Quiz - Online

Assessment by Internal Examiner only

- Question Bank is prepared by the Faculty Members of the Departments for all the Core Courses offered in all Semesters.
- No. of Ouestions to be taken 700.
- Multiple Choice Question pattern is followed.
- Online Test will be conducted in VI Semester for 100 Marks.
- Model Examination is conducted after two periodic tests.

#### **Distribution of Marks**

Mode of Evaluation	Marks
Periodic Test	40
Model Examination	60
Total	100

Two Periodic Tests - Better of the two will be considered

## **B.2.3 PART IV - Skill Enhancement Courses & Non Major Elective Courses**

#### **INTERNAL ASSESSMENT**

#### **Distribution of Marks**

## **Theory**

Mode of Evaluation			Marks
Periodic Test		:	25
Assignment	SEC: K4 Level	:	10
	NMEC:K3 Level		
Quiz	K2 Level	:	5
	Total	:	40

Three Periodic tests - Average of the best two will be considered

Two Assignments

- Better of the two will be considered

- Best of the three will be considered

**Duration: 1 Hour** 

**Duration: 2 Hours** 

#### **Practical**

Mode of Evaluation	Marks
Periodic Test	30
Record and Performance	10
Total	40

Three Periodic Tests – Average of the best two will be considered

## **Question Pattern for Periodic Tests**

Section	Types of Question	No. of Questions	No. of Questions to be answered	Marks for each Question	Total Marks
A Q. No.(1-3)	Internal Choice (Either or Type)	3	3	5	15
B Q. No.4	Internal Choice (Either or Type)	1	1	10	10
	•			Total	25

#### **EXTERNAL EXAMINATION**

## **Question Pattern**

Section	Types of Question	No. of Questions	No. of Questions to be answered	Marks for each Question	Total Marks
A Q. No.(1- 6)	Internal Choice (Either or Type)	6	6	5	30
B Q. No.(7-9)	Internal Choice (Either or Type)	3	3	10	30
				Total	60

# B.2.4 PART IV- Ability Enhancement Compulsory Courses (AECC) & Generic Elective Courses (GEC)

- Assessment by Internal Examiner only
- Model Examination is conducted after two periodic tests.
- •Book and Study Material prepared by the Faculty Members of the respective departments will be prescribed.

**Duration: 1 Hour** 

#### **Distribution of Marks**

Mode of Evaluation			Marks
Periodic Test		:	30
Assignment	K2 Level	:	10
Model Examination	Model Examination		60
	Total	:	100

Two Periodic tests

- Better of the two will be considered

Two Assignments

- Better of the two will be considered

## **Question Pattern for Periodic Test**

Section	Types of Question	No. of Questions	No. of Questions to be answered	Marks for each Question	Total Marks
A Q. No.(1-3)	Internal Choice - Either or Type	3	3	6	18
B Q. No.4	Internal Choice - Either or Type	1	1	12	12
		•		Total	30
<b>Question Patt</b>	ern for Model Exan	ination		Duration: 2	2 Hours

## **Question Pattern for Model Examination**

Section	Types of Question	No. of Questions	No. of Questions to be answered	Marks for each Question	Total Marks
A Q. No. (1-5)	Internal Choice - Either or Type	5	5	6	30
B Q. No. (6-8)	Internal Choice - Either or Type	3	3	10	30
				Total	60

## **B.2.5 SELF STUDY COURSE**

## **Practice for Competitive Examinations**

Assessment by Internal Examiner only

- Question Bank prepared by the Faculty Members of the respective Departments will be followed.
- Multiple Choice Question pattern is followed.
- Online Test will be conducted in V Semester for 100 Marks.
- Model Examination is conducted after two periodic tests.

## **Subject-wise Allotment of Marks**

Subject	Marks
Tamil	10
English	10
History	10
Mathematics	10
Current affairs	10
Commerce, Law & Economics	10
Physical Sciences	10
Life Sciences	15
Computer Science	5
Food and Nutrition	5
Sports and Games	5
Total	100

## **Distribution of Marks**

Mode of Evaluation	Marks
Periodic Test	40
Model Examination	60
Total	100

Two Periodic Tests - Better of the two will be considered

## **B.2.6 Part V – Extension Activities**

Assessment by Internal examiner only

## **Distribution of Marks**

Mode of Evaluation	Marks
Attendance	5
Performance	10
Report/Assignment/Project/Camp/Practical	10
Total	25*

<sup>\*</sup>The marks obtained will be calculated for 100 marks

## **B.2.7 EXTRA CREDIT COURSES (OPTIONAL)**

Assessment by Internal Examiner only

Question Pattern Duration: 3 Hours

Section	Types of Question	No. of Questions	No. of Questions to be answered	Marks for each Question	Total Marks
A Q. No.(1-10)	Multiple Choice	10	10	1	10
B Q. No.(11-15)	Internal Choice – Either or Type	5	5	9	45
C Q. No.(16-18)	Internal Choice – Either or Type	3	3	15	45
				Total	100

#### ELIGIBILITY FOR THE DEGREE

The candidate will not be eligible for the Degree without completing the prescribed Courses of study, lab work, *etc.*, and a minimum Pass marks in all the Courses.

- ➤ No Pass minimum for Internal Theory Assessment.
- ➤ Pass minimum for External Examination is 27 marks out of 75 for Core Courses, Discipline Specific Elective Courses and Allied Courses.
- ➤ Pass minimum for External Examination is 21 marks out of 60 for Skill Enhancement Courses and Non Major Elective Courses.
- Pass minimum for Internal Practical is 19 marks out of 40.
- > The aggregate minimum pass percentage is 40.
- > Pass minimum for External Practical Examination is 21 marks out of 60 marks.
- ➤ Pass minimum for Ability Enhancement Compulsory Course and Generic Elective Course is 40.
- ➤ Pass minimum for Self Study Courses is 40.

#### **ATTENDANCE**

- (a) The students who have attended the classes for 76 days (85%) and above are permitted to appear for the Summative Examinations without any condition.
- (b) The students who have only 60-75 days (66% 84%) of attendance are permitted to appear for the Summative Examinations after paying the required fine amount and fulfilling other conditions according to the respective cases.
- (c) The students who have attended the classes for 59 days and less upto 45 days (50%-65%) can appear for the Summative Examinations only after getting special permission from the Principal.
- (d) The students who have attended the classes for 44 days or less (50%) cannot appear for the Summative Examinations and have to repeat the whole semester.
  - ➤ These rules are applicable to UG, PG and M.Phil. Programmes and come into effect from 2020-2021 onwards.
  - ➤ For Certificate, Diploma, Advanced Diploma and Post Graduate Diploma Programmes, the students require 75% of attendance to appear for the Theory/Practical Examinations.

#### **B.3 ASSESSMENT MANAGEMENT PLAN**

An Assessment Management Plan that details the assessment strategy both at the Programme and the Course levels is prepared. The continuous assessment is implemented using an assessment rubric to interpret and grade students.

#### **B.3.1** Assessment Process for CO Attainment

Assessment is one or more processes carried out by the institution that identify, collect and prepare data to evaluate the achievement of Course Outcomes and Programme Outcomes. Course Outcome is evaluated based on the performance of students in the Continuous Internal Assessments and in End Semester Examination of a Course. Target levels of attainment shall be fixed by the Course teacher and Heads of the respective departments.

**Direct Assessment (rubric based)**-Conventional assessment tools such as Term Test, Assignment, Quiz and End Semester Summative Examination are used.

**Indirect Assessment** – Done through Course Exit Survey.

#### **CO** Assessment Rubrics

For the evaluation and assessment of COs and POs, rubrics are used. Internal assessment contributes 40% and End Semester assessment contributes 60% to the total attainment of a CO for the theory Courses. For the practical Courses, internal assessment contributes 50% and Semester assessment contributes 50% to the total attainment of a CO. Once the Course Outcome is measured, the PO can be measured using a CO-PO matrix.

#### **CO** Attainment

#### **Direct CO Attainment**

Course outcomes of all Courses are assessed and the CO – wise marks obtained by all the students are recorded for all the assessment tools. The respective CO attainment level is evaluated based on set attainment rubrics.

#### **Attainment Levels of COs**

Assessment Methods		Attainment Levels
Internal Assessment	Level 1	50% of students scoring more than average marks or set target marks in Internal Assessment tools
	Level 2	55% of students scoring more than average marks or set target marks in Internal Assessment tools
	Level 3	60% of students scoring more than average marks or set target marks in internal Assessment tools
End Semester Summative Examination	Level 1	50% of students scoring more than average marks or set target marks in End Semester Summative Examination
	Level 2	55% of students scoring more than average marks or set target marks in End Semester Summative Examination
	Level 3	60% of students scoring more than average marks or set target marks in End Semester Summative Examination

#### **Target Setting for Assessment Method**

For setting up the target of internal assessment tools, 55% of the maximum mark is fixed as target. For setting up the target of End Semester Examination, the average mark of the class shall be set as target.

#### Formula for Attainment for each CO

Attainment = Percentage of students who have scored more than the target marks

Percentage of Attainment= Number of Students who Scored more than the Target x 100

Total Number of Students

#### **Indirect CO Attainment**

At the end of each Course, an exit survey is conducted to collect the opinion of the students on attainment of Course Outcomes. A questionnaire is designed to reflect the views of the students about the attainment of Course outcomes.

#### Overall CO Attainment = 75% of Direct CO Attainment + 25 % of Indirect CO Attainment

In each Course, the level of attainment of each CO is compared with the predefined targets. If the target is not reached, the Course teacher takes necessary steps for the improvement to reach the target.

For continuous improvement, if the target is reached, the Course teacher can set the target as a value greater than the CO attainment of the previous year.

#### **B.3.2** Assessment Process for Overall PO Attainment

With the help of CO against PO mapping, the PO attainment is calculated. PO assessment is done by giving 75% weightage to direct assessment and 25% weightage to indirect assessment. Direct assessment is based on CO attainment, where 75% weightage is given to attainment through End Semester examination and 25% weightage is given to attainment through internal assessments. Indirect assessment is done through Graduate Exit Survey and participation of students in Co-curricular/Extra-curricular activities.

## **PO** Assessment Tools

<b>Mode of Assessment</b>	<b>Assessment Tool</b>	Description
Direct Attainment	CO Assessment	This is computed from the calculated CO
(Weightage -75%)		Attainment value for each Course
Indirect Attainment	Graduate	At the end of the Programme, Graduate Exit
(Weightage - 25%)	Exit Survey	Survey is collected from the students and it
	10%	gives the opinion of the students on
		attainment of Programme Outcomes
	Co-curricular /	For participation in Co-curricular /
	Extracurricular	Extracurricular activities during the period of
	activities 15%	their study.

## **Programme Articulation Matrix (PAM)**

<b>Course Code</b>	Course Title	PO1	PO2	PO3	PO4	PO5	PO6	PO7	PO8
Average Direct PO	Attainment								
Direct PO Attainme	ent in								
percentage									

## **Indirect Attainment of POs for all Courses**

POs	PO1	PO2	PO3	PO4	PO5	PO6	PO7	PO8
Graduate Exit Survey								
Indirect PO Attainment								

## **Attainments of POs for all Courses**

POs	PO1	PO2	PO3	PO4	PO5	PO6	PO7	PO8
Direct Attainment (Weightage - 75%)								
Indirect Attainment (Weightage - 25%)								
Overall PO Attainment								

**Overall PO Attainment= [75% of Direct PO Attainment +** 

25% of Indirect PO Attainment (Graduate Exit Survey & Participation in Co- curricular and Extracurricular Activities)]

## **Expected Level of Attainment for each of the Programme Outcomes**

POs	Level of Attainment
Value >= 70%	Excellent
Value >= 60 % and Value < 70%	Very Good
Value >= 50 % and Value < 60%	Good
Value >= 40% and Value < 50%	Satisfactory
Value < 40%	Not Satisfactory

## Level of PO attainment

<b>Graduation Batch</b>	Overall PO Attainment	Whether Expected Level of
	(in percentage)	PO is Achieved?
		(Yes/No)

## **B.3.3** Assessment Process for PEOs

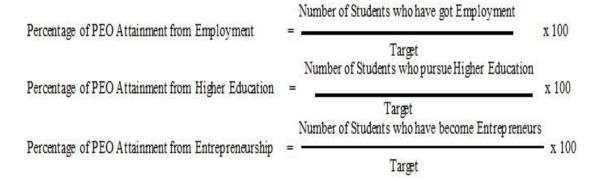
The curriculum is designed so that all the courses contribute to the achievement of PEOs. The attainment of PEOs is measured after 5 years of completion of the programme only through Indirect methods.

## **Target for PEO Attainment**

Assessment Criteria	Target (UG)	Target (PG)
Record of Employment	25% of the class strength	30% of the class strength
Progression to Higher Education	40% of the class strength	5% of the class strength
Record of Entrepreneurship	2% of the class strength	5% of the class strength

## **Attainment of PEOs**

Assessment Criteria & Tool	Weightage
Record of Employment	10
Progression to Higher Education	20
Record of Entrepreneurship	10
Feedback from Alumnae	30
Feedback from Parents	10
Feedback from Employers	20
<b>Total Attainment</b>	100



#### **Expected Level of Attainment for each of the Programme Educational Objectives**

PO	S	Level of Attainment
Value >= 70%		Excellent
Value >= 60 % a	and Value < 70%	Very Good
Value $>=$ 50 % a	and Value < 60%	Good
Value $>=$ 40% a	and Value < 50%	Satisfactory
Value < 40%		Not Satisfactory

#### **Level of PEO Attainment**

<b>Graduation Batch</b>	Overall PEO Attainment	Whether Expected Level of
	(in percentage)	PEO is Achieved?
		(Yes/No)

## C. PROCESS OF REDEFINING THE PROGRMME EDUCATIONAL OBJECTIVES

The college has always been involving the key stake holders in collecting information and suggestions with regard to curriculum development and curriculum revision. Based on the information collected the objectives of the Programme are defined, refined and are inscribed in the form of PEOs. The level of attainment of PEOs defined earlier will be analysed and will identify the need for redefining PEOs. Based on identified changes in terms of curriculum, regulations and PEOs, the administrative system like Board of Studies, Academic Council and Governing Body may recommend appropriate actions. As per the Outcome Based Education Framework implemented from the Academic Year 2020 -2021, the following are the Programme Structure, the Programme Contents the Course Contents of B.Sc. and Programme.

## V.V.VANNIAPERUMAL COLLEGE FOR WOMEN



(Belonging to Virudhunagar Hindu Nadars)
An Autonomous Institution Affiliated to Madurai Kamaraj University, Madurai
Re-accredited with 'A' Grade (3<sup>rd</sup> Cycle) by NAAC

#### VIRUDHUNAGAR - 626 001

## **BACHELOR OF SCIENCE COMPUTER SCIENCE (UG) (2019)**

Outcome Based Education with Choice Based Credit System
Programme Structure - Allotment of Hours and Credits
For those who joined in the Academic Year 2020 – 2021 and after

		Semester					
_	I	II	III	IV	V	VI	Number
Components							of Hours
							Credits
Part I: Tamil /Hindi	6(3)	6(3)	5(3)	5 (3)	_	_	22(12)
Part II: English	6(3)	6(3)	6(3)	6 (3)	_	_	24(12)
Part III: Core, Allied and DSEC Co	` '	-(-)	- (- )	- (-)			· /
Core Course	5(4)	5(4)	4(4)	4(4)	5(5)	5 (5)	28(26)
Core Course	-	-	4(3)	-	5 (5)	5 (5)	14(13)
Core Course	_	_	_	-	5 (5)	5 (5)	10(10)
Core Course Practical	5 (3)	5 (3)	4(2)	4(2)	5 (2)	4(2)	27(14)
DSEC	-	-	-	-	4 (4)	5 (4)	9 (8)
DSEC Practical	-	_	-	-	4(2)	4(2)	8 (4)
Project					0(1)	, ,	0(1)
Allied Course	4 (4)	4 (4)	4 (4)	4 (4)	-	-	16(16)
Self Study Course	-	-	-	-	-	0(1)	0(1)
Part IV: Skill Enhancement Courses	, Non Ma	jor Electi	ve Cours	ses, Abili	ty Enhan	cement	
Compulsory Courses, Generic Elective	e Courses	, & Self S	Study Co	urse			
SEC	2(2)	2(2)	-	2(2)	_	2(2)	8 (8)
SEC	-	2(2)	-	2(2)	-	-	4 (4)
Non Major Elective	-	-	2 (2)	2(2)	-	-	4 (4)
AECC 1 (Value Education)	2(2)	-	-	-	-	-	2 (2)
AECC 2 (Environmental Studies)	-	-	-	-	2(1)	-	2(1)
GEC 1	-	-	1(1)	-	-	_	1(1)
GEC 2	-	-	-	1(1)	-	-	1(1)
Self Study Course	-	-	-	-	0(1)	-	0(1)
Part V – Extension Activities	-	-	-	0(1)	-	-	0(1)
Total	30	30	30	30	30	30	180
	(21)	(21)	(22)	(24)	(26)	(26)	(140)
Extra Credit Course					0(2)	-	0(2)

DSEC: Discipline Specific Elective Course

AECC: Ability Enhancement Compulsory Course

GEC: Generic Elective Course

## V.V.VANNIAPERUMAL COLLEGE FOR WOMEN



(Belonging to Virudhunagar Hindu Nadars)
An Autonomous Institution Affiliated to Madurai Kamaraj University, Madurai
Re-accredited with 'A' Grade (3<sup>rd</sup> Cycle) by NAAC
VIRUDHUNAGAR - 626 001

## **PART I - TAMIL**

S.No.	Sem.	Code	Title of Paper	Credits	Marks
1.	I	20UTAG11	பொதுத்தமிழ் தாள் I	3	100
2.	II	20UTAG21	பொதுத்தமிழ் தாள் II	3	100
3.	III	20UTAG31C	கணினி தமிழ் I	3	100
4.	IV	20UTAG41C	கணினி தமிழ் II	3	100
			Total	12	400

## PART I - HINDI

S. No.	Sem.	Code	Title of the Course	Credits	Marks
1.	I	20UHDG11/ 22UHDG11	Hindi - Paper I Prose – I & II, Ancient Stories - I, General Essays, Functional Hindi – I & Grammar / General Hindi - I	3	100
2.	II	20UHDG21/ 22UHDG21	Hindi - Paper II Drama, One Act Play, Letter, Correspondence, Functional Hindi – II & Grammar / General Hindi - II	3	100
3.	III	20UHDG31/ 22UHDG31	Hindi - Paper III Ancient Poetry, Drama, Indian History, Hindi Grammar & Functional Hindi III/ Advanced Hindi - I	3	100
4.	IV	20UHDG41/ 22UHDG41	Hindi - Paper IV Modern Poetry, Hindi Literary Essays, Letter Correspondence, Conversation & Functional Hindi IV/ Advanced Hindi - II	3	100
			TOTAL	12	400

## PART II - ENGLISH

S. No.	Sem.	Code	Title of the Course	Credits	Marks
1.	I		English – Paper I	3	100
		20UENG11A/	English for Advanced Learners – I		
		20UENG11B/	English for Career Guidance – I		
		20UENG11C	English for Communicative Competence-I		
2.	II		English – Paper II	3	100
		20UENG21A/	English for Advanced Learners – II		
		20UENG21B/	English for Career Guidance – II		
		20UENG21C	English for Communicative Competence – II		
3.	III		English – Paper III	3	100
		20UENG31A/	English for Advanced Learners – III		
		20UENG31B/	English for Career Guidance – III		
		20UENG31C/	English for Communicative Competence –		
			III/		
		22UENG31	Communicative English- I		

4.	IV		English – Paper IV	3	100
		20UENG41A/	English for Advanced Learners – IV		
		20UENG41B/	English for Career Guidance – IV		
		20UENG41C/	English for Communicative Competence –		
			IV/		
		22UENG41	Communicative English- II		
			TOTAL	12	400

## PART III – CORE COURSES, DISCIPLINE SPECIFIC ELECTIVE COURSES

S.No.	Sem.	Code	Title of Paper	Credits	Marks
1	I	20UCSC11	Object Oriented Programming with C++	4	100
2	I	20UCSC11P	Object Oriented Programming using	3	100
	1	200030111	C++ Lab	<u> </u>	100
3	II	20UCSC21/	Data Structures	4	100
	11	20UCSC21N	Data Structures	7	100
4	II	20UCSC21P	Data Structures using C++ Lab	3	100
5	III	20UCSC31	Programming with Java	4	100
6	III	20UCSC32	Computer Organization	3	100
7	III	20UCSC31P	Programming using Java Lab	2	100
8	IV	20UCSC41	Web Programming	4	100
9	IV	20UCSC41P/	Web Programming Lab	2	100
	1 V	20UCSC41PN	Web 1 Togramming Lab	2	100
10	V	20UCSC51/	Database Management System	5	100
10	v	20UCSC51N	Concepts	3	100
11	V	20UCSC52	Computer Algorithms	5	100
12	V	20UCSC53/	Computer Networks	5	100
		20UCSC53N			
13	V	20UCSC51P	Database Management Systems Lab	2	100
		20UCSE51/	Introduction to MATLAB and Digital		
14	V	20UCSE51N	Image Processing	4	100
14	V	20UCSE52	ASP.NET Programming (or)	4	100
		20UCSE53	Multimedia		
		20UCSE51P	Mathematical Applications Lab(or)		
15	V	20UCSE52P	ASP.NET Programming Lab (or)	2	100
		20UCSE53P	Multimedia Lab		
16	V	20UCSC5PR	Project	1	100
17	VI	20UCSC61	Mobile Applications Development	5	100
18	VI	20UCSC62	Operating System Concepts	5	100
19	VI	20UCSC63	Introduction to Data Mining	5	100
20	VI	20UCSC61P	Mobile Applications Development Lab	2	100
		20UCSE61	Computer Graphics		
21	VI	20UCSE62	Introduction to Internet of Things (or)	4	100
4.1		20UCSE63	Introduction to Big Data		

		20UCSE61P	Computer Graphics Lab (or)		
22	VI	20UCSE62P	Animation using Animate and Maya Lab (or)	2	100
			` '		
		20UCSE63P Data Science Lab			
23	VI	20UCSQ61	Core Courses Quiz - Online	1	100
			Total	77	2300

## PART III – ALLIED COURSES

S.No.	Sem.	Code	Title of Paper	Credits	Marks
1.	I	20UCSA11	Numerical Methods	4	100
2.	II	20UCSA21	Probability and Statistics	4	100
3.	III	20UCSA31	Resource Management Techniques	4	100
4.	IV	20UCSA41	Quantitative Aptitude	4	100
			Total	16	400

## PART IV – SKILL ENHANCEMENT COURSES

S.No.	Sem.	Code	Title of Paper	Credits	Marks
1.	I	20UCSS11P	DTP Lab	2	100
2.	II	20UCSS21/	Digital Principles	2	100
		20UCSS21N			
3.	II	20UCSS21P	Web Design Lab	2	100
4.	IV	20UCSS41/	Software Engineering	2	100
		20UCSS41N			
5.	IV	20UCSS41P/	Python Programming Lab	2	100
		22UCSS61P			
6.	VI	20UCSS61P/	PHP and MySQL Lab	2	100
		22UCSS41P			
			Total	12	600

## PART IV - NON MAJOR ELECTIVE COURSES

S.No.	Sem.	Code	Title of Paper	Credits	Marks
1	III	20UCSN31	Introduction to Computers and Office Automation	2	100
2	IV	20UCSN41	Introduction to Internet and HTML 5	2	100
			Total	4	200

## PART IV- ABILITY ENHANCEMENT COMPULSORY COURSES AND GENERIC ELECTIVE COURSES

S.No.	Sem.	Code	Title of the Course	Credits	Marks
1	I	20UGVE11	Value Education	2	100
1.	V	20UGES51	Environmental Studies	1	100
2	III	20UGEH31	Human Rights /	1	100
2.	111	20UGEW32	Women Studies		
		20UGEC41/	Constitution of India /	1	100
3.	IV	20UGEM42/	Modern Economics /		
3.		20UGEA43/	Adolescent Psychology /		
		20UGED44	Disaster Management		

			Examinations - Online  Total	6	500
4.	V	20UGCE51	*		
4	3.7	201100051	Practice for Competitive	1	100

## PART V - EXTENSION ACTIVITIES

S.No.	Sem.	Code	<b>Extension Activity</b>	Credit
1		20UVNS1,	National Service Scheme	
		20UVNS2		
2		20UVPE1	Physical Education	
3	I, II, III &	20UVYR1	Youth Red Cross Society	
	IV	20UVYR2		
4		20UVRR1	Red Ribbon Club	
5		20UVSF1	Science Forum	1
6		20UVEC1	Eco Club	1
7		20UVLI1	Library and Information Science	
8		20UVCC1	Consumer Club	
9		20UVHF1	Health and Fitness Club	
10		20UVNC1,	National Cadet Corps	
		20UVNC2		
11		20UVRO1	Rotaract Club	

## **EXTRA CREDIT COURSES (Optional)**

S.No.	Sem.	Code	Title of the Course	Credits	Marks
1	V	20UCSO51	C and C++ Aptitude	2	100
2	V	20UCSO52	Introduction to Microcontrollers	2	100

## V.V.VANNIAPERUMAL COLLEGE FOR WOMEN



(Belonging to Virudhunagar Hindu Nadars) An Autonomous Institution Affiliated to Madurai Kamaraj University, Madurai Re-accredited with 'A' Grade (3<sup>rd</sup> Cycle) by NAAC

## VIRUDHUNAGAR - 626 001 B.Sc. COMPUTER SCIENCE-2019 SEMESTER I

S.No.	Components	Course Code	Title of the Course	Hours per	Credits	Exam. Hours	N	Iarks	
		Code		week			Int.	Ext.	Total
1	Part I	20UTAG11/ 20UHDG11	Tamil / Hindi Course I	6	3	3	25	75	100
2	Part II	20UENG11A/ 20UENG11B/ 20UENG11C	English Course I	6	3	3	25	75	100
3		20UCSC11	Core Course 1 Object Oriented Programming with C++	5	4	3	25	75	100
4	Part III	20UCSC11P	Core Course Practical I Object Oriented Programming using C++ Lab	5	3	3	40	60	100
5		20UCSA11	Allied Course 1 Numerical Methods	4	4	3	25	75	100
6	- Part IV	20UCSS11P	Skill Enhancement Course 1 (SEC 1) Practical I DTP Lab	1 T*+ 1P'	2	2	40	60	100
7	Taitiv	20UGVE11	Ability Enhancement Compulsory Course 1 (AECC1) Value Education	2	2	-	100	-	100
		*	Total	30	21				700

T\* - Tutorial P' - Practical

## **SEMESTER II**

S.No.	Components	Course Code	Title of the Course	Hours per	Credits	Exam. Hours	1	Marks	
		Code		week			Int.	Ext.	Total
1	Part I	20UTAG21/ 20UHDG21	Tamil / Hindi Course II	6	3	3	25	75	100
2	Part II	20UENG21A/ 20UENG21B/ 20UENG21C	English Course II	6	3	3	25	75	100
3		20UCSC21	Core Course 2 Data Structures	5	4	3	25	75	100
4	Part III	20UCSC21P	Core Course Practical II Data Structures using C++ Lab	5	3	3	40	60	100
5		20UCSA21	Allied Course 2 Probability and Statistics	4	4	3	25	75	100
6	Part IV	20UCSS21	Skill Enhancement Course 2 (SEC 2) Digital Principles	2	2	2	40	60	100
7	1 all IV	20UCSS21P	Skill Enhancement Course 3 (SEC 3) Practical II Web Design Lab	1 T*+1P'	2	2	40	60	100
			Total	30	21				700

T\* - Tutorial P' - Practical

## **SEMESTER III**

			521	ILBILIK					-
S.No.	Components	Course Code	Title of the Course	Hours per	Credits	Exam. Hours	N	Marks	
				week			Int.	Ext.	Total
1	Part I	20UTAG31C/ 20UHDG31	Tamil / Hindi Course III	5	3	3	25	75	100
2	Part II	20UENG31A/ 20UENG31B/	English Course III	6	3	3	25	75	100
		20UENG31C							
3		20UCSC31	Core Course 3 Programming with Java	4	4	3	25	75	100
4		20UCSC32	Core Course 4 Computer Organization	4	3	3	25	75	100
5	Part III	20UCSC31P	Core Course Practical III Programming using Java Lab	4	2	3	40	60	100
6		20UCSA31	Allied Course 3 Resource Management Techniques	4	4	3	25	75	100
7		20UCSN31	NMEC 1 Introduction to Computers and Office Automation	2	2	2	40	60	100
8	Part IV	20UGEH31	GEC1 1.Human Rights/	1	1	_	100	_	100
6		20UGEW32	2. Women Studies	1	1	_	100	-	100
			Total	30	22				800

## **SEMESTER IV**

S.No.	Components	Course Code	Title of the Course	Hours per	Credits	Exam. Hours	N	Marks	
				week			Int.	Ext.	Total
1	Part I	20UTAG41C/ 20UHDG41	Tamil / Hindi Course IV	5	3	3	25	75	100
2	Part II	20UENG41A/ 20UENG41B/ 20UENG41C	English Course IV	6	3	3	25	75	100
3		20UCSC41	Core Course 5 Web Programming	4	4	3	25	75	100
4	Part III	20UCSC41P	Core Course Practical IV Web Programming Lab	4	2	3	40	60	100
5		20UCSA41	Allied Course 4 Quantitative Aptitude	4	4	3	25	75	100
6		20UCSS41	Skill Enhancement Course 4 (SEC 4) Software Engineering	2	2	2	40	60	100
7		20UCSS41P	Skill Enhancement Course 5 (SEC 5) Practical III Python Programming Lab	1T*+1P'	2	2	40	60	100
8	Part IV	20UCSN41	NMEC 2 Introduction to Internet and HTML 5	2	2	2	40	60	100
9		20UGEC41/ 20UGEM42/ 20UGEA43/ 20UGED44	GEC 2 1. Constitution of India/ 2. Modern Economics/ 3. Adolescent Psychology/ 4. Disaster Management	1	1	-	100	-	100
10	Part V		Extension Activities	-	1		100		100
			Total	30	24				1000

T\* - Tutorial P' - Practical

## **SEMESTER V**

S.No.	Components	Course Code Tit	T:41 f.41 C	Hours	C 1:4-	Exam.	Marks		
			Title of the Course	per week	Credits	Hours	Int.	Ext.	Total
1	Part III	20UCSC51	Core Course 6 Database Management System Concepts	5	5	3	25	75	100
2		20UCSC52	Core Course 7 Computer Algorithms	5	5	3	25	75	100
3		20UCSC53	Core Course 8 Computer Networks	5	5	3	25	75	100
4		20UCSC51P	Core Course Practical V Database Management Systems Lab	5	2	3	40	60	100
5		20UCSE51 20UCSE52 20UCSE53	Discipline Specific Elective Course 1 (DSEC 1) Introduction to MATLAB and Digital Image Processing ASP.NET Programming (or) Multimedia	4	4	3	25	75	100
6		20UCSE51P 20UCSE52P 20UCSE53P	Discipline Specific Elective Course 2 (DSEC 2) Practical I Mathematical Applications Lab (or) ASP.NET Programming Lab (or) Multimedia Lab	4	2	3	40	60	100
7		20UCSC5PR	Core Course 9 Project	0	1	-	100		100
8	Part IV	20UGCE51	Self-Study Course Practice for Competitive Examinations - Online	-	1	-	100		100
9		20UGES51	Environmental Studies	2	1	-	1	00	100
			Total	30	26				900

## **SEMESTER VI**

S No	Components	Course Code	Title of the Course	Hours	C 1'4	Exam.	Marks		
S.No.				per week	Credits	Hours	Int.	Ext.	Total
1	_	20UCSC61	Core Course 10 Mobile Applications Development	5	5	3	25	75	100
2		20UCSC62	Core Course 11 Operating System Concepts	5	5	3	25	75	100
3	Part III	20UCSC63	Core Course 12 Introduction to Data Mining	5	5	3	25	75	100
4		20UCSC61P	Core Course Practical VI Mobile Applications Development Lab	4	2	3	40	60	100
5		20UCSE61 20UCSE62	Discipline Specific Elective Course 3 (DSEC 3) Computer Graphics (or) Introduction to Internet of Things (or)	5	4	3	25	75	100
		20UCSE63	Introduction to Big Data						
6		20UCSE61P 20UCSE62P 20UCSE63P	Discipline Specific Elective Course 4 (DSEC 4) Practical II Computer Graphics Lab (or) Animation using Animate and Maya Lab (or) Data Science Lab	4	2	3	40	60	100
7		20UCSQ61	Self Study Course Core Courses Quiz - Online	-	1	-	100	-	100
8	Part IV	20UCSS61P	Skill Enhancement Course 6 (SEC 6) Practical IV PHP and MySQL Lab	1 T*+1P'	2	2	40	60	100
			Total	30	26				800

## V.V.VANNIAPERUMAL COLLEGE FOR WOMEN



(Belonging to Virudhunagar Hindu Nadars)
An Autonomous Institution Affiliated to Madurai Kamaraj University, Madurai
Re-accredited with 'A' Grade (3<sup>rd</sup> Cycle) by NAAC

## VIRUDHUNAGAR - 626 001

## REVISED PROGRAMME CONTENT SEMESTER I

	Components	Course Code	Title of the Course	II		Exam Hours	Marks		
S. No.				Hours per week	Credits		Int.	Ext.	Total
1	Part I	20UTAG11/ 20UHDG11	Tamil / Hindi Course I	6	3	3	25	75	100
2	Part II	20UENG11	English Course I	6	3	3	25	75	100
3	Part III	20UCSC11	Core Course 1 Object Oriented Programming with C++	5	4	3	25	75	100
4		20UCSC11P	Core Course Practical I Object Oriented Programming using C++ Lab	5	3	3	40	60	100
5		20UCSA11	Allied Course 1 Numerical Methods	4	4	3	25	75	100
6	- Part IV	20UCSS11P	Skill Enhancement Course 1 (SEC 1) Practical I DTP Lab	1 T*+ 1P'	2	2	40	60	100
7		20UGVE11	Ability Enhancement Compulsory Course 1 (AECC1) Value Education	2	2	-	100	-	100
			Total	30	21				700

T\* - Tutorial P' - Practical

# **SEMESTER II**

		Course		Hours		Exam	Marks			
S.No.	Components	Code	Title of the Course	per week	Credits	Hours	Int.	Ext.	Total	
1	Part I	20UTAG21/ 20UHDG21	Tamil / Hindi Course II	6	3	3	25	75	100	
2	Part II	20UENG21	English Course II	6	3	3	25	75	100	
3		20UCSC21N	Core Course 2 Data Structures	5	4	3	25	75	100	
4	Part III	20UCSC21P	Core Course Practical II Data Structures using C++ Lab	5	3	3	40	60	100	
5		20UCSA21	Allied Course 2 Probability and Statistics	4	4	3	25	75	100	
6	Part IV	20UCSS21N	Skill Enhancement Course 2 (SEC 2) Digital Principles	2	2	2	40	60	100	
7	TAILIV	20UCSS21P	Skill Enhancement Course 3 (SEC 3) Practical II Web Design Lab	1 T*+1P'	2	2	40	60	100	
			Total	30	21				700	

T\* - Tutorial P' - Practical

# **SEMESTER III**

		Course		Hours		Exam		Marks	
S.No.	Components	Code	Title of the Course	per week	Credits	Hours	Int.	Ext.	Total
1	Part I	20UTAG31C/ 20UHDG31	Tamil / Hindi Course III	5	3	3	25	75	100
2	Part II	20UENG31	English Course III	6	3	3	25	75	100
3		20UCSC31	Core Course 3 Programming with Java	4	4	3	25	75	100
4		20UCSC32	Core Course 4 Computer Organization	4	3	3	25	75	100
5	Part III	20UCSC31P	Core Course Practical III Programming using Java Lab	4	2	3	40	60	100
6		20UCSA31	Allied Course 3 Resource Management Techniques	4	4	3	25	75	100
7		20UCSN31	NMEC 1 Introduction to Computers and Office Automation	2	2	2	40	60	100
8	Part IV	20UGEH31 20UGEW32	GEC1 1.Human Rights/ 2. Women Studies	1	1	-	100	-	100
			Total	30	22				800

# **SEMESTER IV**

S.No.	Components	Course Code	Title of the Course	Hours per	Credits	Exam		Marks	
				week		Hours	Int.	Ext.	Total
1	Part I	20UTAG41C/ 20UHDG41	Tamil / Hindi Course IV	5	3	3	25	75	100
2	Part II	20UENG41	English Course IV	6	3	3	25	75	100
3		20UCSC41	Core Course 5 Web Programming	4	4	3	25	75	100
4	Part III 20UCSC41PN		Core Course Practical IV Web Programming Lab	4	2	3	40	60	100
5	20UCSA41		Allied Course 4 Quantitative Aptitude	4	4	3	25	75	100
6		20UCSS41N	Skill Enhancement Course 4 (SEC 4) Software Engineering	2	2	2	40	60	100
7		22UCSS41P	Skill Enhancement Course 5 (SEC 5) <b>Practical III</b> PHP and MySQL Lab	1T*+1P'	2	2	40	60	100
8	Part IV	20UCSN41	NMEC2 Introduction to Internet and HTML 5	2	2	2	40	60	100
9	20UGEC41/ 20UGEM42/ 20UGEA43/ 20UGED44		GEC2 1. Constitution of India/ 2. Modern Economics/ 3. Adolescent Psychology/ 4. Disaster Management	1	1	-	100	-	100
10	Part V		Extension Activities	-	1	-	10	0	100
			Total	30	24				1000

T\* - Tutorial P' - Practical

# **SEMESTER V**

S.No.	Commonanta	Course	Title of the Course	Hours	Credits	Exam		Marks	
S.1NU.	Components	Code	Title of the Course	per week	Credits	Hours	Int.	Ext.	Total
1		20UCSC51N Core Course 6 Database Management System Concepts			5	3	25	75	100
2		20UCSC52	Core Course 7 Computer Algorithms	5	5	3	25	75	100
3		20UCSC53N Core Course 8 Computer Networks 5 5 3		3	25	75	100		
4		20UCSC51P	Core Course Practical V Database Management Systems Lab	5	2	3	40	60	100
5	Part III	20UCSE51N 20UCSE52 20UCSE53	Discipline Specific Elective Course 1 (DSEC 1) Introduction to MATLAB and Digital Image Processing ASP.NET Programming (or) Multimedia	4	4	3	25	75	100
6		20UCSE51P 20UCSE52P 20UCSE53P	Discipline Specific Elective Course 2 (DSEC 2) Practical I Mathematical Applications Lab (or) ASP.NET Programming Lab (or) Multimedia Lab	4	2	3	40	60	100
		20UCSC5PR	Core Course 9 Project	0	1	-	1	00	100
7	Part IV	20UGCE51	Self-Study Course Practice for Competitive Examinations		-	100		100	
8		20UGES51	Environmental Studies	2	1	-	1	00	100
			Total	30	26				900

# **SEMESTER VI**

C NI	G	Course	That are all and are all are a	Hours	G 1'4	Exam		Marks	
S.No.	Components	Code	Title of the Course	per week	Credits	Hours	Int.	Ext.	Total
1		20UCSC61	Core Course 10 Mobile Applications Development	5	5	3	25	75	100
2		20UCSC62	Core Course 11 Operating System Concepts	5	5	3	25	75	100
3		20UCSC63	Core Course 12 Introduction to Data Mining	5	5	3	25	75	100
4		20UCSC61P	Core Course Practical VI Mobile Applications Development Lab	4	2		40	60	100
5		20UCSQ61	Core Courses Quiz	-	1	-	100	-	100
6	Part III	20UCSE61 20UCSE62 20UCSE63	Discipline Specific Elective Course 3 (DSEC 3) Computer Graphics (or) Introduction to Internet of Things (or) Introduction to Big Data	5	4	3	25	75	100
7		20UCSE61P 20UCSE62P 20UCSE63P	Discipline Specific Elective Course 4 (DSEC 4) Practical II Computer Graphics Lab (or) Animation using Animate and Maya Lab (or) Data Science Lab	4	2	3	40	60	100
8	Part IV	22UCSS61P	Skill Enhancement Course 6 (SEC 6) Practical IV Python Programming Lab	1 T*+1P'	2	3	40	60	100
			Total	30	26				800



(Belonging to Virudhunagar Hindu Nadars)

An Autonomous Institution Affiliated to Madurai Kamaraj University, Madurai

Re-accredited with 'A' Grade (3<sup>rd</sup> Cycle) by NAAC

### VIRUDHUNAGAR - 626 001

# B.Sc. COMPUTER SCIENCE (2020 - 2021 onwards)

Semester I		Hours/Week: 5		
Core Course 1	OBJECT ORIENTED PROGRAMMING WITH C++	Credits: 4		
Course Code 20UCSC11	WIIIICH	Internal 25	External 75	

### **COURSE OUTCOMES**

On completion of the course, the students will be able to

CO1: recognize the features of object oriented paradigm. [K1]

CO2: describe constructor, friend function, inline function and virtual function. [K2]

CO3: discuss overloading, inheritance and polymorphism. [K2]

CO4: summarize the concepts of manipulators, pointers, data hiding and data reusability. [K3]

CO5: demonstrate the object oriented programming concepts through C++ programs. [K4]

### **UNIT I**

**Principles of Object Oriented Programming:** Basic Concepts of Object Oriented Programming – Benefits of OOP.

**Beginning with C++:** What is C++? – A Simple C++ Program – Comments – Output Operator – Namespace – Return Type of main() –More C++ Statements - Structure of C++ Program.

**Tokens, Data Types:** Tokens - Keywords - Identifiers and Constants - Basic Data types - User Defined Data Types - Storage Classes - Derived Data Types.

**Expressions and Control Structures:** Symbolic Constants – Type Compatibility - Declaration of Variables- Dynamic Initialization of Variables- Reference Variables - Operators in C++ - Scope Resolution Operator - Type Cast Operator - Expressions and their types-Control structures. (15 Hours)

### UNIT II

**Functions in C++**: Introduction- The Main function-Function Prototyping – Call by Reference- Return by Reference -Inline Functions - Default Arguments - Function Overloading –Math Library Functions.

Classes and Objects: Specifying a Class - Defining Member Functions - C++ Program with Class - Nesting of Member Functions -Private Member Functions- Arrays within a Class- Memory Allocation for Objects-Arrays of Objects - Friendly functions.

(15 Hours)

### **UNIT III**

Constructors and Destructors: Introduction - Constructors - Parameterized Constructors - Constructor with Default Arguments - Copy Constructor - Dynamic Constructors - Destructors.

**Operator Overloading :**Introduction - Defining Operator Overloading - Overloading Unary Operators - Overloading Binary Operators - Overloading Binary Operators using Friends-Rules for Overloading Operators.

(15 Hours)

# **UNIT IV**

**Inheritance: Extending Classes:** Introduction - Defining Derived Classes- Single Inheritance - Making a Private Member Inheritable-Multilevel Inheritance - Multiple Inheritance - Hierarchical Inheritance - Hybrid Inheritance

**Pointers, Virtual Functions and Polymorphism:** Pointers - Pointers to Objects - this Pointer - Virtual Functions. (15 Hours)

# **UNIT V**

**Managing Console I/O Operations:** Introduction - C++ Streams - C++ Stream Classes - Unformatted I/O Operations - Formatted Console I/O Operations - Managing Output with Manipulators.

Manipulating Strings: Creating (string) Objects - Manipulating String Objects - Relational Operations - String Characteristics - Accessing Characters in Strings - Comparing and Swapping. (15 Hours)

# **SELF-STUDY: (Not included for Examination)**

Implicit Conversions	Chapter 3	Page No: 56 - 57
Objects as Function Arguments	Chapter 5	Page No. 111 - 113
Returning Objects	Chapter 5	Page No. 118 - 120

# **TEXT BOOK**

E.Balagurusamy (2018). Object Oriented Programming with C++,  $7^{th}$  Edition, McGraw Hill Education Private Ltd., India.

UNIT	<b>CHAPTERS</b>	SECTIONS
I	1	1.5, 1.6
	2	2.1, 2.3, 2.4, 2.6
	3	3.2 - 3.15, 3.19 - 3.20, 3.25
II	4	4.1 - 4.7, 4.10, 4.12
	5	5.3 - 5.5, 5.7 - 5.10, 5.13, 5.15
III	6	6.1 - 6.3, 6.5, 6.7 - 6.8, 6.11
	7	7.1 - 7.5, 7.8
IV	8	8.1 - 8.8
	9	9.2 - 9.4, 9.7
$\mathbf{V}$	10	10.2 - 10.6
	15	15.2 - 15.7

# **REFERENCE BOOKS**

- 1. K.R.Venugopal, RajkumarBuyya (2017), *Mastering C++*, 2<sup>nd</sup> Edition, McGraw Hill Education Private Limited, India.
- 2. Herbert Schildt (2003), *C++: The Complete Reference*, 4<sup>th</sup> Edition, Tata McGraw-Hill, India.
- 3. D.S.Malik (2017), C++ Programming: From Problem Analysis to Program Design, 8<sup>th</sup> Edition, CENGAGE Learning, USA.

Course Code	PO	O1	PO2		PO3	PO4	PO5		PO6	PO7
20UCSC11	PSO									
	1.a	1.b	2.a	2.b	3	4	5.a	5.b	6	7
CO1	M	L	L	-	L	L	-	L	-	-
CO2	Н	M	M	M	M	L	-	L	-	-
CO3	Н	M	Н	M	M	M	M	M	-	L
CO4	Н	M	Н	M	M	M	M	M	-	L
CO5	Н	M	Н	Н	Н	M	M	M	-	M

Dr. G. Karthigai Lakshmi Mrs. P. Aruna Devi Heads of the Departments Mrs. K. Annbuselvi Mrs. P. Aruna Devi Course Designers



(Belonging to Virudhunagar Hindu Nadars)
An Autonomous Institution Affiliated to Madurai Kamaraj University, Madurai
Re-accredited with 'A' Grade (3<sup>rd</sup> Cycle) by NAAC

# VIRUDHUNAGAR - 626 001

# B.Sc. COMPUTER SCIENCE (2020 - 2021 onwards)

Semester I		Hours/Weel	x: 5
Core Course Practical I	OBJECT ORIENTED PROGRAMMING USING C++ LAB	Credits: 3	
Course Code 20UCSC11P		Internal 40	External 60

### **COURSE OUTCOMES**

On completion of the course, the students will be able to

- CO1: illustrate basic concepts of object oriented programming using C++ programs. [K3]
- CO2: write C++ programs to implement the concepts of classes, objects, function overloading and operator overloading. [K3]
- CO3: execute C++ modules to exhibit object oriented programming concepts like inheritance and polymorphism. [K3]
- CO4: select appropriate formatted console input and output functions for neat output and take printout. [K3]
- CO5: detect applications of object oriented programming in real life. [K4]

# Write C++ programs for the following

- 1. To swap two numbers without using intermediate variable.
- 2. To convert temperature from Fahrenheit to Celsius degree.
- 3. To check if a number is prime, using objects.
- 4. To check if the number is amicable using inline function.
- 5. To calculate simple interest using function (Use rate of interest as default argument).
- 6. To perform area calculation using function overloading (Minimum three functions).
- 7. To swap two values between two classes objects using friend function.
- 8. To find minimum of two numbers between two class objects using friend function.
- 9. To find the sum of the digit of a given number using constructor.
- 10. To overload unary minus operator to change sign of given 3 numbers.

- 11. To overload Binary plus operator to add two complex numbers.
- 12. To create telephone directory using Single Inheritance.
- 13. To prepare a student's mark sheet using Multiple Inheritance.
- 14. To prepare pay slip of an employee using Hierarchical Inheritance.
- 15. To create a programmer class derived from employee class which itself is derived from person class using Multilevel Inheritance.
- 16. To create bank account for a customer using Multilevel Inheritance.
- 17. To prepare EB bill for a customer using Hybrid Inheritance.
- 18. To format the output using system defined manipulators.
- 19. To perform String manipulation (any three string operations) using function overloading.
- 20. To demonstrate the use of virtual functions.

Course Code	PO1		PO2		PO3	PO4	PO5		PO6	PO7
20UCSC11P	PSO 7									
	1.a	1.b	2.a	2.b	3	4	5.a	5.b	6	1307
CO1	Н	Н	M	L	M	L	L	-	L	-
CO2	Н	Н	Н	M	Н	M	L	-	L	-
CO3	Н	M	Н	M	M	M	M	M	M	L
CO4	Н	L	Н	M	M	L	M	M	M	M
CO5	Н	Н	Н	M	Н	Н	M	Н	M	M

Dr. G. Karthigai Lakshmi Mrs. P. Aruna Devi Heads of the Departments Mrs. K. Annbuselvi Mrs. P. Aruna Devi Course Designers



(Belonging to Virudhunagar Hindu Nadars)

An Autonomous Institution Affiliated to Madurai Kamaraj University, Madurai

Re-accredited with 'A' Grade (3<sup>rd</sup> Cycle) by NAAC

# VIRUDHUNAGAR - 626 001

# B.Sc. COMPUTER SCIENCE (2020 - 2021 onwards)

Semester I		Hours/Weel	c: 4
Allied Course 1	NUMERICAL METHODS	Credits: 4	
Course Code		Internal	External
<b>20UCSA11</b>		25	75

### **Course Outcomes:**

On completion of the course, the students will be able to

CO1: define the fundamental concepts in numerical methods. [K1]

CO2: explain appropriate numerical methods for solving problems in other disciplines. [K2]

CO3: solve differential equations and find the missing data using numerical methods. [K3]

CO4: apply numerical methods for obtaining the approximate solutions of algebraic, transcendental, simultaneous, and differential equations. [K3]

CO5: analyze the numerical solutions and solutions obtained by ordinary methods. [K4]

### **UNIT I**

Algebraic and Transcendental Equations: Introduction-Errors in Numerical Computation-Iteration Method – Bisection Method – Regula Falsi Method–Newton- Raphson Method (12 Hours)

### **UNIT II**

Simultaneous Equations: Introduction – Simultaneous Equations – Back Substitution –Gauss Elimination Method – Gauss – Jordan Elimination Method –Gauss – Seidel Iteration Method. (12 Hours)

### **UNIT III**

Interpolation: Introduction - Newton's Interpolation Formulae - Central Difference Interpolation Formulae - Lagrange's Interpolation Formula - Inverse Interpolation. (12 Hours)

### **UNIT IV**

**Numerical Differentiation :** Introduction —Derivatives using Newton's forward difference Formula, Derivatives using Newton's back ward difference Formula — Derivatives using central difference Formulae

Numerical Integration: Newton - Cote's Quadrature Formula – Trapezoidal Rule – Simpson's one thirdrule- Simpson's three eight rule (Omitting Weddle's rule, Romberg's method) (12 Hours)

# UNIT V

Numerical Solutions of Ordinary Differential Equations: Introduction - Taylor's

Series Method - Picard's Method - Euler's Method - Runge - Kutta Methods

(12 Hours)

# **TEXT BOOK**

Arumugam.S and Thangapandi Isaac.A. (2006). *Numerical Methods*, 2<sup>nd</sup> Edition, Chennai: SciTech Publications (India) Pvt.Ltd.

UNIT	<b>CHAPTERS</b>	<b>SECTIONS</b>
I	3	3.0 - 3.5
II	4	4.1 - 4.4, 4.8
III	7	7.0 - 7.3, 7.6
IV	8	8.0 - 8.3, 8.5
${f V}$	10	10.0 - 10.4

Course Code 20UCSA11	PO1	PO2	PO3	PO4	PO5	PO6	PO7
CO1	Н	M	Н	Н	Н	Н	-
CO2	Н	M	Н	Н	Н	L	-
CO3	Н	M	Н	Н	Н	Н	ı
CO4	Н	Н	Н	Н	Н	L	ı
CO5	Н	Н	Н	Н	Н	M	-

Dr. A. Uma Devi Head of the Department Mrs. S. Kokila Course Designer



(Belonging to Virudhunagar Hindu Nadars)

An Autonomous Institution Affiliated to Madurai Kamaraj University, Madurai

Re-accredited with 'A' Grade (3<sup>rd</sup> Cycle) by NAAC

# VIRUDHUNAGAR - 626 001

# **B.Sc. COMPUTER SCIENCE**

(2020 - 2021 onwards)

Semester I		Hours/Weel	k: 1 T + 1 P
SEC 1 Practical I	DTP LAB	Credits: 2	
Course Code		Internal	External
20UCSS11P		40	60

### **COURSE OUTCOMES**

On completion of the course, the students will be able to

CO1: list out various tools of Photoshop and CorelDraw. [K3]

CO2: write steps to apply various Photoshop tools, filters and effects. [K3]

CO3: show the skill of working with multiple layers in Photoshop and multiple pages in CorelDraw. [K3]

CO4: layout invitations, greeting cards, visiting cards, logos and pamphlets and prepare record. [K3]

CO5: identify the Photoshop and CorelDraw tools employed in a pamphlet. [K4]

### **Photoshop**

- 1. Use of basic Photoshop Tools and Techniques.
- 2. Filters in Photoshop.
- 3. Create Rainbow, Rain Effects.
- 4. Animate the flame of a Candle.
- 5. Product Advertisement.

### CorelDraw

- 1. Design a CD label.
- 2. Design a Visiting Card.
- 3. Design a Logo of a Company.
- 4. Design a Greeting Card.

Course Code 20UCSS11P	PO	<b>D</b> 1	PO2		PO3	PO4	P	O5	PO6	PO7
200033111	PSO	PSO	PSO	PSO	PSO	PSO	PSO	PSO	PSO	PSO
	1.a	1.b	2.a	2.b	3	4	5.a	5.b	6	7
CO1	M	M	M	M	-	-	M	-	L	-
CO2	Н	M	M	M	-	-	M	-	-	-
CO3	Н	Н	Н	M	-	-	M	-	L	-
CO4	Н	M	Н	M	-	M	M	M	L	L
CO5	Н	Н	Н	M	-	M	M	M	-	M

Dr. G. Karthigai Lakshmi Mrs. P. Aruna Devi Heads of the Departments Dr. G. Karthigai Lakshmi Mrs. S. Veni Course Designers



(Belonging to Virudhunagar Hindu Nadars)
An Autonomous Institution Affiliated to Madurai Kamaraj University, Madurai
Re-accredited with 'A' Grade (3<sup>rd</sup> Cycle) by NAAC

# VIRUDHUNAGAR - 626 001

### **B.Sc. COMPUTER SCIENCE**

(2020 - 2021 onwards)

Semester II		Hours/Week	: 5
Core Course 2	DATA STRUCTURES	Credits: 4	
Course Code 20UCSC21		Internal 25	External 75

### **COURSE OUTCOMES**

On completion of the course, the students will be able to

CO1: define the data structures used to represent data in memory. [K1]

CO2: explain the linear and non-linear data structures as ADT. [K2]

CO3: apply operations specified in ADT of linear and non-linear data structures

through algorithms. [K3]

CO4: use suitable data structures for solving problems. [K3]

CO5: analyse the data structures and their performance. [K4]

### UNIT I

# Pointers and Array-based Lists: The Pointer Data Type and Pointer variables:

Declaring Pointer Variables - Address of Operator (&) - Dereferencing Operator (\*) - Pointers and Classes - Initializing Pointer Variables - Dynamic Variables - Operator new - Operator delete - Operations on Pointer Variables - Dynamic Arrays - Array Name : A Constant Pointer - Functions and Pointers - Pointers and Function Return Values - Dynamic Two-Dimensional Arrays - Shallow Vs. Deep Copy and Pointers.

**Array-Based Lists:** Search - Insert - Remove - Time Complexity of List Operations.

(15 Hours)

### **UNIT II**

**Linked Lists:** Some Properties - Item Insertion and Deletion - Building a Linked List - Linked List as an ADT - Structure of Linked List Nodes - Member Variables of the class linked List Type - Linked List Iterators - Default Constructor - Destroy the List - Initialize the List - Print the List - Length of a List - Retrieve the Data of the First Node - Retrieve the Data of the Last Node - Begin and End - Copy the List - Destructor.

Unordered Linked Lists: Search the List - Insert the First Node - Insert the Last Node. Ordered Linked Lists: Search the List - Insert a Node - Insert First and Insert Last - Delete a Node.

# **Definition of Doubly and Circular linked list**

(15 Hours)

# **UNIT III**

**Stacks: Implementation of Stacks as Arrays:** Initialize Stack - Empty Stack - Full Stack - Push - Return the Top Element - Pop - Copy Stack - Constructor and Destructor.

Linked Implementation of Stacks: Default Constructor - Empty Stack and Full Stack - Initialize Stack - Push - Return the Top Element - Pop - Copy Stack - Constructors and Destructors. (15 Hours)

#### **UNIT IV**

**Recursion:** Recursive Definitions: Direct and Indirect Recursion - Infinite Recursion- Problem Solving Using Recursion - Largest Element in an Array - Print a Linked List in Reverse Order - Fibonacci Number.

**Queues**: **Queue Operations**: Implementation of Queues as Arrays - Empty Queue and Full - Queue - Initialize Queue - Front - Back - Add Queue - Delete Queue - Constructors and Destructors.

**Linked Implementation of Queues:** Empty and Full Queue - Initialize Queue - addQueue, front, back, and deleteQueue Operations. (15 Hours)

### **UNIT V**

**Binary Trees:** Binary Trees - Copy Tree - Binary Tree Traversal - Inorder Traversal - Preorder Traversal - Postorder Traversal - Implementing Binary Trees - Binary Search Trees - Search - Insert - Delete.

**Graphs:** Introduction - Graph Definitions and Notations - Graph Representation - Adjacency Matrices - Adjacency Lists - Operations on Graphs - Graphs as ADTs - Graph Traversals - Depth-First Traversal - Breadth-First Traversal. (15 Hours)

# **SELF-STUDY: (Not included for Examination)**

Application of Stacks: Postfix Expressions Calculator - Removing Recursion: Non recursive Algorithm to Print a Linked List Backward - STL Class stack – Pages: 428 - 441

# **TEXT BOOK**

D.S. Malik (2009), *Data Structures Using C*++,  $2^{nd}$  Edition, Cengage Learning, India.

UNIT	CHAPTERS	PAGES
I	3	131 - 155, 170 - 194
II	5	265 - 310, 326
III	7	395 - 410, 415 - 427
IV	6	355 - 369
1 V	8	451 - 472
$\mathbf{v}$	11	599 - 626
V	12	685 - 699

# **REFERENCE BOOKS**

- 1. ISRD Group (2011), *Data Structures through C++*, 1<sup>st</sup> Edition, McGraw-Hill Company.
- 2. John R.Hubbard (April 2000), *Data Structures with C++*,  $2^{nd}$  Edition, Schaum's Outline.
- 3. Ellis Horowitz, Sartaj Sahni, Dinesh Mehta, (June 2006), *Fundamentals of Data Structures in C++*,  $2^{nd}$  Edition, Silicon Press.

Course Code	PC	PO1		PO2		PO4	PC	D5	PO6	PO7
20UCSC21	PSO 1.a	PSO 1.b	PSO 2.a	PSO 2.b	PSO 3	PSO 4	PSO 5.a	PSO 5.b	PSO 6	PSO 7
CO1	M	L	L	-	L	-	ı	-	-	-
CO2	Н	M	M	L	M	M	M	M	-	-
CO3	Н	M	M	M	M	M	M	M	-	-
CO4	Н	M	M	M	M	Н	M	M	-	-
CO5	Н	M	M	M	M	Н	M	M	-	-

Dr. G. Karthigai Lakshmi Mrs. P. Aruna Devi Heads of the Departments Mrs. K. AnnbuSelvi Course Designer



(Belonging to Virudhunagar Hindu Nadars)

An Autonomous Institution Affiliated to Madurai Kamaraj University, Madurai

Re-accredited with 'A' Grade (3<sup>rd</sup> Cycle) by NAAC

# VIRUDHUNAGAR - 626 001

### **B.Sc. COMPUTER SCIENCE**

(2022 - 2023 onwards)

Semester II		Hours/Week	:: 5
Core Course 2	DATA STRUCTURES	Credits: 4	
Course Code 20UCSC21N		Internal 25	External 75

### **COURSE OUTCOMES**

On completion of the course, the students will be able to

CO1: define the data structures used to represent data in memory. [K1]

CO2: explain the linear and non-linear data structures as ADT. [K2]

CO3: apply operations specified in ADT of linear and non-linear data structures through algorithms. [K3]

CO4: use suitable data structures for solving problems. [K3]

CO5: analyse the time complexity of algorithms manipulating data structures and their performance. [K4]

### **UNIT I**

# POINTERS AND ARRAY-BASED LISTS: The Pointer Data Type and Pointer

variables : Declaring Pointer Variables - Address of Operator (&) - Dereferencing
 Operator(\*) - Pointers and Classes - Initializing Pointer Variables - Dynamic Variables Operator new - Operator delete - Operations on Pointer Variables - Dynamic Arrays - Array
 Name: A Constant Pointer - Shallow Vs. Deep Copy and Pointers.

**Array-Based Lists:** Search - Insert - Remove - Analysis of Algorithms: Time Complexity Analysis - Analysis of Insertion Sort. (15 Hours)

### **UNIT II**

**Linked Lists:** Some Properties - Item Insertion and Deletion - Building a Linked List - Linked List as an ADT - Structure of Linked List Nodes - Destroy the List - Initialize the List - Print the List - Length of a List - Retrieve the Data of the First Node - Retrieve the Data of the Last Node .

Unordered Linked Lists: Search the List - Insert the First Node - Insert the Last Node. Ordered Linked Lists: Search the List - Insert a Node - Insert First and Insert Last - Delete a Node. Definition of Doubly and Circular linked list (15 Hours)
UNIT III

**STACKS: Implementation of Stacks as Arrays**: Initialize Stack - Empty Stack - Full Stack - Push - Return the Top Element - Pop - Copy Stack.

**Linked Implementation of Stacks:** Default Constructor- Empty Stack and Full Stack
- Initialize Stack - Push - Return the Top Element - Pop - Copy Stack- Application of Stacks:
Postfix Expressions Calculator (15 Hours)

### **UNIT IV**

**Recursion:** Recursive Definitions: Direct and Indirect Recursion - Infinite Recursion- Problem Solving Using Recursion - Largest Element in an Array - Fibonacci Number.

Queues: Queue Operations: Implementation of Queues as Arrays - Empty
Queue and Full Queue - Initialize Queue - Front - Back - Add Queue - Delete Queue. Linked
Implementation of Queues: Empty and Full Queue - Initialize Queue - addQueue, front,
back and deleteQueue Operations. (15 Hours)

### **UNIT V**

**Binary Trees :** Binary Trees - Binary Tree Traversal - Inorder Traversal - Preorder Traversal - Postorder Traversal - Implementing Binary Trees - Binary Search Trees - Search - Insert.

**Graphs :** Introduction - Graph Definitions and Notations - Graph Representation - Adjacency Matrices - Adjacency Lists - Operations on Graphs - Graphs as ADTs - Graph Traversals - Depth-First Traversal - Breadth-First Traversal. (15 Hours)

### **SELF-STUDY: (Not included for Examination)**

**Application of Stacks (Pages: 438 – 441):** Removing Recursion: Nonrecursive Algorithm to Print a Linked List Backward.

### TEXT BOOK

Malik, D.S. (2012). *Data Structures Using C*++,  $2^{nd}$  Edition, Cengage Learning, India.

UNIT	CHAPTERS	PAGES
I	3	131 – 149, 153 - 155,170 - 183
II	5	265 –279 , 286 – 288, 292 - 311
III	7	395 – 407, 415 – 423,428-437
IV	6	355 – 363,366 - 369
	8	451 – 462,463 - 469
$\mathbf{V}$	11	599 – 604,605 - 621
	12	685 – 699

**Materials will be provided for:** Analysis of Algorithms: Time Complexity Analysis - Analysis of Insertion Sort.

# REFERENCE BOOKS

- 1. ISRD Group (2011). *Data Structures through C++*, 1<sup>st</sup> Edition, McGraw-Hill Company.
- 2. John R.Hubbard (2000). *Data Structures with C++*,  $2^{nd}$  Edition, Schaum's Outline.
- 3. Ellis Horowitz, Sartaj Sahni, Dinesh Mehta (2006). Fundamentals of Data Structures in C++,  $2^{nd}$  Edition, Silicon Press.

Course Code	PC	<b>D</b> 1	PO	2	PO3	PO4	PO	D5	PO6	PO7
20UCSC21N	PSO	PSO	PSO	PSO	PSO	PSO	PSO	PSO	PSO	PSO
200CSC21N	1.a	1.b	2.a	2.b	3	4	5.a	5.b	6	7
CO1	Н	-	-	-	Н	-	-	M	-	-
CO2	Н	-	M	M	M	-	M	M	M	-
CO3	Н	-	M	-	M	M	-	M	-	-
CO4	Н	M	-	-	Н	M	M	Н	-	-
CO5	Н	M	-	-	Н	Н	-	Н	M	-

Dr. G. Karthigai Lakshmi Mrs. P. Aruna Devi Heads of the Departments Mrs. K. Annbuselvi Mrs. V. Subhasini Course Designers



(Belonging to Virudhunagar Hindu Nadars)
An Autonomous Institution Affiliated to Madurai Kamaraj University, Madurai
Re-accredited with 'A' Grade (3<sup>rd</sup> Cycle) by NAAC

# VIRUDHUNAGAR - 626 001

# B.Sc. COMPUTER SCIENCE (2020 - 2021 onwards)

Semester II		Hours/Week	:: 5
Core Course Practical II	DATA STRUCTURES USING C++ LAB	Credits: 3	
Course Code 20UCSC21P		Internal 40	External 60

### **COURSE OUTCOMES**

On completion of the course, the students will be able to

CO1: illustrate linear and non-linear data structures. [K3]

CO2 : implement operations like search, merge, insertion and deletion on various

data structures. [K3]

CO3 : execute programs using data structures to solve real life problems. [K3]

CO4: prepare record with formatted outputs. [K3]

CO5 : analyse performance of array and linked list representations of data

structures. [K4]

### Write C++ programs for the following

- 1. To perform insertion and deletion operation in the given one dimensional dynamic array.
- 2. To search an element in the given one dimensional dynamic array using Binary search.
- 3. To change the sign of node values in a singly Linked list.
- 4. To count number of odd and even values in a singly linked list.
- 5. To perform the insertion operation in a singly Linked list.
- 6. To perform the deletion operation in a singly Linked list.
- 7. To perform search operation in a singly linked list.
- 8. For merging two singly linked lists.
- 9. To reverse the given singly linked list using Recursion.
- 10. To perform push and pop operations in a stack (represent stack as array).

- 11. To perform push and pop operations in a stack (represent stack as linked list).
- 12. To perform push and pop operations in a queue (represent queue as array).
- 13. To perform push and pop operations in a queue (represent queue as linked list).
- 14. To traverse a binary search tree (Inorder, Preorder, Postorder).
- 15. To count number of leaf nodes in the given binary search tree.

Course Code	P	O1	PC	D2	PO3	PO4	PC	)5	PO6	PO7
20UCSC21P	PSO 6	PSO 7								
	1.a	1.b	2.a	2.b	3	4	5.a	5.b	1300	1307
CO1	Н	L	M	M	M	M	M	M	M	-
CO2	Н	Н	M	M	M	M	M	M	M	L
CO3	Н	Н	M	M	M	M	M	M	M	L
CO4	L	L	Н	-	-	-	L	-	-	-
CO5	Н	Н	M	M	Н	Н	M	M	M	-

Dr. G. Karthigai Lakshmi Mrs. P. Aruna Devi Heads of the Departments Mrs. K.Annbuselvi Course Designer



(Belonging to Virudhunagar Hindu Nadars)
An Autonomous Institution Affiliated to Madurai Kamaraj University, Madurai
Re-accredited with 'A' Grade (3<sup>rd</sup> Cycle) by NAAC

# VIRUDHUNAGAR - 626 001

# B.Sc. COMPUTER SCIENCE (2020 - 2021 onwards)

Semester II		Hours/Week	:: 4
Allied Course 2	PROBABILITY AND STATISTICS	Credits: 4	
Course Code 20UCSA21		Internal 25	External 75

# **COURSE OUTCOMES**

On completion of this course, students will be able to

CO1: define the basic concepts in Probability and Statistics. [K1]

CO2: explain the statistical tools used in data analysis. [K2]

CO3: calculate some statistical constants to get statistical inference. [K3]

CO4: apply the statistical methods to solve real life problems. [K3]

CO5: analyze the statistical data to draw conclusion in Probabilities, Correlation,

Regression and in testing of hypothesis. [K4]

### **UNIT I**

**Skewness, Moments & Kurtosis:** Introduction, Skewness Defined, Tests of Skewness, Measures of Skewness, Moments, Kurtosis. (12 Hours)

### **UNIT II**

**Correlation Analysis:** Types of Correlation, Methods of Studying Correlation, Karl Pearson's coefficient of correlation, Interpreting Coefficient of Correlation, Coefficient of Correlation and Probable Error, Rank Correlation.

**Regression Analysis:** Regression Lines, Regression Equations, Deviation taken from Arithmetic Means of X and Y- Deviation taken from Assumed Means (Except Graphing Regression Lines) (12 Hours)

### **UNIT III**

**Probability& Expected Value:** Calculation of Probability, Theorems of Probability, Conditional Probability, Bayes Theorem, Mathematical Expectation. (12 Hours)

# **UNIT IV**

**Statistical Inference—Tests of Hypotheses:** Student's, t-Distribution-Properties of t-Distribution-The t-Table—Application of the t-Distribution. (12 Hours)

# **UNIT V**

**Chi-Square Test and Goodness of Fit:** The Chi-Square Distribution – Constants of Chi-Square Distribution – the Chi-Square test-when the degrees of freedom Exceed 30-Grouping When Individual Frequencies are Small- Uses of Chi-Square Test.

(12 Hours)

# **TEXT BOOK**

Gupta. S.P. (2004). Statistical Methods, 32<sup>nd</sup> Revised Edition, Sultan Chand and Sons.

UNIT	<b>VOLUME</b>	CHAPTER	PAGES
I	I	9	330 - 370 (Up to Problem No: 40)
II	I	10	381 - 394 (Up to Problem No: 11)
			399 - 411 (Up to Problem No: 22)
	I	11	439 – 451
III	II	1	759 - 792 (Up to Problem No: 59)
IV	II	3	911 - 926 (Up to Problem No: 45)
${f V}$	II	4	957 - 992 (Up to Problem No: 40)

Course Code 20UCSA21	PO1	PO2	PO3	PO4	PO5	PO6	PO7
CO1	Н	M	Н	Н	Н	L	ı
CO2	Н	Н	Н	Н	Н	L	-
CO3	Н	Н	Н	Н	Н	L	-
CO4	Н	M	Н	Н	Н	Н	-
CO5	Н	M	Н	M	Н	Н	-

Dr. A. Uma Devi Head of the Department Mrs. S. Kokila Course Designer



(Belonging to Virudhunagar Hindu Nadars)
An Autonomous Institution Affiliated to Madurai Kamaraj University, Madurai
Re-accredited with 'A' Grade (3<sup>rd</sup> Cycle) by NAAC

# VIRUDHUNAGAR - 626 001

### **B.Sc. COMPUTER SCIENCE**

(2020 - 2021 onwards)

Semester II		Hours/Week	:: 2
SEC 2	DIGITAL PRINCIPLES	Credits: 2	
Course Code 20UCSS21		Internal 40	External 60

### **COURSE OUTCOMES**

On completion of the course, the students will be able to

CO1: review the various number systems, digital circuits, logic gates, Boolean laws and theorems. [K1]

CO2: discuss the functioning of gates, combinational logic circuits, data processing circuits, arithmetic circuits, Flip Flops, Registers, Counters and number systems. [K2]

CO3: demonstrate various digital circuits and number conversions. [K3]

CO4: apply Boolean laws and Karnaugh Map for simplification of Boolean expressions. [K3]

CO5: explore different digital circuits. [K4]

### **UNIT I**

**Number Systems and Codes:** Binary Number System – Binary-to-Decimal Conversion – Decimal-to-Binary Conversion – Octal Numbers – Hexadecimal Numbers

**Digital Logic:** The Basic Gates – NOT, OR, AND Gates – Universal Logic Gates – NOR, NAND – AND–OR–Invert Gates. (6 Hours)

# **UNIT II**

Combinational Logic Circuits: Boolean Laws and Theorems – Sum-of-Products Method – Truth Table to Karnaugh Map – Pairs, Quads and Octets – Karnaugh Simplifications – Don't Care Conditions - Product-of-sums Method – Product-of-sums Simplifications.

62

### UNIT III

**Data Processing Circuits:** Multiplexers—Demultiplexers—1-of-16 Decoders—BCD-to-decimal Decoders—Encoders—Exclusive-OR gates.

**Arithmetic Circuits:** Binary Addition – Binary Subtraction - 2's Complement Representation-2's Complement Arithmetic – Arithmetic Building Blocks.

(6 Hours)

### **UNIT IV**

**Flip-Flops:** RS Flip-Flops – Basic Idea – NOR-Gate Latch - Gated Flip-Flops – Edgetriggered RS Flip-Flops – Edgetriggered D Flip-Flops – Edgetriggered JK Flip-Flops - JK Master-Slave Flip-Flops.

(6 Hours)

### **UNIT V**

**Registers:** Types of Registers – Serial In-Serial Out – Serial In-Parallel Out – Parallel In-Serial Out – Parallel Out.

**Counters:** Asynchronous Counters – Synchronous Counters- Mod-8 binary counter with parallel clock input – Synchronous 4–bit up-down counter. (6 Hours)

# **SELF-STUDY: (Not included for examination)**

The ASCII Code - The Excess 3 Code - The Gray Code - Pages: 190 - 194

### **TEXT BOOK**

Albert Paul Malvino, Donald P.Leach & GoutamSaha (2011), *Digital Principles and Applications*, 7<sup>th</sup> Edition, Tata McGraw-Hill, New Delhi.

UNIT	CHAPTER	SECTIONS
I	5	5.1 - 5.5
	2	2.1 - 2.3
II	3	3.1 – 3.8
III	4	4.1 - 4.4, 4.6 - 4.7
	6	6.1 - 6.2, 6.5 - 6.7
IV	8	8.1 - 8.5, 8.8
${f V}$	9	9.1 - 9.5
	10	10.1, 10.3

# REFERENCE BOOKS

- 1. Raj Kamal (2012), Digital Systems: Principles and Design, Pearson Education India.
- 2. John F. Wakerly (2007), *Digital Design Principles and Practices*, 4<sup>th</sup> Edition, Pearson Education.
- 3. Morris Mano M., Michael D. Ciletti (2008), *Digital Design*, 4<sup>th</sup> Edition, Pearson Education.

Course Code	PC	<b>)</b> 1	PO2		PO3	PO4	PO5		PO6	PO7
20UCSS21	PSO	PSO	PSO	PSO	PSO	PSO 4	PSO	PSO	PSO 6	PSO 7
	1.a	1.b	2.a	2.b	3		5.a	5.b		
CO1	Н	-	Н	-	-	-	Н	M	-	-
CO2	Н	-	Н	-	-	-	Н	M	-	-
CO3	Н	-	Н	Н	L	-	Н	M	-	-
CO4	Н	-	Н	-	L	M	Н	M	-	-
CO5	Н	-	M	1	-	Н	Н	Н	-	-

Dr. G. Karthigai Lakshmi Mrs. P. Aruna Devi Heads of the Departments Dr. M. Chamundeeswari Course Designer



(Belonging to Virudhunagar Hindu Nadars)
An Autonomous Institution Affiliated to Madurai Kamaraj University, Madurai
Re-accredited with 'A' Grade (3<sup>rd</sup> Cycle) by NAAC

# VIRUDHUNAGAR - 626 001

### **B.Sc. COMPUTER SCIENCE**

(2022 - 2023 onwards)

Semester II		Hours/Week	:: 2
SEC 2	DIGITAL PRINCIPLES	Credits: 2	
Course Code		Internal	External
20UCSS21N		40	60

### **COURSE OUTCOMES**

On completion of the course, the students will be able to

- CO1: learn about number systems, coding systems, digital circuits, large assemblies of logic gates and Boolean laws & theorems. [K1]
- CO2: describe the functioning of gates, combinational logic circuits, data processing circuits, arithmetic circuits, Flip Flops, Registers, Counters and number systems. [K2]
- CO3: build various digital circuits to store, process and communicate digital information in the various domains. [K3]
- CO4: perform number conversions and simplification of Boolean expressions using Boolean laws and Karnaugh Map. [K3]
- CO5: explore different digital circuits. [K4]

### **UNIT I**

**Number Systems and Codes:** Binary Number System – Binary-to-Decimal Conversion – Decimal-to-Binary Conversion – Octal Numbers – Hexadecimal Numbers – The ASCII Code – The Excess 3 Code – The Gray Code. **Digital Logic:** The Basic Gates – NOT, OR, AND Gates – Universal Logic Gates – NOR, NAND.

(4 Hours)

# **UNIT II**

Combinational Logic Circuits: Boolean Laws and Theorems – Sum-of-Products

Method – Truth Table to Karnaugh Map – Pairs, Quads and Octets – Karnaugh

Simplifications –Don't Care Conditions - Product-of-sums Method – Product-of-sums

Simplifications. (5 Hours)

65

### UNIT III

**Data Processing Circuits:** Multiplexers – Demultiplexers – 1-of-16 Decoders – BCD-to-decimal Decoders – Encoders – Exclusive-OR gates. **Arithmetic Circuits:** Binary Addition – Binary Subtraction - 2's Complement Representation-2's Complement Arithmetic – Arithmetic Building Blocks – The Adder-Subtractor – Arithmetic Logic Unit.

(7 Hours)

### **UNIT IV**

**Flip-Flops:** RS Flip-Flops – Basic Idea – NOR-Gate Latch - Gated Flip-Flops – Edgetriggered RS Flip-Flops – Edgetriggered JK Flip-Flops - JK Master-Slave Flip-Flops.

(7 Hours)

# **UNIT V**

**Registers:** Types of Registers – Serial In-Serial Out – Serial In-Parallel Out. **Counters:** Asynchronous Counters – Synchronous Counters- Mod-8 binary counter with parallel clock input – Synchronous 4–bit up-down counter.

(7 Hours)

# **SELF-STUDY: (Not included for examination)**

Parallel In-Serial Out – Parallel In-Parallel Out – Page Nos.: 316 – 324

### **TEXT BOOK**

Albert Paul Malvino, Donald P.Leach & GoutamSaha (2011). *Digital Principles and Applications*, 7<sup>th</sup> Edition, Tata McGraw-Hill, New Delhi.

UNIT	CHAPTER	SECTIONS
I	5	5.1 - 5.8
	2	2.1 - 2.2
II	3	3.1 – 3.8
III	4	4.1 - 4.4, 4.6 - 4.7
	6	6.1 - 6.2, 6.5 - 6.8, 6.10
IV	8	8.1 - 8.3, 8.5, 8.8
${f V}$	9	9.1 - 9.3
	10	10.1, 10.3

# REFERENCE BOOKS

- 1. Sanjay Sharma (2013). *Digital Electronics and Logic Design*, S.K. Kataria & Sons publishers, India.
- 2. Raj Kamal (2012). *Digital Systems: Principles and Design*, Pearson Education India.
- 3. John F. Wakerly (2009). *Digital Design Principles and Practices*, 4<sup>th</sup> Edition, Pearson Education.
- 4. Morris Mano, M., Michael D. Ciletti (2008). *Digital Design*, 4<sup>th</sup> Edition, Pearson Education.

Course Code	PC	<b>)</b> 1	P	PO2		PO4	PO5		PO6	PO7
20UCSS21N	PSO	PSO	PSO	PSO	PSO	PSO 4	PSO	PSO	PSO 6	PSO 7
	1.a	1.b	2.a	2.b	3	1304	5.a	5.b	1300	1307
CO1	Н	-	L	-	-	-	M	M	-	-
CO2	Н	-	M	-	-	-	Н	Н	-	-
CO3	Н	-	Н	Н	M	-	Н	Н	M	M
CO4	Н	-	Н	Н	-	M	Н	Н	M	-
CO5	Н	-	Н	M	M	Н	Н	Н	M	-

Dr. G. Karthigai Lakshmi Mrs. P. Aruna Devi Heads of the Departments Dr. M. Chamundeeswari Mrs. S. Veni Course Designers



(Belonging to Virudhunagar Hindu Nadars)

An Autonomous Institution Affiliated to Madurai Kamaraj University, Madurai

Re-accredited with 'A' Grade (3<sup>rd</sup> Cycle) by NAAC

# VIRUDHUNAGAR - 626 001

### **B.Sc. COMPUTER SCIENCE**

(2020 - 2021 onwards)

Semester II		Hours/Week	x: 1 T + 1P
SEC 3 Practical II	WEB DESIGN LAB	Credits: 2	
Course Code 20UCSS21P		Internal 40	External 60

### **COURSE OUTCOMES**

On completion of the course, the students will be able to

CO1: write programs using various HTML elements. [K3]

CO2: write programs using different types of CSS stylesheets. [K3]

CO3: demonstrate appropriate transition and animation effects on objects in web page. [K3]

CO4: create forms in a neat format and prepare record with outputs of different programs. [K3]

CO5: plan simple unique personal and business web pages using HTML and CSS. [K4]

### With Dreamweaver, write HTML Programs

- 1. To display class time table.
- 2. To display calendar for the current year.
- 3. To display department details with a background image in header and navigate using buttons.
- 4. To design application form.
- 5. To embed image, audio and video in a HTML page.
- 6. To design a website with 5 pages and navigate using tabs.

# **CSS Exercises**

- 1. Demonstrate the use of various selectors.
- 2. Demonstrate the use of transforms.
- 3. Demonstrate the use of animation.
- 4. Demonstrate the use of gradient.

- 5. Design a table using CSS.
- 6. Design a web page using Grid.
- 7. Design web pages using inline style sheet.
- 8. Design web pages using internal style sheet.
- 9. Design web pages using external style sheet.

Course Code	PO1		PO2		PO3	PO4	PO5		PO6	PO7
20UCSS21P	PSO 7									
	1.a	1.b	2.a	2.b	3	4	5.a	5.b	6	P30 /
CO1	M	M	-	-	M	-	M	L	-	-
CO2	M	M	M	M	Н	-	Н	L	-	-
CO3	Н	Н	M	-	L	M	M	M	L	-
CO4	Н	Н	M	M	Н	M	M	Н	-	-
CO5	Н	Н	M	M	Н	Н	Н	Н	M	Н

Dr. G. Karthigai Lakshmi Mrs. P. Aruna Devi Heads of the Departments Dr. G. Karthigai Lakshmi Course Designer



(Belonging to Virudhunagar Hindu Nadars)
An Autonomous Institution Affiliated to Madurai Kamaraj University, Madurai
Re-accredited with 'A' Grade (3<sup>rd</sup> Cycle) by NAAC

# VIRUDHUNAGAR - 626 001

### **B.Sc. COMPUTER SCIENCE**

(2020 - 2021 onwards)

Semester III		Hours/Week	:: 4
Core Course 3	PROGRAMMING WITH JAVA	Credits: 4	
Course Code 20UCSC31		Internal 25	External 75

### **COURSE OUTCOMES**

On completion of the course, the students will be able to

- CO1: describe data types, operators, expressions, control statements and object oriented paradigm. [K1]
- CO2: infer user-defined packages, interface, applet, multi-threads and exceptions. [K2]
- CO3: demonstrate arrays, strings, vectors, polymorphism, user-defined packages, interface, multi-threads and applets. [K3]
- CO4: differentiate applets from Java console applications, built-in exceptions and user defined exceptions. [K4]
- CO5: assess various types of exceptions and use of object oriented paradigm. [K5]

### **UNIT I**

Overview of Java Language: Introduction - Simple Java program - More of Java - An Application with two classes - Java Program Structure - Java Tokens - Java Statements - Implementing a Java Program - Java Virtual Machine - Command Line Arguments.

Constants, Variables and Data Types: Introduction - Constants - Variables - Data Types - Declaration of Variables - Giving Values to Variables - Scope of Variables-Symbolic Constants - Type Casting - Getting Values of Variables - Standard Default Values.

Operators and Expressions: Introduction - Arithmetic Operators - Relational Operators - Logical Operators - Assignment Operators - Increment and Decrement Operators - Conditional Operator - Bitwise Operators - Special Operators - Arithmetic Expressions-Evaluation of Expressions - Precedence of Arithmetic Operators - Type Conversion in Expressions - Operator Precedence and Associativity - Mathematical Functions.

(12 Hours)

### UNIT II

**Decision Making and Branching:** Introduction - Decision Making with If Statement - Simple If Statement - The If...Else Statement - Nesting of If...Else Statements - The Else If Ladder - The Switch Statement - The ?: Operator.

**Decision Making and Looping:** Introduction - while Statement - do Statement - for statement - Jumps in Loops - Labeled Loops.

Classes, Objects and Methods: Introduction - Defining a Class - Fields Declaration - Methods Declaration - Creating Objects - Accessing Class Members - Constructors - Method Overloading - Static Members - Nesting of Methods - Inheritance: Extending a Class.

(10 Hours)

### **UNIT III**

**Arrays, Strings and Vectors:** Introduction - One-dimensional Arrays - Creating an Array - Two-dimensional Arrays - Strings - Vectors - Enumerated types.

**Interfaces: Multiple Inheritance:** Introduction - Defining Interfaces - Extending Interfaces - Implementing Interfaces - Accessing Interface Variables.

**Packages: Putting Classes Together:** Introduction - Java API Packages - Using System Packages - Naming Conventions - Creating Packages - Accessing a Package - Using a Package - Adding a Class to a Package. (12 Hours)

### **UNIT IV**

**Multithreaded Programming:** Introduction - Creating Threads - Extending the Thread Class - Stopping and Blocking a Thread - Life Cycle of a Thread - Using Thread Methods - Thread Exceptions.

Managing Errors and Exceptions: Introduction - Types of Errors - Exceptions - Syntax of Exception Handling Code - Multiple Catch Statements - Using finally Statement - Throwing Our Own Exceptions. (14 Hours)

### **UNIT V**

**Applet Programming:** Introduction - How Applets differ from Applications – Preparing to write Applets - Building Applet Code - Applet Life Cycle - Creating an Executable Applet - Designing a Webpage - Applet Tag - Adding Applet to HTML File - Running the Applet. (12 Hours)

# **SELF-STUDY: (Not included for Examination)**

Java Evolution – Pages: 10 - 21

# **TEXT BOOK**

E.Balagurusamy (2015), *Programming with Java - A Primer*, 5<sup>th</sup> Edition, McGraw Hill Company, India.

UNIT	CHAPTER	SECTIONS
I	3	3.1 - 3.7, 3.9 - 3.11
	4	
	5	
II	6,7	
	8	8.1 - 8.11
III	9	9.1 - 9.6, 9.8
	10	
	11	11.1 - 11.8
IV	12	12.1 - 12.7
	13	13.1 - 13.7
${f V}$	14	14.1 - 14.10

# **REFERENCE BOOKS**

- 1. Debasish Jana (2008), *Java and Object-Oriented Programming Paradigm*, Prentice Hall of India Private Limited, New Delhi.
- 2. Patrick Naughton, Herbert Schildt (2006), *The Complete Reference Java* 2, 5<sup>th</sup> Edition, McGraw Hill, India.
- 3. Dr. Somasundaram (2013), *Introduction to Java Programming*, 1<sup>st</sup> Edition, Jaico Publishing House, India.

Course Code 20UCSC31	PO1		PO2		PO3	PO4	PO5		PO6	PO7
	PSO	PSO	PSO	PSO	PSO 3	PSO	PSO	PSO	PSO	PSO
	1.a	1.b	2.a	2.b		4	5.a	5.b	6	7
CO1	Н	Н	L	M	L	M	M	M	-	-
CO2	Н	Н	L	Н	M	Н	Н	Н	-	-
CO3	Н	Н	M	Н	M	Н	Н	Н	-	-
CO4	Н	Н	L	Н	Н	Н	Н	Н	-	M
CO5	Н	Н	L	Н	Н	Н	M	Н	-	M

Dr. G. Karthigai Lakshmi Mrs. P. Aruna Devi Heads of the Departments Mrs. S. Veni Course Designer



(Belonging to Virudhunagar Hindu Nadars)
An Autonomous Institution Affiliated to Madurai Kamaraj University, Madurai
Re-accredited with 'A' Grade (3<sup>rd</sup> Cycle) by NAAC

#### VIRUDHUNAGAR - 626 001

#### **B.Sc. COMPUTER SCIENCE**

(2020 - 2021 onwards)

Semester III		Hours/Week	:: 4
Core Course 4	COMPUTER ORGANIZATION	Credits: 3	
Course Code		Internal	External
<b>20UCSC32</b>		25	75

#### **COURSE OUTCOMES**

On completion of the course, the students will be able to understand

CO1: observe the basic components and architecture of computing systems. [K1]

CO2: explain the functionality of Central Processing, Control, Memory and Input/Output units. [K2]

CO3: examine the arithmetic algorithms using different data representations. [K3]

CO4: compare the various types of Input/Output, Memory and Multiprocessor systems. [K4]

CO5: appraise the recent computer systems in terms of speed, technology, cost and performance. [K5]

# **UNIT I**

**Basic Computer Organization and Design**: Instruction Codes – Computer Registers – Computer Instructions – Timing and Control – Instruction Cycle. (12 Hours)

#### **UNIT II**

**Microprogrammed Control:** Control Memory – Address Sequencing.

Central Processing Unit - General Register Organization – Stack Organization – Instruction Formats. (12 Hours)

#### **UNIT III**

**Central Processing Unit:** Addressing Modes – Data Transfer and Manipulation - Program Control.

Computer Arithmetic: Introduction – Addition and Subtraction - Multiplication Algorithms. (12 Hours)

#### **UNIT IV**

Input-Output Organization: Input-Output Interface – Asynchronous Data Transfer – Modes of Transfer – Priority Interrupt – Direct Memory Access. (12 Hours)

#### **UNIT V**

**Memory Organization:** Memory Hierarchy – Main Memory – Auxiliary Memory – Associative Memory – Cache Memory – Virtual Memory.

**Multiprocessors:** Characteristics of Multiprocessors – Interconnection Structures – Time-Shared Common Bus – Multiport Memory – Crossbar Switch – Hypercube Interconnection.

(12 Hours)

# **SELF-STUDY: (Not included for Examination)**

Memory Management Hardware – Pages: 476 - 482

## **TEXT BOOK**

M. Morris Mano (2003). *Computer System Architecture*, 3<sup>rd</sup> Edition, Prentice Hall of India., India.

UNIT	CHAPTER	SECTIONS
I	5	5.1 - 5.5
II	7	7.1, 7.2
	8	8.2 - 8.4
III	8	8.5 - 8.7
	10	10.1 - 10.3
IV	11	11.2 - 11.6
${f V}$	12	12.1- 12.6
	13	13.1, 13.2 (Excluding Multistage
		Switching Network)

## REFERENCE BOOKS

- V.Carl Hamacher, Zronko G Vranesic, S, Softwat G. Zaky (2014). Computer Organization, 5<sup>th</sup> Edition, McGraw Hill International Standard Edition, New York, USA.
- 2. William Stallings (2016). *Computer Organization and Architecture Designing* for Performance, 10<sup>th</sup> Edition, Pearson Education, India.

3. Mostafa Abd-El-Barr, Hesham El-Rewini (2005). Fundamentals of Computer Organization and Architecture, A John Wiley & Sons, Inc Publication, New Jersey, Canada.

Course Code	PO1		PO	D2	PO3	PO4	PC	)5	PO6	PO7
20UCSC32	PSO 6	PSO 7								
	1.a	1.b	2.a	2.b	3	4	5.a	5.b	130 0	130 /
CO1	Н	-	L	L	-	L	Н	M	-	-
CO2	Н	-	M	M	L	L	M	M	-	-
CO3	Н	M	L	L	L	L	M	M	-	-
CO4	Н	L	M	M	L	M	M	M	-	L
CO5	Н	L	L	M	M	Н	L	Н	-	M

Dr. G. Karthigai Lakshmi Mrs. P. Aruna Devi Heads of the Departments

Dr. R. Barani Course Designer



(Belonging to Virudhunagar Hindu Nadars)
An Autonomous Institution Affiliated to Madurai Kamaraj University, Madurai
Re-accredited with 'A' Grade (3<sup>rd</sup> Cycle) by NAAC

## VIRUDHUNAGAR - 626 001

#### **B.Sc. COMPUTER SCIENCE**

(2020 - 2021 onwards)

Semester III		Hours/Week	:: 4
Core Course Practical III	PROGRAMMING USING JAVA LAB	Credits: 2	
Course Code 20UCSC31P		Internal 40	External 60

#### **COURSE OUTCOMES**

On completion of the course, the students will be able to

- implement control structures, arrays, strings, functions, inheritance, interface and threads in Java programs. [K3]
- CO2: write Java programs using built-in functions and exceptions. [K3]
- CO3: execute Java programs for various inputs. [K3]
- CO4: prepare record with Java programs using basic object oriented programming concepts, user-defined packages, multi-threads and exception concepts. [K3]
- CO5: examine implementation of simple graphical methods using Java applets. [K4]

## Write Java programs for the following

- 1. To display default value of all primitive data types of Java.
- 2. To reverse the digits of the given number and check whether the given number is palindrome or not.
- 3. To check if the number is perfect, weird or abundant number.
- 4. To print the Pascal triangle.
- 5. To count odd and even numbers in the given array of numbers.
- 6. To transpose the given matrix.
- 7. To calculate volume of three shapes implementing Method Overloading concept.
- 8. To perform the following string operations using String Class
  - i. Convert Upper Case String to Lower Case.
  - ii. Convert Lower Case String to Upper Case.
- 9. To perform the following string operations using String Class

- i. Concatenation of two strings.
- ii. Comparison of two strings.
- 10. To prepare student mark sheet using Single Inheritance concept.
- 11. To prepare an EB bill of a customer using Multilevel Inheritance concept.
- 12. To prepare a pay bill of an employee using Interface concept.
- 13. To perform number checking (Prime & Perfect) using package (Single package & single class file).
- 14. To perform number checking (positive/negative/zero & even/odd) using package (Single package & two separate class files).
- 15. To perform number checking (Prime &Perfect) using two packages.
- 16. To generate odd, even numbers and factorial of integers using thread.
- 17. To generate prime, perfect and Fibonacci series using Runnable Interface.
- 18. To throw NumberFormatException & ArithmeticException.
- 19. To Throw User defined Exception Negative Factorial is not possible.
- 20. Write an Applet program to draw a Night Lamp in the AppletViewer Screen.
- 21. To draw our national flag in the AppletViewer screen.

Course Code	PC	<b>D</b> 1	P	O2	PO3	PO4	PC	<b>D</b> 5	PO6	PO7
20UCSC31P	PSO	PSO	PSO	PSO	PSO	PSO 4	PSO	PSO	PSO 6	PSO
	1.a	1.b	2.a	2.b	3	150 4	5.a	5.b	1500	7
CO1	Н	M	M	M	Н	L	L	L	-	-
CO2	Н	M	Н	M	Н	M	L	M	-	L
CO3	Н	M	Н	M	M	M	M	M	M	-
CO4	Н	M	Н	L	M	M	L	M	-	-
CO5	Н	Н	Н	M	Н	M	Н	Н	M	M

Dr. G. Karthigai Lakshmi Mrs. P. Aruna Devi Heads of the Departments Mrs. P. Aruna Devi Course Designer



(Belonging to Virudhunagar Hindu Nadars)
An Autonomous Institution Affiliated to Madurai Kamaraj University, Madurai
Re-accredited with 'A' Grade (3<sup>rd</sup> Cycle) by NAAC

# VIRUDHUNAGAR - 626 001

#### **B.Sc. COMPUTER SCIENCE**

(2020 - 2021 onwards)

Semester III		Hours/Weel	κ: 4		
Allied Course 3	RESOURCE MANAGEMENT	Credits: 4			
Course Code	TECHNIQUES	Internal	External		
20UCSA31		25	75		

#### **COURSE OUTCOMES**

On completion of the course, students will be able to

CO1: define the basic concepts in transportation, queuing theory, inventory control and network routing problems. [K1]

CO2: explain various methodologies involved in resource management techniques. [K2]

CO3: apply the acquired skills to formulate the problems in real life situations. [K3]

CO4: solve the problems in transportation, inventory control, queuing model and network scheduling in various domains. [K3]

CO5: analyze the solutions to various problems using optimization techniques. [K4]

#### **UNIT I**

**Transportation Problem:** Introduction—LP Formulation of the Transportation Problem – Existence of Solution in T. P—The Transportation Table—Loops in Transportation Table—Solution of a Transportation Problem—Finding an Initial Basic Feasible Solution—Test for Optimality —Degeneracy in Transportation Problem—Transportation Algorithm (MODI Method) —Some Exceptional Cases.

(12 Hours)

# UNIT II

**Inventory Control –I:** Introduction—Types of Inventories – Reasons for Carrying Inventories –The Inventory Decisions—Objectives of Scientific Inventory Control - Costs Associated with Inventories—Factors Affecting Inventory Control—An Inventory Control Problem—The Concept of EOQ—Deterministic Inventory Problems with No Shortages.

(12 Hours)

#### UNIT III

**Queueing Theory:** Introduction – Queueing System –Elements of a Queueing System – Operating Characteristics of a Queueing System–Deterministic Queueing System–Probability Distributions in Queueing Systems–Classification of Queueing Models–Definition of Transient and Steady States–Poisson QueueingSystem (Model Iand Model III).

(12 Hours)

#### **UNIT IV**

**Network Routing Problems:** Minimal Spanning Tree Problem—Some Applications of the Minimal Spanning Tree Problem—Minimal Spanning Tree Algorithm—Shortest Route Problem—The Dijkstra's Shortest Path Algorithm.

(12 Hours)

#### **UNIT V**

Network Scheduling by PERT / CPM: Introduction – Network: Basic Components – Logical Sequencing – Rules of Network Construction – Critical Path Analysis.

(12 Hours)

#### **TEXT BOOK**

KantiSwarup, Gupta. P. K, ManMohan. (Reprint 2011). *Operations Research*, Sultan Chand & Sons.

UNIT	CHAPTER	SECTIONS
I	10	10. 1 - 10. 3, 10. 5, 10. 6, 10. 8 - 10. 10, 10. 12, 10. 13, 10. 15
II	19	19. 1 – 19. 10
III	21	21. 1 – 21 .9 (Models I and III only )
IV	24	24. 3, 24. 3. 1, 24. 3. 2, 24. 4, 24. 4. 1
$\mathbf{V}$	25	25. 1 – 25. 4, 25. 6

Course Code 20UCSA31	PO1	PO2	PO3	PO4	PO5	PO6	PO7
CO1	Н	M	L	Н	M	L	-
CO2	Н	M	-	Н	M	L	1
CO3	Н	M	L	Н	M	L	ı
CO4	Н	M	L	Н	M	L	-
CO5	Н	M	L	Н	M	L	1

Dr. A. Uma Devi Head of the Department Dr. M. Uma Maheswari Course Designer



(Belonging to Virudhunagar Hindu Nadars)
An Autonomous Institution Affiliated to Madurai Kamaraj University, Madurai
Re-accredited with 'A' Grade (3<sup>rd</sup> Cycle) by NAAC

#### VIRUDHUNAGAR - 626 001

# B.Sc. COMPUTER SCIENCE (2020 - 2021 onwards)

Semester IV		Hours/Week	:: 4
Core Course 5	WEB PROGRAMMING	Credits: 4	
Course Code 20UCSC41		Internal 25	External 75

#### **COURSE OUTCOMES**

On completion of the course, the students will be able to

CO1: recognize fundamentals of Internet, JavaScript, XML, Ajax and PHP. [K1]

CO2: infer Java Script, XML, Ajax programming concepts and PHP scripts to handle HTML Forms. [K2]

CO3: implement programs using HTML, JavaScript, Ajax and PHP. [K3]

CO4: examine interaction between HTML, JavaScript, Ajax and PHP. [K4]

CO5: assess various functionalities of JavaScript, XML, Ajax and PHP. [K5]

#### UNIT I

Introduction to Computers and the Internet – Introduction - The Internet in Industry and Research - HTML5, CSS3, JavaScript, Canvas and jQuery – Demos - Evolution of the Internet and World Wide Web - Web Basics - Multitier Application Architecture - Client-Side Scripting versus Server-Side Scripting - World Wide Web Consortium (W3C) - Web 2.0: Going Social Data Hierarchy - Operating Systems - Desktop and Notebook Operating Systems - Mobile Operating Systems.

JavaScript: Introduction to Scripting – Introduction - Your First Script - Modifying

Your First Script - Obtaining User Input with prompt Dialogs - Memory Concepts –

Arithmetic - Decision Making: Equality and Relational Operators.

(10 Hours)

# UNIT II

 $\label{lem:control} \textbf{JavaScript: Control Statements I} - \text{Introduction} - \text{Algorithms - Control Statements-} \\ \text{if Selection Statement - if...else Selection Statement - while Repetition Statement -} \\ \\$ 

Formulating Algorithms: Counter-Controlled Repetition- Formulating Algorithms: Sentinel-Controlled Repetition - Formulating Algorithms: Nested Control Statements - Assignment Operators - Increment and Decrement Operators.

JavaScript: Control Statements II – Introduction - Essentials of Counter-Controlled – Repetition for Repetition Statement Examples Using the for Statement - switch Multiple-Selection Statement do...while Repetition Statement break and continue Statements Logical Operators. (10 Hours)

#### **UNIT III**

**JavaScript : Functions** - Introduction - Program Modules in JavaScript - Function Definitions - Programmer-Defined Function *square* - Programmer-Defined Function *maximum* - Random Number Generation- Scaling and Shifting Random Numbers - Scope Rules -JavaScript Global Functions - Recursion - Recursion vs. Iteration.

**JavaScript: Arrays -** Introduction – Arrays - Declaring and Allocating Arrays - Examples Using Arrays - Creating, Initializing and Growing Arrays.

**JavaScript: Objects** –Introduction - Math Object - String Object - Date Object - document Object. (12 Hours)

#### **UNIT IV**

**XML:** Introduction – XML Basics – Structuring Data – XML Namespaces – Document Type Definitions (DTDs) – W3C XML Schema Documents – XML Vocabularies: MathML<sup>TM</sup> – Other Markup Languages – Extensible Stylesheet Language and XSL Transformations – Document Object Model (DOM) – Web Resources.

**Ajax – Enabled Rich Internet Applications with XML and JSON:** Introduction – Rich Internet Applications (RIAs) with Ajax – History of Ajax – "Raw" Ajax Example using the XMLHttpRequest Object – Using XML and the DOM – Creating a Full-Scale Ajax-Enabled Application. (16 Hours)

#### **UNIT V**

PHP – Introduction - Simple PHP Program - Converting Between Data Types - Arithmetic Operators - Initializing and Manipulating Arrays - String Comparisons - Using PHP to Process HTML5 Forms. (12 Hours)

# **SELF-STUDY: (Not included for Examination)**

SQL - Pages: 655 - 664

# **TEXT BOOK**

Paul Deitel, Harvey Deitel, Abbey Deitel (2018), *Internet and World Wide Web – How to Program*, 5<sup>th</sup> Edition, Pearson India Education, India.

UNIT	<b>CHAPTER</b>	SECTIONS
I	1	1.1 - 1.12
	6	6.1 - 6.7
II	7	7.1 - 7.2, 7.4 - 7.12
	8	8.1 - 8.8
III	9	9.1 - 9.3, 9.5.1, 9.7 - 9.10
	10	10.1 - 10.4.1
	11	11.1 - 11.4, 11.6
IV	15	15.1 - 15.10
	16	16.1 - 16.6
${f V}$	19	19.1 - 19.6, 19.8.2

Course Code 20UCSC41	P	01	PO	D2	PO3	PO4	PC	)5	PO6	PO7
20003041	PSO	PSO	PSO	PSO	DCO 2	PSO	PSO	PSO	PSO	DCO 7
	1.a	1.b	2.a	2.b	PSO 3	4	5.a	5.b	6	PSO 7
CO1	M	M	-	L	M	-	M	M	-	-
CO2	Н	Н	M	M	M	L	M	M	-	-
CO3	Н	Н	M	M	Н	L	M	M	-	-
CO4	Н	Н	M	M	Н	M	M	M	-	-
CO5	Н	Н	M	M	Н	M	M	M	-	M

Dr. G. Karthigai Lakshmi Mrs. P. Aruna Devi Heads of the Departments

Ms. A. Dhivya Course Designer



(Belonging to Virudhunagar Hindu Nadars)
An Autonomous Institution Affiliated to Madurai Kamaraj University, Madurai
Re-accredited with 'A' Grade (3<sup>rd</sup> Cycle) by NAAC

#### VIRUDHUNAGAR - 626 001

#### **B.Sc. COMPUTER SCIENCE**

(2020 - 2021 onwards)

Semester IV		Hours/Week	:: 4
Core Course Practical IV	WEB PROGRAMMING LAB	Credits: 2	
Course Code 20UCSC41P		Internal 40	External 60

#### **COURSE OUTCOMES**

On completion of the course, the students will be able to

- CO1: write JavaScript programs using conditional statements, looping statements, built-in objects, functions and control structures. [K3]
- CO2: develop interactive JavaScript programs and database manipulation programs using PHP and MySQL. [K3]
- CO3: enter and execute JavaScript, PHP and MySQL programs. [K3]
- CO4: prepare output of interactive JavaScript programs and database manipulations. [K3]
- CO5: plan dynamic webpages using HTML and JavaScript. [K4]

#### Write JavaScript Programs for the following

- 1. Usage of Arithmetic operators and Alert box.
- 2. Get input from the user and perform number manipulation.
- 3. Display Greeting depending on time if statement.
- 4. Display Grade for 10 students while statement.
- 5. Calculate average of floating point values in an array for statement.
- 6. Calculate sum of even and odd elements of an array for statement.
- 7. Demonstrate three different CSS list formats using switch statement.
- 8. Display each of the six different HTML 5 Heading types with do...while statement.
- 9. Get five numbers between 1 and 30. For each number, output a line with the number and that number of adjacent asterisks in the same line.

- 10. Using function, calculate the distance between the two points and slope of the line formed by those points. Get the co-ordinates of points from a HTML Form.
- 11. Using function, find the maximum of three numbers. Get the numbers through HTML Form.
- 12. Using recursive function, calculate GCD of two positive integers.
- 13. Initialize arrays with initializer list.
- 14. Demonstrate the use of Math Object.
- 15. Show the use of Date Object.
- 16. Implement searching methods of String Object.
- 17. Create a table, insert rows, update and delete rows with MySQL.

Course Code	PC	PO1		PO2		PO4	PO5		PO6	PO7
20UCSC41P	PSO 6	DSO 7								
	1.a	1.b	2.a	2.b	3	4	5.a	5.b	PSO 0	PSO 7
CO1	Н	-	Н	M	Н	M	L	L	-	-
CO2	Н	Н	M	M	Н	Н	M	M	L	L
CO3	Н	M	M	-	Н	Н	L	M	-	-
CO4	Н	M	Н	-	-	-	L	L	-	-
CO5	Н	Н	M	M	Н	Н	M	M	M	M

Dr. G. Karthigai Lakshmi Mrs. P. Aruna Devi Heads of the Departments

Ms.A.Dhivya Course Designer



(Belonging to Virudhunagar Hindu Nadars)
An Autonomous Institution Affiliated to Madurai Kamaraj University, Madurai
Re-accredited with 'A' Grade (3<sup>rd</sup> Cycle) by NAAC

#### VIRUDHUNAGAR - 626 001

#### **B.Sc. COMPUTER SCIENCE**

(2022 - 2023 onwards)

Semester IV		Hours/Week	:: 4
Core Course Practical IV	WEB PROGRAMMING LAB	Credits: 2	
Course Code 20UCSC41PN		Internal 40	External 60

#### **COURSE OUTCOMES**

On completion of the course, the students will be able to

CO1: use conditional statements, looping statements and functions in JavaScript. [K3]

CO2: employ JavaScript built-in objects in web programming. [K3]

CO3: experiment database manipulation using PHP and MySQL. [K4]

CO4: develop interactive JavaScript programs. [K6]

CO5: create dynamic webpages using HTML and JavaScript. [K6]

## Write JavaScript Programs for the following

- 1. Usage of Arithmetic operators and Alert box
- 2. Get input from the user and perform number manipulation
- 3. Display Greeting depending on time if statement
- 4. Display Grade for 10 students while statement
- 5. Calculate average of floating point values in an array for statement
- 6. Calculate sum of even and odd elements of an array for statement
- 7. Demonstrate three different CSS list formats using switch statement
- 8. Display each of the six different HTML 5 Heading types with do...while statement
- 9. Get five numbers between 1 and 30. For each number, output a line with the number and that number of adjacent asterisks in the same line
- 10. Using function, calculate the distance between the two points and slope of the line formed by those points. Get the co-ordinates of points from a HTML Form.
- 11. Using function, find the maximum of three numbers. Get the numbers through HTML Form

- 12. Using recursive function, calculate GCD of two positive integers
- 13. Count and display the items of a dropdown list, in an alert window.
- 14. Initialize arrays with initializer list.
- 15. Demonstrate the use of Math Object.
- 16. Show the use of Date Object.
- 17. Implement searching methods of String Object.
- 18. Reversing a String.
- 19. Validating Login Form.
- 20. Validating Alumnae form.

Course Code PO1		PO2		PO3	PO4	PO5		PO6	PO7	
20UCSC41PN	PSO									
200C3C41FIN	1.a	1.b	2.a	2.b	3	4	5.a	5.b	6	7
CO1	Н	M	M	-	Н	-	L	-	-	-
CO2	Н	M	M	-	Н	-	-	-	-	-
CO3	Н	Н	M	M	Н	-	M	-	-	-
CO4	Н	Н	M	M	Н	M	M	M	-	M
CO5	Н	Н	M	M	Н	M	M	M	-	M

Dr. G. Karthigai Lakshmi Mrs. P. Aruna Devi Heads of the Departments Dr. M. Chamundeeswari Mrs. T.Chitra Course Designers



(Belonging to Virudhunagar Hindu Nadars)
An Autonomous Institution Affiliated to Madurai Kamaraj University, Madurai
Re-accredited with 'A' Grade (3<sup>rd</sup> Cycle) by NAAC

## VIRUDHUNAGAR - 626 001

#### **B.Sc. COMPUTER SCIENCE**

(2020 -2021 onwards)

Semester IV		Hours/Week: 4			
Allied Course 4	OUANTITATIVE APTITUDE	Credits: 4			
Course Code 20UCSA41	QUANTITATIVE APTITUDE	Internal 25	External 75		

#### **COURSE OUTCOMES**

On completion of the course, students will be able to

CO1:	define the basic concepts needed for arithmetic calculations. [K	1]

CO2: explain various shortcut methods involved in aptitude problems. [K2]

CO3: apply the acquired computational skills in solving problems. [K3]

CO4: find solutions to various aptitude problems. [K3]

CO5: analyze problems using shortcut methods. [K4]

## **UNIT I**

Numbers - HCF & LCM of numbers - Decimal fraction. (11	l Hour	'S)
--	--------	-----

## **UNIT II**

Average - Problems on numbers - Problems on Ages. (11 Hours)

#### **UNIT III**

Percentage - Profit &loss- Ratio & Proportion. (12 Hours)

## **UNIT IV**

Time &work - Time & Distance - Problems on Trains. (13 Hours)

## **UNIT V**

Simple Interest - Compound Interest - Permutation & Combination. (13 Hours)

# **TEXT BOOK**

Aggarwal.R.S.(Reprint 2008). S.Chand Publications, *Quantitative Aptitude for Competitive Examinations*, New Delhi: Seventh Revised Edition.

TINITE	PAGE NO. FOR SOLVED	EVEDCICE NO	DDODI EMC	
UNIT	PROBLEMS	EXERCISE NO.	PROBLEMS	
	1 - 9	1	1 - 140	
I	30 - 34	2	1 - 83	
	46 - 50	3	1 - 119	
	139 - 141	6A	1 - 25	
II	161 - 163	<b>7A</b>	1 - 25	
	182 - 183	<b>8A</b>	21 - 40	
	208 - 215	10	194 - 203	
III	251 - 256	11A	150 - 160	
	294 - 296	12	1 - 40	
	341 - 344	15A	21 - 40	
IV	384 - 386	17	1 - 25	
	405 - 407	18A	31 - 48	
	445 - 447	21A	51 - 70	
${f V}$	466 - 470	22A	21 - 41	
	613 - 615	30	1 - 21	

Course Code 20UCSA41	PO1	PO2	PO3	PO4	PO5	PO6	PO7
CO1	M	M	M	Н	M	L	-
CO2	M	M	M	Н	M	L	1
CO3	M	M	M	Н	M	L	ı
CO4	M	M	M	Н	M	L	ı
CO5	M	M	L	Н	M	L	-

Dr. A. Uma Devi Head of the Department Dr. M. Uma Maheswari Course Designer



(Belonging to Virudhunagar Hindu Nadars)

An Autonomous Institution Affiliated to Madurai Kamaraj University, Madurai 
Re-accredited with 'A' Grade (3<sup>rd</sup> Cycle) by NAAC

## VIRUDHUNAGAR - 626 001 B.Sc. COMPUTER SCIENCE

(2020 - 2021 onwards)

Semester IV		Hours/Week	: 2
SEC 4	SOFTWARE ENGINEERING	Credits: 2	
Course Code		Internal	External
<b>20UCSS41</b>		40	60

#### **COURSE OUTCOMES**

On completion of the course, the students will be able to

CO1: describe the fundamental concepts of software engineering. [K1]

CO2: discuss the goals, user needs, project requirements, size, design, coding, testing and different models in the software development life cycle. [K2]

CO3: explore design, testing and management of software project. [K3]

CO4: apply Software Engineering design concepts and techniques for software project development. [K3]

CO5: compare software lifecycle model's extensions, design techniques, project estimation techniques. [K4]

#### **UNIT I**

**Introduction**: Evolution – Software Development Projects – Exploratory Style of Software – Emergence of Software Engineering.

**Software Life Cycle Models:** Few basic concepts – Waterfall Model and its Extensions. (6 Hours)

#### **UNIT II**

Software Project Management: Software Project Management Complexities – Responsibilities of a Software Project Manager – Project Planning – Metrics for Project Size Estimation – Project Estimation Techniques – Empirical Estimation Techniques – COCOMO-A Heuristic Estimation Technique – Halstead's Software Science-An Analytical Technique – Staffing Level Estimation – Scheduling – Organisation and Team Structures – Staffing.

#### UNIT III

**Requirements Analysis and Specification:** Requirements Gathering and Analysis – Software Requirements Specification – Formal System Specification. (6 Hours)

## **UNIT IV**

**Software Design:** Overview of the Design Process –Characterization of a Good Software Design– Cohesion and Coupling – Layered Arrangement of Modules – Approaches to Software Design. (6 Hours)

#### UNIT V

Coding and Testing: Coding – Code Review – Software Documentation – Testing –

Black-Box Testing – White-Box Testing – Debugging – Program Analysis Tools 
Integration Testing. (6 Hours)

## **SELF-STUDY: (Not included for Examination)**

Testing Object Oriented Programs, Smoke Testing – Pages: 432-439

#### **TEXT BOOK**

Rajib Mall (2014). Fundamentals of Software Engineering, 4<sup>th</sup> Edition, PHI Learning Private Ltd.. India.

UNIT	CHAPTER	SECTIONS
I	1,2	1.1 - 1.4, 2.1, 2.2
II	3	3.1 - 3.12
III	4	4.1 - 4.3
IV	5	5.1 - 5.5
${f v}$	10	10.1 - 10.10

#### **REFERENCE BOOKS**

- 1. Jawadekar (2004). Software Engineering, Tata McGraw-Hill book Company.
- 2. Roger S Pressman (2005). *Software Engineering a Practitioner's Approach*, 6<sup>th</sup> Edition, Tata McGraw-Hill book Company.

Course Code	PO1		PO2		PO3	PO4	PO5		PO6	PO7
20UCSS41	PSO	PSO	PSO	PSO	PSO 3	PSO	PSO	PSO	PSO	DSO 7
	1.a	1.b	2.a	2.b	1303	4	5.a	5.b	6	PSO 7
CO1	Н	-	M	-	-	-	L	L	-	-
CO2	Н	-	Н	L	M	M	L	M	-	-
CO3	Н	-	Н	M	M	M	L	M	-	-
CO4	Н	M	M	M	Н	Н	M	M	-	Н
CO5	Н	-	M	M	Н	Н	M	M	-	Н

Dr. G. Karthigai Lakshmi Mrs. P. Aruna Devi Heads of the Departments

Mrs.R.Sabitha Course Designer



(Belonging to Virudhunagar Hindu Nadars)
An Autonomous Institution Affiliated to Madurai Kamaraj University, Madurai
Re-accredited with 'A' Grade (3<sup>rd</sup> Cycle) by NAAC

#### VIRUDHUNAGAR - 626 001

#### **B.Sc. COMPUTER SCIENCE**

(2022 - 2023 onwards)

Semester IV		Hours/Week	: 2
SEC 4	SOFTWARE ENGINEERING	Credits: 2	
Course Code 20UCSS41N		Internal 40	External 60

#### **COURSE OUTCOMES**

On completion of the course, the students will be able to

CO1: describe the fundamental concepts of software engineering. [K1]

CO2: discuss the goals, user needs, project requirements, size, design, coding, testing and different models in the software development life cycle. [K2]

CO3: explore design, testing, documentation quality and managing software projects. [K3]

CO4: apply software engineering design concepts and techniques to software project development based on the software engineering ethics. [K3]

CO5: compare the software life cycle model extensions, software documentation types, design techniques and project estimation techniques. [K4]

#### **UNIT I**

Introduction: Evolution – Software Development Projects – Exploratory Style of
 Software – Emergence of Software Engineering. Software Life Cycle Models: Few basic
 concepts – Waterfall Model and its Extensions. (6 Hours)

#### **UNIT II**

Software Project Management: Software Project Management Complexities – Responsibilities of a Software Project Manager – Project Planning – Metrics for Project Size Estimation – COCOMO-A Heuristic Estimation Technique – Halstead's Software Science-An Analytical Technique – Scheduling – Organisation and Team Structures. Software Engineering Ethics – Overview - Software Engineering Ethical Activity – Software Engineering Ethical Principles (Materials will be provided). (6 Hours)

#### UNIT III

**Requirements Analysis and Specification:** Requirements Gathering and Analysis – Software Requirements Specification – Formal System Specification. (6 Hours)

#### **UNIT IV**

**Software Design:** Overview of the Design Process –Characterization of a Good Software Design– Cohesion and Coupling – Layered Arrangement of Modules – Approaches to Software Design. (6 Hours)

## **UNIT V**

Coding and Testing: Coding – Code Review – Software Documentation – Testing –

Black-Box Testing – White-Box Testing – Debugging - Integration Testing.

(6 Hours)

## **SELF-STUDY: (Not included for Examination)**

Testing Object Oriented Programs, Smoke Testing – Pages: 432-439

## TEXT BOOK

Rajib Mall (2014). Fundamentals of Software Engineering, 4<sup>th</sup> Edition, PHI Learning Private Ltd.. India.

UNIT	CHAPTER	SECTIONS
I	1,2	1.1 - 1.4, 2.1, 2.2
II	3	3.1 –3.4, 3.7 - 3.8, 3.10 - 3.11
III	4	4.1 - 4.3
IV	5	5.1 - 5.5
V	10	10.1 - 10.4, 10.6-10.8, 10.10

#### REFERENCE BOOKS

- 1. Jawadekar (2004). *Software Engineering*, Tata McGraw-Hill book Company, India.
- 2. Roger S Pressman (2010). *Software Engineering: A Practitioner's Approach*, 7<sup>th</sup> Edition, McGraw-Hill Higher Education.

Course Code	PO	PO1		PO2		PO4	PO5		PO6	PO7
20UCSS41N	PSO									
2000354111	1.a	1.b	2.a	2.b	3	4	5.a	5.b	6	7
CO1	Н	-	M	-	-	-	L	L	M	-
CO2	Н	-	Н	L	M	M	L	M	M	-
CO3	Н	-	Н	M	M	M	L	M	Н	-
CO4	Н	M	M	M	Н	Н	M	M	Н	Н
CO5	Н	-	M	M	Н	Н	M	M	Н	Н

Dr. G. Karthigai Lakshmi Mrs. P. Aruna Devi Heads of the Departments

Mrs. R. Sabitha Mrs. M.Sangeetha Alias Sheeba Course Designers



(Belonging to Virudhunagar Hindu Nadars)
An Autonomous Institution Affiliated to Madurai Kamaraj University, Madurai
Re-accredited with 'A' Grade (3<sup>rd</sup> Cycle) by NAAC

## VIRUDHUNAGAR - 626 001

#### **B.Sc. COMPUTER SCIENCE**

(2020 - 2021 onwards)

Semester IV		Hours/Week	: 1 T + 1P
SEC 5 Practical III	PYTHON PROGRAMMING LAB	Credits: 2	
Course Code		Internal	External
20UCSS41P		40	60

#### **COURSE OUTCOMES**

On completion of the course, the students will be able to

CO1: write Python programs for various control structures of Python. [K3]

CO2: draw flow chart and write programs for various program structures of Python. [K3]

CO3: demonstrate data representation using List, Tuple and GUI applications in Python. [K3]

CO4: print formatted output for various data types of Python and draw the output for GUI applications. [K3]

CO5: explore the uses of Python programs. [K4]

## Write Python Programs for the following

- 1. To check if the input number is odd or even.
- 2. To find the sum and mean of natural numbers up to n where n is provided by user while.
- 3. To calculate total marks, percentage and grade of a student. Marks obtained in each of the three subjects are to be input by the user. Assign grades according to the following criteria:
  - a. Grade A: Percentage >=80.
  - b. Grade B: Percentage>=70 and <80.
  - c. Grade C: Percentage>=60 and <70.
  - d. Grade D: Percentage>=40 and <60.
  - e. Grade E: Percentage<40.
- 4. To transpose a matrix using nested loop.
- 5. To implement following built-in string methods

lower(),upper(), isnumeric(), swapcase().

6. To implement following built-in string methods

- 7. To perform different set operations similar to Mathematics using the operators |, &, -, ^.
- 8. To manipulate list using following built-in methods

9. To manipulate a set using following built-in methods

```
difference( ), intersection( ), isdisjoint( ).
```

- 10. To manipulate a tuple using following keywords and built-in methods
  - a. Keywords in, del.
  - b. Methods len(), index(), count().
- 11. To manipulate a set using following built-in methods

- 12. To manipulate a dictionary using following keywords and built in methods
  - a. Keywords : in, del.
  - b. Methods : len(), pop(), clear(), values().
- 13. To devise a simple calculator that can add, subtract, multiply and divide using functions.
- 14. Using user-defined functions to find the area of rectangle, square, circle and triangle by accepting suitable input parameters from user.

## Write Visual Python Programs for the following

- 15. Menu-driven program to create 3D mathematical objects
  - i. curve
  - ii. sphere
  - iii. cone
  - iv. ring
  - v. cylinder
- 16. To read n integers and display them as a histogram.
- 17. To display sine, cosine, polynomial and exponential curves.
- 18. To plot a graph of people with pulse rate p vs. height h. The values of p and h are to be entered by the user.

# **WEB REFERENCE:**

http://www.glowscript.org/docs/GlowScriptDocs/index.html

Course Code	P	01	PO2		PO3	PO4	PO5		PO6	PO7
20UCSS41P	PSO 7									
	1.a	1.b	2.a	2.b	3	4	5.a	5.b	6	1307
CO1	Н	Н	L	L	M	M	M	L	L	-
CO2	Н	Н	M	L	M	M	M	L	L	-
CO3	Н	Н	M	M	M	M	Н	M	L	-
CO4	Н	Н	M	L	L	L	L	L	L	-
CO5	Н	Н	Н	Н	Н	Н	M	Н	Н	M

Dr. G. Karthigai Lakshmi Mrs. P. Aruna Devi Heads of the Departments

Dr.G.Karthigai Lakshmi Course Designer



(Belonging to Virudhunagar Hindu Nadars)
An Autonomous Institution Affiliated to Madurai Kamaraj University, Madurai
Re-accredited with 'A' Grade (3<sup>rd</sup> Cycle) by NAAC

# VIRUDHUNAGAR - 626 001

# B.Sc. COMPUTER SCIENCE (2022-23 onwards)

Semester IV		Hours/Week	: 1 T + 1 P
SEC 5 Practical III	PHP AND MYSQL LAB	Credits: 2	
Course Code 22UCSS41P		Internal 40	External 60

#### **COURSE OUTCOMES**

On completion of the course, the students will be able to

CO1: formulate the web pages that communicates information effectively to the user. [K3]

CO2: design the web page by identifying the proper tools and techniques. [K3]

CO3: develop the interactive and dynamic web page through the source code with the help of appropriate editor. [K3]

CO4: demonstrate the webpage using suitable browser for various real-time inputs. [K3]

CO5: examine the webpage for the necessary data validation and for web ethics.[K4]

## Write PHP Program for the following:

- 1. Design a webpage with various menu options.
- 2. Design a webpage with sidebars.
- 3. Design a website with slideshow.
- 4. Design a website with multiple frames.
- 5. Design a website to display form responses in another page.
- 6. Design a website to display form responses within the same page.
- 7. Store the current date and time in a COOKIE and display the information about the 'Last Visit'.
- 8. Store the number of visits on a web page in SESSION and to show it on the webpage.
- 9. Create table dynamically in a Database.

- 10. Insert, update and delete records into the table in Database.
- 11. Display entire information from a single table in Database.
- 12. Display selective information from more than one table in Database.
- 13. Apply join query in the Database.
- 14. Validate user login.
- 15. Upload image.
- 16. Import excel file contents into database.
- 17. Export data from database into excel format.
- 18. Export data from database into PDF format.
- 19. Design home page for department. (include social media icons in it)
- 20. Develop admin dashboard.

Course Code	PO1		PO2		PO3	PO4	PO5		PO6	PO7
22UCSS41P	PSO									
220033411	1.a	1.b	2.a	2.b	3	4	5.a	5.b	6	7
CO1	Н	Н	Н	Н	Н	M	M	Н	Н	Н
CO2	Н	Н	Н	Н	Н	M	M	Н	Н	M
CO3	M	M	M	L	M	-	-	-	M	M
CO4	L	L	M	L	L	-	-	-	L	-
CO5	Н	Н	Н	Н	Н	Н	M	Н	L	Н

Dr. G. Karthigai Lakshmi Mrs. P. Aruna Devi Heads of the Departments Dr. R. Barani Mrs. M. Sangeetha Alias Sheeba Course Designers



(Belonging to Virudhunagar Hindu Nadars)
An Autonomous Institution Affiliated to Madurai Kamaraj University, Madurai
Re-accredited with 'A' Grade (3<sup>rd</sup> Cycle) by NAAC

#### VIRUDHUNAGAR - 626 001

# B.Sc. COMPUTER SCIENCE (2020 - 2021 onwards)

Semester V	DATABASE MANAGEMENT SYSTEM CONCEPTS	Hours/Week: 5		
Core Course 6		Credits: 5		
Course Code 20UCSC51	CONCELLS	Internal 25	External 75	

#### **COURSE OUTCOMES**

On completion of the course, the students will be able to

- CO1: identify the need, features, architecture and concepts of database systems, database models and database definition. [K1]
- CO2: describe the principles of relational database design, transaction, concurrency control and recovery mechanism. [K2]
- CO3: demonstrate database design using E-R model and normalization techniques, database operations using relational algebra and SQL. [K3]
- CO4: examine the goodness of the database design using various Normal Forms, the effectiveness of various relational algebra operations using SQL and ACID properties of a transaction. [K4]
- CO5: appraise the concepts of database management systems to solve any real database application. [K5]

## UNIT I

Introduction: Database System Applications - Purpose of Database Systems - View of Data - Database Languages - Database Engine - Database and Application Architecture.

Introduction to the Relational Model: Structure of Relational Databases - Database Schema - Keys - Schema Diagrams - Relational Query Languages - The Relational Algebra.

(14 Hours)

#### **UNIT II**

Introduction to SQL: Overview of the SQL Query Language – SQL Data Definition
 Basic structure of SQL queries – Additional Basic Operations - Set Operations – NULL
 values – Aggregate Functions - Nested Subqueries – Modification of the Database.

(14 Hours)

#### **UNIT III**

**Database Design Using the E-R Model:** Overview of the design process - The Entity-Relationship Model - Complex Attributes - Mapping Cardinalities - Primary Key. **Relational Database Design:** Features of Good Relational Designs - Decomposition using Functional Dependencies - Normal Forms - Functional Dependency Theory - Atomic Domains and First Normal Form. (16 Hours)

#### **UNIT IV**

**Transactions:** Transaction Concept – A Simple Transaction Model – Storage Structure – Transaction Atomicity and Durability – Transaction Isolation – Serializability – Transaction Isolation and Atomicity. **Concurrency Control:** Lock based Protocols – Deadlock Handling - Timestamp Based Protocols- Validation Based Protocol. (16 Hours)

#### **UNIT V**

Recovery System: Failure Classification - Storage - Recovery and Atomicity - Recovery Algorithm. Database-System Architectures: Centralized Database Systems - Server System Architectures - Parallel Systems - Distributed Systems. (15 Hours)

#### **SELF-STUDY: (Not included for Examination)**

Database users and administrators – Pages: 24, 25

#### **TEXT BOOK**

Abraham Silberschatz, Henry F. Korth, Sudarshan, S. (2020). *Database System Concepts*, 7<sup>th</sup> Edition, McGraw Hill Education Private Limited, India.

UNIT	CHAPTER	SECTIONS
I	1	1.1-1.4, 1.6-1.7
	2	2.1-2.6
II	3	3.1-3.9
III	6	6.1-6.5
	7	7.1-7.4,7.8
IV	17	17.1-17.7
	18	18.1-18.2, 18.5-18.6
${f V}$	19	19.1 – 19.4
	20	20.2 - 20.5

## **REFERENCE BOOKS**

- 1. Dr. Rajiv Chopra (2016). *Database Management Systems (DBMS): A Practical Approach*, 5<sup>th</sup> Edition, S. Chand Publishing, India.
- 2. Ramez Elmasri, Shamkant B. Navathe (2016). *Fundamentals of Database Systems*, 7<sup>th</sup> Edition, Pearson Education Pvt. Ltd, India.

Course Code	PC	)1	PO2		PO3	PO4	PC	PO5		PO7
20UCSC51	PSO									
200CSC31	1.a	1.b	2.a	2.b	3	4	5.a	5.b	6	7
CO1	M	L	Н	L	L	L	M	M	L	-
CO2	M	Н	Н	L	M	M	M	Н	L	_
CO3	Н	Н	M	M	Н	M	Н	M	L	-
CO4	Н	M	M	M	L	Н	Н	Н	M	_
CO5	Н	Н	M	Н	Н	Н	Н	Н	M	L

Dr. G. Karthigai Lakshmi Mrs. P. Aruna Devi Heads of the Departments Dr. R. Barani Ms. A. Dhivya Course Designers



(Belonging to Virudhunagar Hindu Nadars)
An Autonomous Institution Affiliated to Madurai Kamaraj University, Madurai
Re-accredited with 'A' Grade (3<sup>rd</sup> Cycle) by NAAC

## VIRUDHUNAGAR - 626 001

# B.Sc. COMPUTER SCIENCE (2023 - 2024 onwards)

Semester V	DATABASE MANAGEMENT SYSTEM CONCEPTS	Hours/Week: 5		
Core Course 6		Cred	lits: 5	
Course Code 20UCSC51N	CONCELLS	Internal 25	External 75	

#### **COURSE OUTCOMES**

On completion of the course, the students will be able to

- CO1: identify the need, features, architecture and concepts of database systems, database models and database definition. [K1]
- CO2: describe the principles of relational database design, transaction, concurrency control recovery mechanism and data ethics through authorization. [K2]
- CO3: demonstrate database design using E-R model and normalization techniques, database operations using relational algebra and SQL. [K3]
- CO4: examine the goodness of the database design using various Normal Forms, the effectiveness of various relational algebra operations using SQL and ACID properties of a transaction. [K4]
- CO5: appraise the concepts of database management systems to solve any real database application. [K5]

#### **UNIT I**

Introduction: Database System Applications - Purpose of Database Systems - View of Data - Database Languages - Database Design - Database Engine - Database and Application Architecture - Database User and Administrators. Introduction to the Relational Model: Structure of Relational Databases - Database Schema - Keys - Schema Diagrams - Relational Query Languages - The Relational Algebra. (14 Hours)

#### **UNIT II**

Introduction to SQL: Overview of the SQL Query Language – SQL Data Definition
 Basic structure of SQL queries – Additional Basic Operations - Set Operations – NULL
 values – Aggregate Functions - Nested Subqueries – Modification of the Database.

(14 Hours)

#### UNIT III

Intermediate SQL: Join Expressions – Views – Transactions – Integrity Constraints – Authorization. Advanced SQL: Functions and Procedures – Triggers – Recursive Queries – Advanced Aggregation Features. (14 Hours)

# **UNIT IV**

Database Design Using the E-R Model: Overview of the design process - The Entity-Relationship Model - Complex Attributes - Mapping Cardinalities - Primary Key.

Relational Database Design: Features of Good Relational Designs - Decomposition using Functional Dependencies - Normal Forms - Functional Dependency Theory - Atomic Domains and First Normal Form. (16 Hours)

#### **UNIT V**

**Transactions:** Transaction Concept – A Simple Transaction Model – Storage Structure – Transaction Atomicity and Durability – Transaction Isolation – Serializability – Transaction Isolation and Atomicity. **Concurrency Control:** Lock based Protocols – Deadlock Handling - Timestamp Based Protocols. **Recovery System:** Failure Classification - Storage - Recovery and Atomicity – Recovery Algorithm. (17 Hours)

## **SELF-STUDY: (Not included for Examination)**

**Database-System Architectures** – Parallel Systems, Cloud-Based Services

## **TEXT BOOK**

Abraham Silberschatz, Henry F. Korth, Sudarshan, S. (2020). *Database System Concepts*, 7<sup>th</sup> Edition, McGraw Hill Education Private Limited, India.

UNIT	CHAPTER	SECTIONS
I	1	1.1-1.8
	2	2.1-2.6
II	3	3.1-3.9
III	4	4.1-4.5
	5	5.2-5.5
IV	6	6.1-6.5
	7	7.1,7.2,7.3,7.8,7.4
${f V}$	17	<b>17.1</b> – <b>17.7</b>
	18	18.1,18.2,18.5
	19	19.1-19.4

## **REFERENCE BOOKS**

- 1. Dr. Rajiv Chopra (2016). *Database Management Systems (DBMS): A Practical Approach*, 5<sup>th</sup> Edition, S. Chand Publishing, India.
- 2. Ramez Elmasri, Shamkant B. Navathe (2016). *Fundamentals of Database Systems*, 7<sup>th</sup> Edition, Pearson Education Pvt. Ltd, India.

Course Code	P	PO1		PO2		PO4	PO5		PO6	PO7
20UCSC51N	PSO									
200CSC31N	1.a	1.b	2.a	2.b	3	4	5.a	5.b	6	7
CO1	M	L	Н	L	L	L	M	M	M	-
CO2	M	Н	Н	L	M	M	M	Н	M	M
CO3	Н	Н	M	M	Н	M	Н	M	M	-
CO4	Н	M	M	M	L	Н	Н	Н	L	-
CO5	Н	Н	M	Н	Н	Н	Н	Н	L	L

Dr. G. Karthigai Lakshmi Mrs. P. Aruna Devi Heads of the Departments Dr. R. Barani Mrs. R.Sabitha Course Designers



(Belonging to Virudhunagar Hindu Nadars)

An Autonomous Institution Affiliated to Madurai Kamaraj University, Madurai

Re-accredited with 'A' Grade (3<sup>rd</sup> Cycle) by NAAC

#### VIRUDHUNAGAR - 626 001

# B.Sc. COMPUTER SCIENCE (2020 - 21 onwards)

Semester V		Hours/Week: 5	
Core Course 7	COMPUTER ALGORITHMS	Credits: 5	
Course Code 20UCSC52		Internal 25	External 75

## **COURSE OUTCOMES**

On completion of the course, the students will be able to

CO1: discuss various algorithmic design techniques. [K1]

CO2: describe the concepts of asymptotic analysis of algorithms, Divide and Conquer,
Greedy Approach, Dynamic Programming and Backtracking techniques. [K2]

CO3: solve the problems like sorting, searching, finding shortest paths, constructing Minimum Spanning Tree and n-Queens with suitable algorithms. [K3]

CO4: analyse the complexity of algorithms using asymptotic analysis and compare algorithms used in solving similar problems. [K4]

CO5: select an appropriate technique and procedure for solving a given problem in an efficient manner. [K5]

## UNIT I

**Algorithms: Efficiency, Analysis and Order:** Algorithms – The Importance of Developing Efficient Algorithms: Sequential Search versus Binary Search – The Fibonacci Sequence – Analysis of Algorithms: Complexity Analysis – Order: An Intuitive Introduction to Order. (13 Hours)

#### **UNIT II**

**Divide and Conquer:** Introduction – Binary Search – Merge sort – The Divide-and-Conquer Approach – Quicksort (Partition Exchange Sort) – Arithmetic with Large Numbers.

(14 Hours)

#### UNIT III

The Greedy Approach (Lemma and Theorems are not included): Introduction – Minimum Spanning Trees: Prim's Algorithm – Kruskal's Algorithm – Comparing Prim's Algorithm with Kruskal's Algorithm – Final Discussion – Dijkstra's Algorithm for Single Source Shortest Paths – Scheduling: Minimizing Total Time in the System – Scheduling with Deadlines – Huffman Code: Prefix Codes – Huffman's Algorithms. (16 Hours)

#### **UNIT IV**

**Dynamic Programming:** Introduction – The Binomial Coefficient – Floyd's Algorithm for Shortest Paths – Dynamic Programming and Optimization Problems – Optimal Binary Search Trees – The Travelling Salesperson Problem. (16 Hours)

## **UNIT V**

Backtracking: Introduction – The Backtracking Technique – The n-Queens Problem
The Sum-of- Subsets Problem – Graph Coloring – The Hamiltonian Circuits Problem.

(16 Hours)

## **SELF-STUDY: (Not included for Examination)**

Chained Matrix Multiplication (Pages: 107 - 116)

## **TEXT BOOK**

Richard Neapolitan & Kumarss Naimipour (2008). *Foundations of Algorithms Using C++ Pseudocode*. 3<sup>rd</sup> Edition. Jones and Bartlett Publishers, Inc, Sudbury, MA, United States.

UNIT	CHAPTER	SECTIONS
I	1	1.1 – 1.2, 1.3.1, 1.4.1
II	2	2.1 - 2.4, 2.6
III	4	4.1 - 4.4
IV	3	3.1 - 3.3, 3.5, 3.6
$\mathbf{V}$	5	5.1, 5.2, 5.4 - 5.6

#### **REFERENCE BOOKS**

- 1. Ellis Horowitz, Sartaj Sahni & Sanguthevar Rajasekaran (2005). *Fundamentals of Computer Algorithms*. Galgotia Publications, India.
- 2. Clifford Stein, Thomas H. Cormen, Charles E. Leiserson & Ronald L.Rivest (2006). *Introduction to Algorithms*. Prentice Hall, India.

Course Code	PO1		PO2		PO3	PO4	PO5		PO6	PO7
20UCSC52	PSO									
	1.a	1.b	2.a	2.b	3	4	5.a	5.b	6	7
CO1	M	-	M	M	-	-	M	-	-	-
CO2	M	L	Н	Н	-	-	Н	-	-	-
CO3	Н	Н	Н	Н	Н	-	Н	L	L	-
CO4	Н	Н	Н	Н	Н	Н	Н	-	-	-
CO5	Н	Н	-	-	L	Н	M	_	-	-

Dr. G. Karthigai Lakshmi Mrs. P. Aruna Devi Heads of the Departments Mrs. K.Annbuselvi Mrs. S. Veni Course Designers



(Belonging to Virudhunagar Hindu Nadars)
An Autonomous Institution Affiliated to Madurai Kamaraj University, Madurai
Re-accredited with 'A' Grade (3<sup>rd</sup> Cycle) by NAAC

## VIRUDHUNAGAR - 626 001

# B.Sc. COMPUTER SCIENCE (2020 - 21 onwards)

Semester V		Hours/Week	:: 5
Core Course 8	COMPUTER NETWORKS	Credits: 5	
Course Code 20UCSC53		Internal 25	External 75

#### **COURSE OUTCOMES**

On completion of the course, the students will be able to

- CO1: describe the Computer Network basics, architecture, functions and protocols of layers of ISO/OSI Reference Model. [K1]
- CO2: discuss the architecture of Computer Network, design issues, services, applications and protocols of layers. [K2]
- CO3: choose appropriate media for data transmission, routing algorithms, error handling methods and protocols for data transmission. [K3]
- CO4: compare connectionless and connection oriented service, design issues, protocols and services of layers, routing algorithms and compression techniques. [K4]
- CO5: evaluate error correction, error detection, framing methods, the importance of routing algorithms and domain name system. [K5]

#### **UNIT I**

**Introduction:** Uses of Computer Networks – Network Hardware – Network Software **Reference Models:** The OSI Reference Model – The TCP/IP Reference Model. (14 Hours)

#### **UNIT II**

The Physical Layer: Guided Transmission Media – Wireless Transmission. The

Data Link Layer: Data Link Layer Design Issues – Error Detection and Correction –

Elementary Data Link Protocols - **Sliding Window Protocols**: A One-Bit Sliding Window Protocol. (16 Hours)

#### **UNIT III**

The Medium Access Control Sublayer: The Channel Allocation Problem- Multiple Access Protocols: ALOHA – Carrier Sense Multiple Access Protocols – Collision-Free Protocols. The Network Layer: Network Layer Design Issues – Routing Algorithms: The Optimality Principle – Shortest Path Routing – Flooding – Hierarchical Routing – Broadcast Routing. (14 Hours)

## **UNIT IV**

The Transport Layer: The Transport Service: Services provided to the Upper Layers – Transport Service Primitives – Elements of Transport Protocols. The Application layer: DNS. (14 Hours)

#### **UNIT V**

The Application Layer: Electronic Mail: Architecture and Services – The User Agent – Message Transfer – Final Delivery - The World Wide Web: Architectural Overview- Streaming Audio and Video: Digital Audio – Audio Compression - Digital Video – Video Compression (JPEG Standard Only) – Streaming Live Media. (17 Hours)

## **SELF-STUDY: (Not included for Examination)**

Cyber Law in India (Material will be provided)

#### **TEXT BOOK**

Andrew S.Tanenbaum & David J. Wetherall (2016). *Computer Networks*, 5<sup>th</sup> Edition, Pearson India Education Services Pvt. Ltd.

UNIT	CHAPTER	PAGES
I	1	3-48
II	2	95 – 116
	3	193 – 232
III	4	257 – 273
	5	355 – 370, 378 - 382
IV	6	495 – 500, 507 - 530
	7	611 – 623
$\mathbf{V}$	7	623 -662, 697 - 709,
		721- 724

## REFERENCE BOOKS

- 1. Forouzan (2003). *Data Communications and Networking*, 2<sup>nd</sup> Edition, Tata McGraw Hill.
- 2. William Stallings (2003). *Data and Computer Communications*, 8<sup>th</sup> Edition, Pearson Education.

Carras Cada	PO1		PO2		PO3	PO4	PO5		PO6	PO7
Course Code 20UCSC53	PSO									
20005033	1.a	1.b	2.a	2.b	3	4	5.a	5.b	6	7
CO1	M	L	M	-	L	-	M	-	_	-
CO2	Н	L	M	L	L	M	M	M	_	-
CO3	Н	L	M	L	M	M	M	M	_	-
CO4	Н	M	M	L	M	Н	M	M	_	-
CO5	Н	M	M	L	M	Н	M	M	-	-

Dr. G. Karthigai Lakshmi Mrs. P. Aruna Devi Heads of the Departments Dr. M.Chamundeeswari Mrs.R.Sabitha Course Designers



(Belonging to Virudhunagar Hindu Nadars)

An Autonomous Institution Affiliated to Madurai Kamaraj University, Madurai

Re-accredited with 'A' Grade (3<sup>rd</sup> Cycle) by NAAC

## VIRUDHUNAGAR - 626 001

## B.Sc. COMPUTER SCIENCE (2023 - 24 onwards)

Semester V		Hours/Week	:: 5
Core Course 8	COMPUTER NETWORKS	Credits: 5	
Course Code 20UCSC53N		Internal 25	External 75

#### **COURSE OUTCOMES**

On completion of the course, the students will be able to

- CO1: describe the Computer Network basics, architecture, functions and protocols of layers of ISO/OSI Reference Model. [K1]
- CO2: discuss the architecture of Computer Network, design issues, services, applications and protocols of layers. [K2]
- CO3: choose appropriate media for data transmission, routing algorithms, error handling methods, protocols for data transmission and prevent from cyber-attacks. [K3]
- CO4: compare connectionless and connection oriented service, design issues, protocols and services of layers, routing algorithms and compression techniques. [K4]
- CO5: evaluate error correction, error detection, framing methods, the importance of routing algorithms and domain name system. [K5]

#### **UNIT I**

Introduction: Computer Networks – Types of Network Connection - Network

Devices – Network Topologies – Types of Networks – Uses of Computer Networks 
Network Models: OSI Model – TCP/IP Model. (14 Hours)

#### UNIT II

The Physical Layer: Guided Transmission Media – Wireless Transmission – The Electromagnetic Spectrum – Radio Transmission – Microwave Transmission. The Data Link Layer: Data Link Layer Design Issues – Error Detection and Correction – Elementary Data Link Protocols - Sliding Window Protocols: A One-Bit Sliding Window Protocol.

(16 Hours)

## **UNIT III**

The Medium Access Control Sublayer: The Channel Allocation Problem- Multiple Access Protocols: ALOHA – Carrier Sense Multiple Access Protocols – Collision –Free Protocols. The Network Layer: Network Layer Design Issues – Routing Algorithms: The Optimality Principle – Shortest Path Routing – Flooding – Hierarchical Routing – Broadcast Routing. (14 Hours)

#### **UNIT IV**

The Transport Layer: The Transport Service: Services provided to the Upper Layers – Transport Service Primitives – Elements of Transport Protocols - Addressing – Connection Establishment using Three-way Handshake – Connection Release using Three-way Handshake – Error Control and Flow Control – Multiplexing – Crash Recovery. The Application layer: DNS. (14 Hours)

#### **UNIT V**

The Application Layer: Electronic Mail: Architecture and Services – The User Agent – Message Transfer – Final Delivery – The World Wide Web: Architectural Overview – Streaming Audio and Video: Digital Video–Video Compression (JPEG Standard Only) – Streaming Live Media. Cyber Crimes: Types of Cyber Crimes – Preventive Measures (17 Hours)

## **SELF-STUDY: (Not included for Examination)**

Cyber Law in India, Basics of Cyber Security and Blockchain Technology (Material will be provided)

#### TEXT BOOK

Andrew S. Tanenbaum, David J. Wetherall (2016). *Computer Networks*, 5<sup>th</sup> Edition, Pearson India Education Services Pvt. Ltd.

UNIT	CHAPTER	PAGES
I	Material will be	e provided
II	2	95 – 111
	3	193 – 232
III	4	257 – 273
	5	355 – 370, 378 -382
IV	6	495 – 500, 507 –512, 516 – 517,
		520 - 530
	7	611 – 623
V	7	623 –662, 704 – 709,
		721-724

Cyber Crimes Material will be provided

## REFERENCE BOOKS

- 3. Forouzan (2003). *Data Communications and Networking*, 2<sup>nd</sup> Edition, Tata McGraw Hill.
- 4. William Stallings (2003). *Data and Computer Communications*, 8<sup>th</sup> Edition, Pearson Education.

Course Code	PO	PO1 PO2		2	PO3	PO4	PO	O5	PO6	PO7
20UCSC53N	PSO 1.a	PSO 1.b	PSO 2.a	PSO 2.b	PSO 3	PSO 4	PSO 5.a	PSO 5.b	PSO 6	PSO 7
CO1	M	L	M	-	L	-	M	-	-	-
CO2	Н	L	M	L	L	M	M	M	-	-
CO3	Н	L	M	L	M	M	M	M	-	Н
CO4	Н	M	M	L	M	Н	M	M	-	-
CO5	Н	M	M	L	M	Н	M	M	-	-

Dr. G. Karthigai Lakshmi Mrs. P. Aruna Devi Heads of the Departments Dr. M.Chamundeeswari Ms.A.Dhivya Course Designers



(Belonging to Virudhunagar Hindu Nadars)
An Autonomous Institution Affiliated to Madurai Kamaraj University, Madurai
Re-accredited with 'A' Grade (3<sup>rd</sup> Cycle) by NAAC

## VIRUDHUNAGAR - 626 001

#### **B.Sc. COMPUTER SCIENCE**

(2020-21 onwards)

Semester V		Hours/Weel	x: 5
Core Course Practical V	DATABASE MANAGEMENT SYSTEMS	Credits: 2	
Course Code	LAB	Internal	External
20UCSC51P		40	60

#### **COURSE OUTCOMES**

On completion of the course, the students will be able to

- CO1: write SQL statements to create and manipulate tables using DDL and DML and display using DQL statements. [K3]
- CO2: write PL/SQL programs using functions, procedures, Exceptions, cursors and Triggers and user-interactive programs using any script language. [K3]
- CO3: enter and execute programs for different database and interactive user inputs. [K3]
- CO4: generate the results and prepare the output in the required format. [K3]
- CO5: examine the results of database query statements in various environments such as Command prompt, admin window and user-interactive programs. [K4]

## **SQL**

- 1. Create and manipulate the Employee pay details using DDL and DML commands.
- 2. Perform string operations using built-in function.
- 3. Manipulate students mark details using aggregate functions.
- 4. Apply nested queries on employee details.
- 5. Use group by having clause.

## PL/SQL

- 6. Program using 7 string functions.
- 7. Program using 5 date functions.
- 8. Calculate the student grade using case statement.
- 9. Print the number of products whose price between 0 to Rs. 50, Rs. 51 to Rs. 100, Rs 101 to Rs. 150 and Rs. 151 to Rs. 200.
- 10. Handle user-defined Exception for Inventory details.
- 11. Use built-in exception for Bank details.
- 12. Update the Employee's salary using implicit cursor.
- 13. Find highest salary of an Employee using explicit cursor.
- 14. Calculate Simple and Compound Interest using function.
- 15. Generation of a trigger after every insertion and deletion.
- 16. Prepare EB-Bill using procedure.
- 17. Calculate Employee's netpay using package.

## Forms and Report Generation using VB.Net

- 18. Design a Form for student database and generate report.
- 19. Design a Form for the employee details and generate report.
- 20. Create email account after validating personal details using validation control.
- 21. Display Department profile using Master page.

Course Code	PC	)1	PO	2	PO3	PO4	PO	O5	PO6	PO7
20UCSC51P	PSO									
20003031F	1.a	1.b	2.a	2.b	3	4	5.a	5.b	6	7
CO1	Н	Н	L	M	Н	M	M	L	L	M
CO2	Н	Н	M	M	Н	M	M	M	L	L
CO3	L	Н	L	L	L	L	L	L	L	-
CO4	L	L	Н	L	L	L	L	L	L	-
CO5	Н	Н	Н	M	Н	Н	M	Н	L	-

Dr. G. Karthigai Lakshmi Mrs. P. Aruna Devi Heads of the Departments Dr. R. Barani Ms. A. Dhivya Course Designers



(Belonging to Virudhunagar Hindu Nadars)

An Autonomous Institution Affiliated to Madurai Kamaraj University, Madurai

Re-accredited with 'A' Grade (3<sup>rd</sup> Cycle) by NAAC

## VIRUDHUNAGAR - 626 001

## B.Sc. COMPUTER SCIENCE (2020 - 21 onwards)

Semester V		Hours/Week	:: 4
DSEC 1	INTRODUCTION TO MATLAB AND DIGITAL IMAGE PROCESSING	Credits: 4	
Course Code 20UCSE51	DIGITAL IMAGE I ROCESSING	Internal 25	External 75

#### **COURSE OUTCOMES**

On completion of the course, the students will be able to

- CO1: outline the MATLAB window, multi-dimensional data, operators and control structures, handling of files, functions and image processing using MATLAB. [K1]
- CO2: describe arrays, matrices, 2D plots, the representation and manipulation of images in MATLAB. [K2]
- CO3: manipulate the data using scripts, built-in and user-defined functions and to improve the images using filtering techniques. [K3]
- CO4: discriminate different types of plots and the outputs obtained from enhancement and edge-detection methods for colour and grey images. [K4]
- CO5: determine the appropriate plot to visualize data and the methods to filter and enhance the image. [K5]

## **UNIT I**

Starting with MATLAB: Starting MATLAB, MATLAB Windows – Working in the Command Window – Arithmetic Operations with scalars – Display formats – Elementary Math Built-in Functions – Defining scalar variables – Script files. Creating Arrays: Creating a One-Dimensional array – Creating a Two-Dimensional array – The transpose operator – Array addressing – Using a colon: In addressing arrays – Adding elements to existing variables – Deleting elements – Built-in functions for handling arrays – Strings and strings as variables – Mathematical Operations with Arrays: Addition and subtraction – Array multiplication – Array division – Element-by-Element operations – Using arrays in

MATLAB - Built-in Math functions – Built-in Functions for analysing arrays – Generation of Random Numbers. (12 Hours)

#### **UNIT II**

Using Script Files and Managing Data: The MATLAB Workspace and the Workspace Window – Input to a script file – Output Commands – The save and load commands – Importing and exporting data. **Two-Dimensional Plots:** The Plot command – The fplot command – Plotting multiple graphs in the same plot – Formatting a plot – Plots with Logarithmic axes – Plots with error bars – Plots with special graphics – Histograms – Polar plots – Plotting using the plots Toolstrip. (12 Hours)

#### UNIT III

Programming in MATLAB: Relational and logical operators — Conditional Statements — The Switch-case statement — Loops — Nested loops and nested conditional statements — The break and continue commands. User-Defined Functions and Function Files: Creating a function file — Structure of a function file — Local and Global variables — Saving a function file — Using a user-defined function — Examples of simple user-defined functions — Comparison between script files and function files — Anonymous functions — Function functions — Subfunctions — nested functions. (12 Hours)

#### **UNIT IV**

**Representation:** Image definition – Resolution and Quantization – Image formats – Colour spaces – Images in MATLAB - Formation: Image formation – The Mathematics of image formation – The Engineering of image formation. (12 Hours)

## UNIT V

**Pixels:** Pixel definition – Operations upon pixels – Point-based operations on images – Pixel distributions: Histograms - **Enhancement:** Need for enhancement – Pixel neighbourhoods – Filter kernels and the mechanics of linear filtering – Filtering for noise removal – Filtering for Edge detection – Edge enhancement. (12 Hours)

## **SELF-STUDY: (Not included for Examination)**

Two-Dimensional Plots: Putting multiple plots on the same page, Multiple figure windows (Text Book: 1, Section: 5.10, 5.11)

## **TEXT BOOKS**

- 1. Amos Gilat (2017). MATLAB: An Introduction with Applications, 6th Edition, Wiley.
- 2. Chris Solomon, Toby Breckon (2011). Fundamentals of Digital Image Processing: A Practical Approach with Examples in MATLAB, Wiley.

UNIT	TEXT BOOK	CHAPTER	SECTIONS
I	1	1	1.1–1.6, 1.8
		2	2.1 – 2.2, 2.4 - 2.10
		3	3.1-3.7
II	1	4	4.1–4.5
		5	5.1–5.9, 5.12
III	1	6	6.1 –6.6
		7	7.1 –7.11
IV	2	1	1.1 – 1.5
		2	2.1-2.3
$\mathbf{V}$	2	3	3.1–3.4
		4	4.1–4.6

## **REFERENCE BOOKS**

- 1. Rudra Pratap (2001). *Getting Started with MATLAB: A Quick Introduction for Scientists and Engineers*, Oxford University Press, New York.
- 2. Brian R. Hunt, Ronald L. Lipsman, Jonathan M. Rosenberg, with Kevin R. Coombes, John E. Osborn, and Garrett J. Stuck (2014). *A Guide to MATLAB for Beginners and Experienced Users*, 3<sup>rd</sup> Edition, Cambridge University Press, New York.
- 3. Poornima Thangam I (2014). *Digital Image Processing*, Charulatha Publications, Chennai.
- 4. Rafael C. Gonzalez & Richard E. Woods (2018). *Digital Image Processing*, 4<sup>th</sup> Edition Pearson Education Limited.

Course Code	P	O1	PC	)2	PO3	PO4	PO	5	PO6	PO7
20UCSE51	PSO									
200CSE31	1.a	1.b	2.a	2.b	3	4	5.a	5.b	6	7
CO1	Н	M	L	L	M	L	L	M	-	-
CO2	Н	Н	L	M	M	M	L	Н	-	-
CO3	Н	M	M	Н	Н	Н	M	Н	-	-
CO4	Н	Н	M	Н	Н	Н	M	Н	L	L
CO5	Н	L	L	Н	Н	Н	M	Н	L	L

Dr. G. Karthigai Lakshmi Mrs.P.Aruna Devi Heads of the Departments Dr. R.Barani Mrs.V.Subhasini Course Designers



(Belonging to Virudhunagar Hindu Nadars)

An Autonomous Institution Affiliated to Madurai Kamaraj University, Madurai

Re-accredited with 'A' Grade (3<sup>rd</sup> Cycle) by NAAC

## VIRUDHUNAGAR - 626 001

## B.Sc. COMPUTER SCIENCE (2023 - 2024 onwards)

Semester V		Hours/Week	<b>::</b> 4
DSEC 1	INTRODUCTION TO MATLAB AND DIGITAL IMAGE PROCESSING	Credits: 4	
Course Code 20UCSE51N	DIGITAL IMAGE I ROCESSING	Internal 25	External 75
200CSESIN		23	13

#### **COURSE OUTCOMES**

On completion of the course, the students will be able to

- CO1: outline the MATLAB window, multi-dimensional data, operators and control structures, handling of files, functions and image processing using MATLAB. [K1]
- CO2: describe arrays, matrices and 2D plots in MATLAB, the acquisition of images and representation of images in MATLAB. [K2]
- CO3: manipulate the data using scripts, built-in and user-defined functions in MATLAB and to apply various filtering techniques on images. [K3]
- CO4: discriminate different types of plots in MATLAB and various image file formats and arithmetic and logical image processing operations. [K4]
- CO5: determine the appropriate plot to visualize data and suitable methods to enhance quality of an image. [K5]

#### **UNIT I**

Starting with MATLAB: Starting MATLAB, MATLAB Windows – Working in the Command Window – Arithmetic Operations with scalars – Display formats – Elementary Math Built-in Functions – Defining scalar variables – Script files. Creating Arrays: Creating a One-Dimensional array – Creating a Two-Dimensional array – The transpose operator – Array addressing – Using a colon: In addressing arrays – Adding elements to existing variables – Deleting elements – Built-in functions for handling arrays – Strings and strings as variables – Mathematical Operations with Arrays: Addition and subtraction – Array multiplication – Array division – Element-by-Element operations – Using arrays in

MATLAB - Built-in Math functions – Built-in Functions for analysing arrays – Generation of Random Numbers. (12 Hours)

#### **UNIT II**

Using Script Files and Managing Data: The MATLAB Workspace and the Workspace Window – Input to a script file – Output Commands – The save and load commands – Importing and exporting data. **Two-Dimensional Plots:** The Plot command – The fplot command – Plotting multiple graphs in the same plot – Formatting a plot – Plots with Logarithmic axes – Plots with error bars – Plots with special graphics – Histograms – Polar plots. (12 Hours)

#### **UNIT III**

Programming in MATLAB: Relational and logical operators — Conditional Statements — The Switch-case statement — Loops — Nested loops and nested conditional statements — The break and continue commands. User-Defined Functions and Function Files: Creating a function file — Structure of a function file — Local and Global variables — Saving a function file — Using a user-defined function — Examples of simple user-defined functions — Comparison between script files and function files — Anonymous functions — Function functions — Subfunctions — nested functions. (12 Hours)

#### **UNIT IV**

Introduction to Image Processing: Overview of Image Processing – Nature of Image Processing – Image Processing and Related Fields – Digital Image Representation – Types of Images – Digital Image Processing Operations – Fundamental Steps in Image Processing – Image Processing Applications. Digital Imaging System: Physical Aspects of Image Acquisition – Biological Aspects of Image Acquisition: Properties of Human Visual System, Monochrome and Colour Image Models – Sampling and Quantization – Image Storage and File Formats. (12 Hours)

#### **UNIT V**

**Digital Image Processing Operations:** Basic Relationships and Distance Metrics – Classification of Image Processing Operations: Arithmetic Operations – Logical Operations. **Image Enhancement:** Image Enhancement in Spatial Domain – Histogram-based Techniques: Histogram Equalization – Spatial Filtering Concepts – Image Smoothing Spatial Filters – Image Sharpening Spatial Filters. (12 Hours)

## **SELF-STUDY: (Not included for Examination)**

Convolution and Correlation operations (Text Book: 2, Section: 3.2.7)

## **TEXT BOOKS**

- 1. Amos Gilat (2017). MATLAB: An Introduction with Applications, 6th Edition, Wiley.
- 2. S.Sridhar (2016). *Digital Image Processing*, 2<sup>nd</sup> Edition, Oxford University Press.

UNIT	TEXT BOOK	CHAPTER	SECTIONS
I	1	1	1.1–1.6, 1.8
		2	2.1 – 2.2, 2.4 - 2.10
		3	3.1-3.7
II	1	4	4.1–4.5
		5	5.1-5.9
III	1	6	6.1 –6.6
		7	7.1 –7.11
IV	2	1	1.1 – 1.8
		2	2.2, 2.3.2, 2.3.3, 2.5, 2.8
$\mathbf{V}$	2	3	3.1, 3.2.1, 3.2.2
		5	5.3, 5.4.3, 5.5-5.7

#### REFERENCE BOOKS

- 1. Chris Solomon, Toby Breckon (2011). Fundamentals of Digital Image Processing: A Practical Approach with Examples in MATLAB, Wiley.
- 2. Rudra Pratap (2001). *Getting Started with MATLAB: A Quick Introduction for Scientists and Engineers*, Oxford University Press, New York.
- 3. Brian R. Hunt, Ronald L. Lipsman, Jonathan M. Rosenberg, with Kevin R. Coombes, John E. Osborn, Garrett J. Stuck (2014). *A Guide to MATLAB for Beginners and Experienced Users*, 3<sup>rd</sup> Edition, Cambridge University Press, New York.
- 4. Poornima Thangam, I. (2014). *Digital Image Processing*, Charulatha Publications, Chennai.
- 5. Rafael C. Gonzalez, Richard E. Woods (2018). *Digital Image Processing*, 4<sup>th</sup> Edition, Pearson Education Limited.

Course Code	P	O1	PC	)2	PO3	PO4	PO	5	PO6	PO7
20UCSE51N	PSO									
200CSE31N	1.a	1.b	2.a	2.b	3	4	5.a	5.b	6	7
CO1	Н	M	L	L	M	L	L	M	-	-
CO2	Н	Н	L	M	M	M	L	Н	-	-
CO3	Н	M	M	Н	Н	Н	M	Н	-	-
CO4	Н	Н	M	Н	Н	Н	M	Н	L	L
CO5	Н	L	L	Н	Н	Н	M	Н	L	L

Dr. G. Karthigai Lakshmi Mrs. P. Aruna Devi Heads of the Departments

Dr. R. Barani Mrs. S. Veni Course Designers



(Belonging to Virudhunagar Hindu Nadars)
An Autonomous Institution Affiliated to Madurai Kamaraj University, Madurai
Re-accredited with 'A' Grade (3<sup>rd</sup> Cycle) by NAAC

## VIRUDHUNAGAR - 626 001

#### **B.Sc. COMPUTER SCIENCE**

(2020 - 21 onwards)

Semester V		Hours/Weel	k: 4
DSEC 1	ASP.NET PROGRAMMING	Credits: 4	
Course Code 20UCSE52		Internal 25	External 75

#### **COURSE OUTCOMES**

On completion of the course, the students will be able to

- CO1: describe .NET framework, visual studio, web forms and controls, data access, data binding, XML concepts, Master page creation and Site Map. [K1]
- CO2: discuss ASP.NET code behind web form, web controls and data controls, ADO Data access, Master page and Site Map. [K2]
- CO3: determine the controls to be used, ADO.NET connection with SQL and method of accessing data in ASP.NET programs. [K3]
- CO4: examine ASP.NET controls, interaction between ASP.NET and XML, SQL statements to create and manipulate the database. [K4]
- CO5: choose appropriate validation controls, SQL statements and XML data file to build dynamic web applications. [K5]

## **UNIT I**

Introduction to ASP.NET 2.0: A Little Bit of History –The Goals of ASP.NET 2.0 – Additional New Features of ASP.NET2.0 – New IDE for building ASP.NET 2.0 Pages.-Visual Studio 2005: The Document Window –The Toolbox –The Solution Explorer –The Server Explorer – The Properties Window – Lost Windows – Other Common Visual Studio Activities- Changes to ASP.NET 1.0 Controls: Label Server Control – Button, LinkButton, and ImageButton Server Controls – DropDownList, ListBox, CheckBoxList, and RadioButtonList Server Controls – ImageServer Control – Table Server Control – Literal Server Control –AdRotator Server Control – Panel Server Control – Validation Server Controls.

#### UNIT II

Application and Page Frameworks: Application Location Options –The ASP.NET Page Structure options – New Page Directives – New Page Events – Cross-Page Posting – New Application Folders – Compilation.- New Ways to Handle Data: The New Data Source Controls –The Data-Bound Server Controls –The SqlDataSource and Gridview Controls –The AccessDataSource and DetailsView Controls – XmlDataSource Control – ObjectDataSource Control – SiteMapDataSource Control – DataSetDataSource Control – Visual Studio 2005 – Connection Strings.

## **UNIT III**

Working with Data – Overview of ADO.NET: ADO.NET and data management-Characteristics of ADO.NET - ADO.NET object model.- ADO.NET Data Access: SQL Basics—Select, Update, Insert, Delete Statements- Accessing Data- Creating a Connection-Using a Command with a DataReader - Accessing Disconnected Data-Selecting Multiple Tables – Updating Disconnected Data. (12 Hours)

#### **UNIT IV**

**Data Binding:** Single-Value Data Binding – Repeated-Value Data Binding - Data Binding with Databases - **DataList, DataGrid, Repeater:** Data Binding with Multiple Templates, Comparing the Template Controls, Selecting Items, Editing Items.- **Using XML:** XML Classes – XML Validation – XML in ADO.NET (12 Hours)

#### **UNIT V**

Site Navigation: Site Maps — SiteMapPath Server Control — TreeView Server Control — Menu Server Control — SiteMap Data Provider — SiteMap API.- Working with Master Pages: Need for Master Pages — The Basics of Master Pages — Coding a Master Page — Coding a Content Page — Specifying Default Content in the Master Page — Nesting Master Pages — Container-Specific Master Pages — Event Ordering — Caching with Master Pages.

(12 Hours)

## **SELF-STUDY: (Not included for Examination)**

Handling Exceptions (Text Book 2 - Pages: 314 - 320)

## **TEXT BOOKS**

- 1. Bill Evjen (2004). *ASP.NET 2.0 Beta Preview*, WILEY Dreamtech India Pvt. Ltd., New Delhi.
- 2. Matthew MacDonald (2002). *The Complete Reference ASP.NET*, India: Tata McGraw Hill Education Private Limited, New Delhi.

UNIT	TEXT BOOK	CHAPTERS
I	1	1,2,13
II	1	3,4
III	2	12,13
IV	2	14,15,17
V	1	5,6

## **REFERENCE BOOKS**

- 1. Matt J. Crouch (2002). ASP.NET and VB.NET Web Programming, Addison Wesley.
- 2. Dan Maharry, Dan Hurwitz, Jesse Liberty (2008). *Programming ASP.NET 3.5*, 4<sup>th</sup> Edition, O'Reilly Media, Inc.

	PO	<b>D1</b>	P	O2	PO3	PO4	PO5		PO6	PO7
Course Code 20UCSE52	PSO 1.a	PSO 1.b	PSO 2.a	PSO 2.b	PSO 3	PSO 4	PSO 5.a	PSO 5.b	PSO 6	PSO 7
CO1	Н	-	Н	M	-	-	M	-	_	-
CO2	Н	M	M	Н	-	-	Н	-	_	-
CO3	Н	Н	M	Н	L	-	Н	M	L	Н
CO4	Н	Н	M	Н	M	Н	Н	M	_	-
CO5	M	L	-	-	L	Н	M	L	_	-

Dr. G. Karthigai Lakshmi Mrs. P. Aruna Devi Heads of the Departments Dr. M. Chamundeeswari Mrs. M. Sangeetha Alias Sheeba Course Designers



(Belonging to Virudhunagar Hindu Nadars)
An Autonomous Institution Affiliated to Madurai Kamaraj University, Madurai
Re-accredited with 'A' Grade (3<sup>rd</sup> Cycle) by NAAC

## VIRUDHUNAGAR - 626 001

## B.Sc. COMPUTER SCIENCE (2020 - 21 onwards)

Semester V		Hours/Weel	k: 4
DSEC 1	MULTIMEDIA	Credits: 4	
Course Code 20UCSE53		Internal 25	External 75

## **COURSE OUTCOMES**

On completion of the course, the students will be able to

CO1: discuss building blocks of Multimedia. [K1]

CO2: describe the components of Multimedia, types of compression techniques and Multimedia authoring tools. [K2]

CO3: use appropriate tools for design, creation and development of Multimedia. [K3]

CO4: analyse the essential features of text, graphics, images, video, file formats and color models. [K4]

CO5: evaluate existing Multimedia projects based on media quality. [K5]

## **UNIT I**

Multimedia: Definitions – Multimedia Applications - Delivering Multimedia.

Text: About Fonts and Faces – Using Text in Multimedia – Computers and Text - Font Editing and Design Tools – Hypermedia and Hypertext. (11 Hours)

## **UNIT II**

**Images:** Making Still Images – Color 89 - Image File Formats - **Sound:** Digital Audio - MIDI Audio - MIDI vs. Digital Audio - Multimedia System Sounds - Audio File Formats - Adding Sound to Your Multimedia Project. (13 Hours)

#### **UNIT III**

**Video:** Using Video – Working with Video and Display of Video - Digital Video Containers - Obtaining Video Clips - Shooting and Editing Video. **Making Multimedia:** The Stages of a Multimedia Project - Hardware - Software - Authoring Systems.

(12 Hours)

## **UNIT IV**

Animation: Introduction – Historical Background – Uses of Animation – Traditional Animation – Principles of Animation – Computer -based Animation – Animation on the Web – 3D Animation – Rendering Algorithms – Animation File Formats – Animation Software.

(11 Hours)

#### **UNIT V**

Compression: Introduction – Basic Concepts – Image Compression – Audio Compression – Video Compression – MPEG Standards Overview (13 Hours) SELF-STUDY (Not included for Examination):

Lossless Compression Techniques (Text Book 2 – Pages 432-441)

#### **TEXT BOOKS**

- 1. Tay Vaughan (2016). *Multimedia: Making It Work*, 9<sup>th</sup> Edition, McGraw Hill Education Private Limited, India.
- 2. Ranjan Parekh (2013). *Principles of Multimedia*, 2<sup>nd</sup> Edition, McGraw Hill Education Private Limited, India.

UNIT	TEXT BOOK	CHAPTER	PAGES
I	1	1	1 – 14
		2	18 - 60
II	1	3	70 - 99
		4	108 - 135
III	1	6	166 - 190
		7	196 - 240
IV	2	7	399 – 426
${f V}$	2	8	428 – 429, 454 - 499

## REFERENCE BOOKS

- 1. Ze-Nian Li, Mark S.Drew (2013). *Fundamentals of Multimedia*, Pearson Education International.
- 2. Ralf Steinmetz, Klara Nahrstedt (2011). *Multimedia: Computing, Communications & Applications*, Pearson Education.

Course Code	PC	<b>)</b> 1	PO	2	PO3	PO4	PC	D5	PO6	PO7
20UCSE53	PSO	PSO	PSO	PSO	PSO	PSO	PSO	PSO	PSO	PSO
200CSE33	1.a	1.b	2.a	2.b	3	4	5.a	5.b	6	7
CO1	Н	Н	L	M	M	M	M	M	L	-
CO2	Н	Н	L	M	M	Н	M	M	L	-
CO3	Н	Н	M	M	M	M	Н	Н	L	L
CO4	Н	Н	Н	M	Н	Н	Н	Н	M	M
CO5	Н	Н	Н	Н	Н	Н	Н	Н	Н	Н

Dr. G. Karthigai Lakshmi Mrs. P. Aruna Devi Heads of the Departments Mrs. K. Annbuselvi Mrs. R. Sabitha Course Designers

# V.V.VANNIAPERUMAL COLLEGE FOR WOMEN (Belonging to Virudhunagar Hindu Nadars)

(Belonging to Virudhunagar Hindu Nadars)
An Autonomous Institution Affiliated to Madurai Kamaraj University, Madurai
Re-accredited with 'A' Grade (3<sup>rd</sup> Cycle) by NAAC

## VIRUDHUNAGAR - 626 001

## **B.Sc. COMPUTER SCIENCE** (2020 - 21 onwards)

Semester V		Hours/Week	<b>x:</b> 4
DSEC 2 Practical I	MATHEMATICAL APPLICATIONS LAB	Credits: 2	
Course Code 20UCSE51P		Internal 40	External 60

#### **COURSE OUTCOMES**

On completion of the course, the students will be able to

CO1: write the formula, input and algorithm for the specified problem. [K3]

CO2: implement the algorithm in MATLAB. [K3]

CO3: enter and execute the MATLAB code with proper input. [K3]

CO4: record and generate the output in required format. [K3]

CO5: analyse the actual output with the expected output. [K4]

## Write MATLAB code for the following

- 1. Generate numeric sequences.
- 2. Generate vector, matrices and diagonal matrices.
- 3. Generate frequency table.
- 4. Calculate minimum, maximum, mean, median and mode for the given set of data.
- 5. Calculate Euclidean distance for the given set of data.
- 6. Perform vector operations.
- 7. Perform various matrix operations.
- 8. Plot 2D and 3D graphs.
- 9. Plot multiple functions using plot and explot.
- 10. Plot logarithmic functions.
- 11. Overlay two Bar Graphs.

- 12. Plot the values of different trigonometric functions using subplots.
- 13. Analysis of Statistical Data using various tests.
- 14. Convert from one Image type to another.
- 15. Apply mask and hide the existing objects in an image.
- 16. Combine the objects from two or more images using Matrix operations.
- 17. Enhance the grey images using various filtering methods.
- 18. Extract edges from grey level images.
- 19. Obtain image histogram, stretch and shrink the histogram.
- 20. Sharpen the image using threshold.

Course Code	PC	<b>D</b> 1	PO	)2	PO3	PO4	PC	<b>)</b> 5	PO6	PO7
20UCSE51P	PSO	PSO	PSO	PSO	PSO	PSO	PSO	PSO	PSO	PSO
200CSE311	1.a	1.b	2.a	2.b	3	4	5.a	5.b	6	7
CO1	Н	M	Н	Н	Н	L	L	L	L	L
CO2	Н	Н	M	M	Н	L	L	M	-	L
CO3	M	Н	L	-	L	-	-	-	-	-
CO4	L	-	-	-	1	-	-	ı	-	-
CO5	Н	M	L	Н	L	M	-	L	L	L

Dr. G. Karthigai Lakshmi Mrs. P. Aruna Devi Heads of the Departments Dr. R. Barani Mrs. P. Aruna Devi Course Designers



(Belonging to Virudhunagar Hindu Nadars)
An Autonomous Institution Affiliated to Madurai Kamaraj University, Madurai
Re-accredited with 'A' Grade (3<sup>rd</sup> Cycle) by NAAC

## VIRUDHUNAGAR - 626 001

#### **B.Sc. COMPUTER SCIENCE**

(2020-21 onwards)

Semester V		Hours/Weel	x:4
DSEC 2 Practical I	ASP.NET PROGRAMMING LAB	Credits: 2	
Course Code 20UCSE52P		Internal 40	External 60

#### **COURSE OUTCOMES**

On completion of the course, the students will be able to

CO1: write the controls used in the ASP.NET programs with their property values. [K3]

CO2: design web applications using ASP.NET server controls and database. [K3]

CO3: enter and execute ASP.NET programs with appropriate tools. [K3]

CO4: publish web pages and prepare record with ASP.NET programs. [K3]

CO5: select the controls that suit an application and use them in web pages built with ASP.NET programs. [K4]

## Write ASP.NET programs for the following

- 1. Change the Foreground color and Background color of the Textbox.
- 2. Generate Multiplication Table.
- 3. Display courses offered in our college using Bulleted List.
- 4. Use Calendar control.
- 5. Create online application without validation control.
- 6. Create an account registration form and perform the following validation:
  - I. User name (Required Field Validator)
  - II. Password
  - III. Retype Password(Compare Validator)
  - IV. Gender(Required Field Validator)
  - V. Email-Id

- VI. Date of Birth(Regular Expression Validator)
- VII. Mobile(Regular Expression Validator)
- 7. Create and validate a Facebook account.
- 8. Read and display Book details from XML File.
- 9. Design e-tutorial.
- 10. Display Android Versions using Site Map.
- 11. Create a Master page with Site Navigation.
- 12. Display the country details in TreeView control from XML File.
- 13. Develop an ASP.NET application to implement data binding in data grid using ADO.Net.
- 14. Create Advertisements using AdRotator
- 15. Display Images using Image control.
- 16. Display students' details from the database (DataList Control).

Course Code 20UCSE52P	PO1		PO2		PO3	PO4	PO5		PO6	PO7
	PSO 1.a	PSO 1.b	PSO 2.a	PSO 2.b	PSO 3	PSO 4	PSO 5.a	PSO 5.b	PSO 6	PSO 7
CO1	Н	Н	M	M	M	-	Н	M	Н	-
CO2	Н	Н	M	M	M	-	Н	Н	Н	-
CO3	Н	Н	Н	M	M	-	M	Н	Н	-
CO4	Н	Н	Н	M	M	-	M	Н	Н	_
CO5	Н	Н	Н	M	Н	Н	L	Н	M	-

Dr. G. Karthigai Lakshmi Mrs. P. Aruna Devi Heads of the Departments Dr. M. Chamundeeswari Mrs. S. Veni Course Designers



(Belonging to Virudhunagar Hindu Nadars)

An Autonomous Institution Affiliated to Madurai Kamaraj University, Madurai

Re-accredited with 'A' Grade (3<sup>rd</sup> Cycle) by NAAC

## VIRUDHUNAGAR - 626 001

#### **B.Sc. COMPUTER SCIENCE**

(2020 - 2021 onwards)

Semester V		Hours/Week: 4		
DSEC 2 Practical I	MULTIMEDIA LAB	Credits: 2		
Course Code 20UCSE53P		Internal 40	External 60	

#### **COURSE OUTCOMES**

On completion of the course, the students will be able to

CO1: implement text and image effects in a multimedia project. [K3]

CO2: develop multimedia applications with audio, video and textual multimedia elements.

[K3]

CO3: execute multimedia programs using ActionScript. [K3]

CO4: prepare record with procedures for designing multimedia applications. [K3]

CO5: examine the proper usage of components in multimedia programs. [K4]

#### Write Flash Programs for the following

## **Movie Creation:**

- 1. Implement Text effects with Zooming, Rotating and Jumping.
- 2. Perform
  - i) frame by frame animation
  - ii) animation using guided path.
- 3. Perform bouncing ball on steps animation using Motion Tweening.
- 4. Create and animate a Globe using multilayer concept.
- 5. Create a wind mill object and animate using multilayer concept.
- 6. Perform count down animation using Shape Tweening.
- 7. Perform
  - i) Image Morphing.
  - ii) Text Morphing.
- 8. Create an animation to represent the growing moon.
- 9. Simulate movement of a cloud.

- 10. Draw the fan blades and give proper animation.
- 11. Design a Commercial advertisement banner.
- 12. Create Photo slides show.
- 13. To simulate a ball hitting another ball.
- 14. Design digital clock using Action Script.

## Video making:

15. Develop an e-content for any topic of your course to promote on social media.

(Note: Your e-content must have audio with narration)

Course Code 20UCSE53P	PO1		PO2		PO3	PO4	PO5		PO6	PO7
	PSO 6	PSO								
200CSE331	1.a	1.b	2.a	2.b	3	4	5.a	5.b	1300	7
CO1	Н	Н	L	M	M	M	M	M	L	-
CO2	Н	Н	L	M	M	Н	M	M	L	-
CO3	Н	Н	M	M	M	M	Н	Н	L	L
CO4	Н	Н	Н	M	Н	Н	Н	Н	M	M
CO5	Н	Н	Н	Н	Н	Н	Н	Н	Н	Н

Dr. G. Karthigai Lakshmi Mrs.P.Aruna Devi Heads of the Departments Mrs.K.Annbuselvi Mrs.R.Sabitha Course Designers



(Belonging to Virudhunagar Hindu Nadars)

An Autonomous Institution Affiliated to Madurai Kamaraj University, Madurai

Re-accredited with 'A' Grade (3<sup>rd</sup> Cycle) by NAAC

## VIRUDHUNAGAR - 626 001

#### **B.Sc. COMPUTER SCIENCE**

(2020 - 21 onwards)

Semester V		0 Hour
Core Course 9	PROJECT	Credits: 1
Course Code 20UCSC5PR		Internal: 100 Marks

#### **COURSE OUTCOMES**

On completion of the course, the students will be able to

CO1 : determine problem for the project by surveying variety of domains of Computer Science. [K3]

CO2 : perform requirement analysis and identify design methodologies based on the theoretical knowledge gained. [K3]

CO3: apply advanced programming techniques to implement a solution for the problem. [K3]

CO4 : analyse the outcome of the project using suitable tools. [K4]

CO5 : assess the project work based on world of work and societal needs. [K5]

Students are expected to select a project in the field of Computer Science or related interdisciplinary fields. Two students can do one project. Minimum pages for project report should be 20. A copy of the project report will be submitted to the Controller of Examinations through the Head of the Department in the month of November during V semester. Evaluation will be done internally.

Project work & Report - 60 marks

Presentation & Viva-voce - 40 marks

Course Code 20UCSC5PR	PO1		PO2		PO3	PO4	PO5		PO6	PO7
	PSO									
	1.a	1.b	2.a	2.b	3	4	5.a	5.b	6	7
CO1	Н	Н	Н	M	M	L	M	M	M	M
CO2	Н	Н	Н	M	Н	L	M	M	M	M
CO3	Н	Н	M	Н	Н	M	Н	M	M	M
CO4	Н	Н	Н	Н	Н	Н	Н	M	M	M
CO5	Н	Н	Н	Н	Н	Н	Н	M	M	Н

Dr. G. Karthigai Lakshmi Mrs.P. Aruna Devi Heads of the Departments Dr. G. Karthigai Lakshmi Mrs.P.Aruna Devi Course Designers



(Belonging to Virudhunagar Hindu Nadars)

An Autonomous Institution Affiliated to Madurai Kamaraj University, Madurai

Re-accredited with 'A' Grade (3<sup>rd</sup> Cycle) by NAAC

## VIRUDHUNAGAR - 626 001

#### **B.Sc. COMPUTER SCIENCE**

(2020 - 21 onwards)

Semester V		
Extra Credit Course 1	C and C++ Aptitude	Credits: 2
Course Code 20UCSO51		Internal Marks 100

## **COURSE OUTCOMES**

On completion of the course, the students will be able to

CO1: describe data types, expressions and user defined functions in C.

CO2: explore the merits of object oriented programming

CO3: discuss dynamic memory management techniques using pointers, constructors,

destructors.

CO4: use virtual functions and templates efficiently

CO5: analyse an object oriented concept that suits an application

#### **UNIT I**

Expressions in C – Floating Point Issues – Functions – The C Preprocessor

## **UNIT II**

Pointers in C – Pointers and Arrays – Pointers and Strings – Pointers and Structures

#### **UNIT III**

Classes in C++ - Memory management in C++ - Inheritance

## **UNIT IV**

Virtual Functions in C++

#### **UNIT V**

Class Templates, function Templates in C++

## REFERENCE BOOKS

- 1. Yashwant Kanetkar (2005). Test Your C Skills, BPB Publications, New Delhi, India.
- 2. Yashwant Kanetkar (2019). *Understanding Pointers in C & C++*, BPB Publications, New Delhi, India.
- 3. Yashwant Kanetkar (2006). *Test Your C++ Skills*, BPB Publications, New Delhi, India.
- 4. Herbert Schildt (2002). *C++ Complete Reference*, McGraw Hill Education, New Delhi, India.

Dr. G. Karthigai Lakshmi Mrs.P. Aruna Devi Heads of the Departments Dr. G. Karthigai Lakshmi Mrs.P.Aruna Devi Course Designers



(Belonging to Virudhunagar Hindu Nadars)
An Autonomous Institution Affiliated to Madurai Kamaraj University, Madurai
Re-accredited with 'A' Grade (3<sup>rd</sup> Cycle) by NAAC

## VIRUDHUNAGAR - 626 001

#### **B.Sc. COMPUTER SCIENCE**

(2020 - 21 onwards)

Semester V	INTRODUCTION TO	C 114 2
Extra Credit Course 2	MICROCONTROLLERS	Credits: 2
Course Code	MICROCONTROLLERS	Internal Marks
20UCSO52		100

#### **COURSE OUTCOMES**

On completion of the course, the students will be able to

CO1: describe architecture and interfaces of microcontrollers.

CO2: explore the addressing modes, instructions, pin diagrams of microcontrollers and

their interfaces.

CO3: use timers, microcontrollers and their interfaces in different applications.

CO4: select the interface for a particular domain.

CO5: appraise PIC and ARM microcontrollers.

#### **UNIT I**

**Microprocessor vs Microcontroller:** Embedded Systems – Embedded Microcontrollers 8051 Architecture – Registers – Pin diagram – I/O ports functions – Internal Memory organization – External Memory (ROM & RAM) interfacing.

#### **UNIT II**

**8051 Instruction Set:** Addressing Modes – Data Transfer instructions – Arithmetic instructions – Logical instructions – Branch instructions – Bit manipulation instructions - Simple Assembly language program examples (without loops) to use these instructions.

#### **UNIT III**

8051 Stack - I/O Port Interfacing and Programming: 8051 Stack, Stack and Subroutine instructions. Assembly language program examples on subroutine and involving loops — Delay subroutine — Factorial of an 8 bit number (result maximum 8 bit) — Block move without overlap — Addition of N 8 bit numbers — Picking smallest/largest of N 8 bit numbers. Interfacing simple switch and LED to I/O ports to switch on/off LED with respect to switch status.

#### **UNIT IV**

**8051 Timers and Serial Port:** 8051 Timers and Counters – Operation and Assembly language programming to generate a pulse using Mode – 1 and a square wave using Mode – 2 on a port pin. 8051 Serial Communication – Basics of Serial Data Communication – RS-232 standard – 9 pin RS232 signals – Simple Serial Port programming in Assembly and C to transmit a message and to receive data serially.

## **UNIT V**

**8051 Interrupts and Interfacing Applications:** 8051 Interrupts – 8051 Assembly language programming to generate an external interrupt using a switch- 8051 C programming to generate a square waveform on a port pin using a Timer interrupt. Interfacing 8051 to ADC-0804, LCD and Stepper motor and their 8051 Assembly language interfacing programming.

#### TEXT BOOKS

- 1. Muhammad Ali Mazidi, Janice Gillespie Mazidi, Rollin D. McKinlay (2006). *The* 8051 Microcontroller and Embedded Systems using Assembly and C, Pearson Education.
- 2. Kenneth J. Ayala (1996) *The 8051 Microcontroller*, Thomson/Cengage Learning, 3<sup>rd</sup> Edition.

#### REFERENCE BOOKS

- 1. Manish K Patel (2014). *The 8051 Microcontroller Based Embedded Systems*, McGraw Hill.
- 2. Raj Kamal (2005). *Microcontrollers: Architecture, Programming, Interfacing and System Design*, Pearson Education.

Dr. G. Karthigai Lakshmi Mrs.P. Aruna Devi Heads of the Departments Dr. G. Karthigai Lakshmi Mrs.P.Aruna Devi Course Designers



(Belonging to Virudhunagar Hindu Nadars)

An Autonomous Institution Affiliated to Madurai Kamaraj University, Madurai

Re-accredited with 'A' Grade (3<sup>rd</sup> Cycle) by NAAC

### VIRUDHUNAGAR - 626 001

### B.Sc. COMPUTER SCIENCE (2020 - 2021 onwards)

Semester VI		Hours/Weel	k: 5
Core Course 10	MOBILE APPLICATIONS DEVELOPMENT	Credits: 5	
Course Code	DE VEEOT MENT	Internal	External
<b>20UCSC61</b>		25	75

#### **COURSE OUTCOMES**

On completion of the course, the students will be able to

- CO1: recognize the basic android widgets and other Android application components. [K1]
- CO2: describe the attributes and methods of Android widgets, layouts, dialogs, menus and databases. [K2]
- CO3: use android widgets, dialogs, menus, databases, content providers and animations in Android programs. [K3]
- CO4: classify widgets, layouts and other significant components that can be used in Android applications. [K4]
- CO5: choose appropriate widgets, layouts, menus, resources, dialogs and database queries for creating Android applications. [K5]

#### **UNIT I**

**Introduction to Android:** Understanding the Android Software Stack - Installing the Android SDK - Installing Eclipse - Creating the First Android Project -- Using the TextView Control - Using the Android Emulator - Launching Android Applications on a Handset

**Basic Widgets:** Overview of the Android Project Files - Understanding Activities - Role of the Android Manifest File - Creating the User Interface - Commonly Used Layouts and Controls - Event Handling - Displaying Messages Through Toast - Creating and Starting an Activity - Using the EditText Control - Choosing Options with CheckBox - Choosing Mutually Exclusive Items Using RadioButtons. (15 Hours)

#### **UNIT II**

Laying Out Controls in Containers: Introduction to Layouts - LinearLayout - RelativeLayout - AbsoluteLayout - Using ImageView- FrameLayout - TableLayout - GridLayout Utilizing Resources and Media: Resources - Creating Values Resources - Using Drawable Resources - Switching States with ToggleButtons. (15 Hours)

#### **UNIT III**

Some Widgets: Creating an Image Switcher Application - Scrolling Through ScrollView -Playing Audio - Displaying Progress with ProgressBar Using Selection Widgets: Using ListView - Using the Spinner Control - AutoCompleteTextView - Using the GridView Control - Creating an Image Gallery Using the ViewPager Control. Displaying and Fetching Information Using Dialogs: Dialogs - Selecting the Date and Time in One Application. (15 Hours)

#### **UNIT IV**

Creating Interactive Menus: Menus and Their Types - Creating Menus Through XML- Creating Menus Through Coding - Applying a ContextMenu to a ListView. Using Databases: Using the SQLiteOpenHelper Class - Accessing the Database Through Menus - Creating a Data Entry Form. (15 Hours)

#### **UNIT V**

Implementing Drawing and Animation: Drawing on the Screen - Animations - Applying Interpolators. Creating and Using Content Providers: What Is a Content Provider - Understanding the Android Content URI - Using Content Providers.

(15 Hours)

#### **SELF-STUDY: (Not included for Examination)**

Playing Video : Pages 195 – 199 Using Asserts : Pages 204–207

#### **TEXT BOOK**

Harwani.B.M. (2013). *Android Programming Unleashed*, First Edition, Pearson, Noida (U.P), India.

UNIT	CHAPTER	SECTIONS
I	1	9,11,20-21,27-47,50
	2	57-97
II	3	101-138
	4	147-178
III	4	179-195, 199-203
	5	209-239
	6	259-281
IV	7	323-357
	8	385-393, 398-416
$\mathbf{V}$	9	421-472
	12	559-565

### REFERENCE BOOKS

- 1. Reto Meier (2012). *Professional Android 4 Application development*, John Wiley and Sons, Inc.
- 2. Grant Alle (2011). Beginning Android 4, Apress.
- 3. Prasanna Kumar Dixit (2014). Android, Vikas Publishing House Private Ltd, India.
- 4. John Horton (2015). *Android Programming for beginners*, First Edition, Packt Publishing, Birmingham, Mumbai, India.

Course Code	PO	PO1 P		PO2		PO4	PO	O5	PO6	PO7
20UCSC61	PSO 1.a	PSO 1.b	PSO 2.a	PSO 2.b	PSO 3	PSO 4	PSO 5.a	PSO 5.b	PSO 6	PSO 7
CO1	Н	Н	M	M	Н	M	Н	Н	-	-
CO2	Н	Н	M	M	Н	M	Н	Н	-	-
CO3	Н	Н	M	Н	Н	M	Н	Н	M	-
CO4	Н	Н	M	Н	Н	Н	Н	Н	M	M
CO5	Н	Н	M	Н	Н	Н	Н	Н	M	Н

Dr. G. Karthigai Lakshmi Mrs. P. Aruna Devi Heads of the Departments

Dr. G. Karthigai Lakshmi Mrs. T.Chitra Course Designers



(Belonging to Virudhunagar Hindu Nadars)

An Autonomous Institution Affiliated to Madurai Kamaraj University, Madurai

Re-accredited with 'A' Grade (3<sup>rd</sup> Cycle) by NAAC

#### VIRUDHUNAGAR - 626 001

# B.Sc. COMPUTER SCIENCE (2020 -21 onwards)

Semester VI		Hours/Week	:: 5
Core Course 11	OPERATING SYSTEM CONCEPTS	Credits: 5	
Course Code	01211110 0 2 2 2 2 2 1 2 0 1 0 2 1 2 2	Internal	External
20UCSC62		25	75

#### **COURSE OUTCOMES**

On completion of the course, the students will be able to

CO1: describe role of operating system, its services and structure. [K1]

CO2: explore the concept of deadlock, process management, memory management, file management and disk management. [K2]

CO3: determine scheduling algorithms, deadlock avoidance algorithms, memory management techniques and file allocation methods suitable for different scenarios.

[K3]

CO4: analyse the various functions of operating system. [K4]

CO5: compare various views of operating system, scheduling algorithms, virtual memory management techniques and file allocation methods. [K5]

#### **UNIT I**

Introduction: Role of Operating System –Computer System Organization-Computer System Architecture - Operating System Structure- Operating System Operations. System Structures: Operating System Services –System Calls - Types of System Calls. Process Concept: Process Concept – Process Scheduling – Operations on Processes. (15 Hours)

#### **UNIT II**

**Process Scheduling:** Basic Concepts - Scheduling Criteria – Scheduling Algorithms **Synchronization:** Background – The Critical- Section Problem – Semaphores.

(12 Hours)

#### **UNIT III**

**Deadlocks:** System Model – Deadlock Characterization – Methods for Handling Deadlocks – Deadlock Prevention– Deadlock Avoidance–Deadlock Detection – Recovery from Deadlock. **Memory Management Strategies:** Background – Swapping – Contiguous Memory Allocation – Segmentation– Paging (Basic Method-Protection). (16 Hours)

#### **UNIT IV**

Virtual Memory Management: Background – Demand Paging- Page Replacement.

File-System: Access Methods –Directory and Disk Structure: Single Level Directory – Two
Level Directory – Tree Structured Directories – Acyclic Graph Directories – General Graph
Directories (15 Hours)

#### **UNIT V**

Implementing File-Systems: Directory Implementation—Allocation Methods(Contiguous, Linked and Indexed Allocation Methods).Mass-Storage Structure:

Overview of Mass Storage Structure-Disk Structure – Disk Scheduling–Disk Management–
Swap Space Management – RAID Structure. (17 Hours)

#### **SELF-STUDY: (Not included for Examination)**

File Sharing in File System. (Pages 480 - 485)

#### **TEXT BOOK**

Abraham Silberschatz, Peter Baer Galvin, Greg Gagne. (2014). *Operating System Concepts*, 9<sup>th</sup> Edition, Wiley India (P.) Ltd. India.

UNIT	CHAPTER	SECTIONS
I	1,2,3	1.1 - 1.5, 2.1, 2.3,2.4, 3.1 - 3.3
II	5,6	5.1, 5.2, 5.3, 6.1, 6.2, 6.6
III	7,8	7.1-7.7,8.1 - 8.4, 8.5.1,8.5.3
IV	9,10	9.1,9.2,9.4,10.2,10.3.3-10.3.7
${f V}$	11,12	11.3,11.4.1-11.4.3,12.1,12.2,12.4-12.7

### **REFERENCE BOOKS**

- 1. Milan Milenkovic (2005). *Operating Systems Concepts and Design*, 2<sup>nd</sup> Edition, Tata McGraw Hill.
- 2. H.M.Deitel (2005). *Operating Systems*, 2<sup>nd</sup> Edition, Pearson Education.
- 3. Gary Nutt (2002). *Operating Systems A Modern Perspective*, 2<sup>nd</sup> Edition, Pearson Education.

Course Code PO1		<b>)</b> 1	PO2		PO3	PO4	PO5		PO6	PO7
20UCSC62	PSO	PSO	PSO	PSO	PSO	PSO	PSO	PSO	PSO	PSO
	1.a	1.b	2.a	2.b	3	4	5.a	5.b	6	7
CO1	Н	-	M	M	Н	-	Н	Н	-	-
CO2	Н	-	M	M	Н	-	Н	Н	-	-
CO3	Н	M	Н	Н	Н	L	Н	Н	L	-
CO4	Н	Н	Н	Н	Н	M	Н	Н	L	M
CO5	Н	M	Н	Н	Н	M	Н	Н	L	M

Dr. G. Karthigai Lakshmi Mrs. P. Aruna Devi Heads of the Departments Mrs. K. Annbuselvi Mrs. M. Sangeetha Alias Sheeba Course Designers



(Belonging to Virudhunagar Hindu Nadars)

An Autonomous Institution Affiliated to Madurai Kamaraj University, Madurai

Re-accredited with 'A' Grade (3<sup>rd</sup> Cycle) by NAAC

#### VIRUDHUNAGAR - 626 001

### B.Sc. COMPUTER SCIENCE (2020 - 2021 onwards)

Semester VI		Hours/Weel	x: 5
Core Course 12	INTRODUCTION TO DATA MINING	Credits: 5	
Course Code 20UCSC63		Internal 25	External 75

#### **COURSE OUTCOMES**

On completion of the course, the students will be able to

- CO1: recognize the fundamental concepts of Data Warehousing, Data Mining techniques, web mining, Data Cube Implementation and OLAP. [K1]
- CO2: interpret the working of various data mining algorithms, data warehousing, data pre-processing and functions of search engines. [K2]
- CO3: implement data pre-processing and Data Mining algorithms in real time application, data cube operations, ranking of web pages and query mining. [K3]
- CO4: compare various frequent pattern generation algorithms, classification algorithms, clustering methods, web data mining. [K4]
- CO5: assess various types of data, outlier detection methods, Data Mining techniques and ranking of web pages. [K5]

#### **UNIT I**

Introduction: Introduction – Data Mining definition – Need for Data Mining – The Data Mining Process–Software Development Approach – The Data Mining Process - the CRISP – DM Approach – Data Mining Applications –Data Mining Techniques – Practical Example of Data Mining – The Future of Data Mining – Guidelines for successful Data Mining – Limitations of Data Mining. (15 Hours)

#### UNIT II

**Data Understanding and Data Preparation:** Introduction – Data Collection and Pre-Processing – Outlier – Mining Outliers – Missing Data – Types of Data. **Data Warehousing:** Introduction – Operational Data Stores– Data Warehouses – Data Warehouse Design – Data Warehouse Metadata – Software for ODS and Data Warehousing. (13 Hours)

#### UNIT III

Association Rules Mining: Introduction — Basics — the Apriori Algorithm — Improving the Efficiency of the Apriori Algorithm — APRIORI-TID — Direct Hashing and Pruning— Mining Frequent Patterns without Candidate Generation (FP-Growth). Classification: Introduction — Decision tree — Building a Decision Tree — The Tree Induction Algorithm — Split Algorithm based on Information Theory — Split Algorithm Based on Gini Index—Overfitting and Pruning — Decision Tree Rules — Decision Tree Summary.

(17 Hours)

#### **UNIT IV**

Cluster Analysis: Introduction – Desired Features of Cluster Analysis – Types of Cluster Analysis Methods – Partitional Methods – Hierarchical Methods. On-line Analytical Processing: Introduction – OLAP – Characteristics of OLAP Systems – Motivations of using OLAP – Multidimensional View and Data Cube - Data Cube Operations. (14 Hours)

#### **UNIT V**

Web Data Mining: Introduction – Web Mining – Web Content Mining – Web Usage Mining – Web Structure Mining. Search Engines and Query Mining: Introduction – Differences between Web Search and Information Retrieval – Characteristics of Search Engines – Search Engine Functionality – Search Engine Architecture – Ranking of Web Pages.

#### **SELF-STUDY: (Not included for Examination)**

Performance Evaluation of Algorithms (Page 123), Dealing with large data bases (239-241) **TEXT BOOK** 

Gupta, G.K. (2014). *Introduction to Data Mining with Case Studies*, 3<sup>rd</sup> Edition, PHI Learning Private Limited, Delhi, India.

UNIT	CHAPTERS	SECTIONS
I	1	1.1-1.11
II	2,8	2.1-2.6, 8.1 to 8.4,8.6,8.7
III	3, 4	3.1, 3.2,3.4-3.7, 3.9, 4.1-4.8
IV	5	5.1-5.5,9.1-9.5,9.7
$\mathbf{V}$	6,7	6.1-6.2,6.5-6.7,7.1 -7.6

#### **REFERENCE BOOKS**

- Bharat Bhushan Agarwal, Sumit Prakash Tayal (2012). Data Mining and Data Warehousing, University Science Press (An Imprint of Laxmi Publications Pvt. Ltd.), New Delhi, India.
- 2. Jiawei Han, Micheline Kamber (2012). *Data Mining Concepts and Techniques*, 2<sup>nd</sup> Edition, Morgan Kaufmann Publishers (An imprint of Elsevier), USA.
- 3. Arun K. Pujari (2013). *Data Mining*, 3<sup>rd</sup> Edition, Universities Press Private Limited, Hyderabad, India.

Course Code	PC	<b>D</b> 1	PO2		PO3	PO4	PO5		PO6	PO7
20UCSC63	PSO	PSO	PSO	PSO	PSO	PSO	PSO	PSO	PSO	PSO
2000503	1.a	1.b	2.a	2.b	3	4	5.a	5.b	6	7
CO1	Н	-	Н	M	-	-	M	L	-	_
CO2	Н	-	M	M	-	-	M	M	-	-
CO3	Н	M	M	Н	L	Н	Н	Н	L	M
CO4	Н	L	M	Н	L	Н	Н	Н	-	M
CO5	M	L	M	Н	L	Н	Н	Н	-	M

Dr. G. Karthigai Lakshmi Mrs.P.Aruna Devi Heads of the Departments Dr.M.Chamundeeswari Mrs.T.Chitra Course Designers

(Belonging to Virudhunagar Hindu Nadars)
An Autonomous Institution Affiliated to Madurai Kamaraj University, Madurai
Re-accredited with 'A' Grade (3<sup>rd</sup> Cycle) by NAAC

#### VIRUDHUNAGAR - 626 001

#### **B.Sc. COMPUTER SCIENCE**

(2020 -21 onwards)

Semester VI		Hours/Week	<b>x</b> : 4
Core Course Practical VI	MOBILE APPLICATIONS	Credits: 2	
Course Code	DEVELOPMENT LAB	Internal	External
20UCSC61P		40	60

#### **COURSE OUTCOMES**

On completion of the course, the students will be able to

CO1: implement layouts and widgets in Android projects. [K3]

CO2: develop Android applications with Spinner, Date/TimePicker, menus, ListView, GridView. [K3]

CO3: execute Android projects using intent, database. [K3]

CO4: prepare record with procedures for designing Mobile applications. [K3]

CO5: examine the proper usage of layouts, widgets, listeners and Android components in Android projects. [K4]

#### **Develop Android applications for the following**

- 1. Displaying Android Architecture.
- 2. Login module. (Username and Password).
- 3. Arithmetic operations.
- 4. String operations.
- 5. Facebook Account Creation
- 6. Zoom in and Zoom out animation.
- 7. Fade in and Fade out animation.
- 8. Demonstration of Spinner widget.
- 9. Transformations
- 10. Frame animation.

- 11. Image Gallery using ImageView
- 12. Image Gallery using ViewAnimator
- 13. Display the current time using Timepicker.
- 14. Display the current date using Datepicker.
- 15. CountDown Timer.
- 16. Page navigation using intent.
- 17. Demonstration of ListView and GridView.
- 18. Creation of student database, insert rows and view student database.

Course Code	PC	PO1		PO2		PO4	PO5		PO6	PO7
20UCSC61P	PSO 1.a	PSO 1.b	PSO 2.a	PSO 2.b	PSO 3	PSO 4	PSO 5.a	PSO 5.b	PSO 6	PSO 7
CO1	Н	Н	L	L	Н	M	M	M	L	M
CO2	Н	Н	L	L	Н	M	Н	M	L	M
CO3	Н	Н	M	L	Н	M	Н	M	L	Н
CO4	Н	Н	Н	M	Н	M	Н	M	M	M
CO5	Н	Н	M	M	Н	Н	Н	Н	Н	Н

Dr. G. Karthigai Lakshmi Mrs.P.Aruna Devi Heads of the Departments Dr. G. Karthigai Lakshmi Mrs.T.Chitra Course Designers



(Belonging to Virudhunagar Hindu Nadars)

An Autonomous Institution Affiliated to Madurai Kamaraj University, Madurai

Re-accredited with 'A' Grade (3<sup>rd</sup> Cycle) by NAAC

#### VIRUDHUNAGAR - 626 001

# B.Sc. COMPUTER SCIENCE (2020 - 21 onwards)

Semester VI		Hours/Week	<b>::</b> 5
DSEC 3	COMPUTER GRAPHICS	Credits: 4	
Course Code 20UCSE61		Internal 25	External 75

#### **COURSE OUTCOMES**

On completion of the course, the students will be able to

- CO1: enumerate the graphical output devices, uses of computer graphics, properties and views of graphical objects, co-ordinate systems and Graphical User Interface. [K1]
- CO2: discuss the applications of Computer Graphics, graphical devices, output primitives and their attributes, adjustment of the graphical objects to fit the view and interactive input methods. [K2]
- CO3: implement various graphical object creation, attribute setting and manipulation algorithms. [K3]
- CO4: analyse different graphical devices, geometrical transformations, clipping methods and interactive picture construction techniques. [K4]
- CO5: assess data structures, techniques and algorithms used in computer graphics. [K5]

#### **UNIT I**

A Survey of Computer Graphics: Computer-Aided Design – Presentation Graphics – Computer Art – Entertainment – Education and Training – Visualization – Image Processing – Graphical User Interfaces. Overview of Graphics Systems: Video Display Devices (Refresh Cathode-Ray Tubes, Raster-Scan Displays and Random-Scan Displays) – Raster-Scan Systems – Random-Scan Systems – Graphics Monitors and Workstations. (14 Hours)

#### **UNIT II**

Overview of Graphics Systems: Input Devices (Keyboards, Mouse and Image Scanners) – Graphics Software. Output Primitives: Points and Lines. Line-Drawing Algorithms: DDA Algorithm – Bresenham's Line Algorithm – Circle-Generating Algorithms – Pixel Addressing – Character Generation. (16 Hours)

#### **UNIT III**

Attributes of Output Primitives: Line Attributes – Color and Gray scale Levels – Character Attributes. Two-Dimensional Geometric Transformations: Basic Transformations – Matrix Representations and Homogenous Coordinates – General Pivot-Point Rotation, General Fixed-Point Scaling- Other Transformations.

(15 Hours)

#### **UNIT IV**

**Two-Dimensional Viewing:** The Viewing Pipeline – Viewing Coordinate Reference

Frame – Window-to-Viewport Coordinate Transformation – Clipping Operations – Point

Clipping – Line Clipping – Cohen Sutherland Line Clipping – Liang-Barsky Line Clipping –

Text Clipping. (15 Hours)

#### **UNIT V**

Graphical User Interfaces and Interactive Input Methods: The User Dialogue – Input of Graphical Data – Input Functions – Interactive Picture – Construction Techniques.

(15 Hours)

### **SELF-STUDY: (Not included for Examination)**

Ellipse generating algorithm and properties of ellipse (Pages 122-130)

#### **TEXT BOOK**

Donald Hearn, D., Pauline Baker, M. (2014). *Computer Graphics C version*, 2<sup>nd</sup> Indian Reprint, Pearson Education.

UNIT	CHAPTER	SECTIONS
I	1	1.1 - 1.8
	2	2.1 (Pages 56-62 ), 2.2 – 2.4
II	2	2.5 (Pages 80-83,87), 2.7
	3	3.1, 3.2 (Pages 104 -112), 3.5, 3.10, 3.14
III	4	4.1, 4.3, 4.5
	5	5.1 ,5.2, 5.4
IV	6	6.1 - 6.3, 6.5 - 6.7 (Pages 245 - 250), 6.10
${f v}$	8	8.1-8.3, 8.5

### REFERENCE BOOKS

- 1. Roy A Plastock, Zhigang Xiang (2015). *Schaum's outline of Computer Graphics*, 2<sup>nd</sup> Edition, Tata McGraw Hill, India.
- 2. John F. Hughes, Andries Van Dam, Morgan Mc Guire (2013). *Computer Graphics: Principles and Practice*, 3<sup>rd</sup> Edition, Addison-Wesley Professional.

Course Code 20UCSE61	PO1		PO2		PO3	PO4	PO5		PO6	PO7
	PSO									
	1.a	1.b	2.a	2.b	3	4	5.a	5.b	6	7
CO1	Н	M	Н	Н	Н	L	Н	L	-	-
CO2	Н	M	Н	Н	Н	L	Н	L	-	-
CO3	Н	M	L	Н	Н	M	Н	L	-	-
CO4	Н	M	L	Н	Н	Н	Н	L	-	-
CO5	Н	M	L	Н	Н	Н	Н	M	-	-

Dr. G. Karthigai Lakshmi Mrs. P. Aruna Devi Heads of the Departments Dr. G. Karthigai Lakshmi Mrs. V.Subashini Course Designers



(Belonging to Virudhunagar Hindu Nadars)
An Autonomous Institution Affiliated to Madurai Kamaraj University, Madurai
Re-accredited with 'A' Grade (3<sup>rd</sup> Cycle) by NAAC

#### VIRUDHUNAGAR - 626 001

# B.Sc. COMPUTER SCIENCE (2020 - 21 onwards)

Semester VI		Hours/Week: 5		
DSEC 3	INTRODUCTION TO INTERNET OF THINGS	Credits: 4		
Course Code 20UCSE62	IIIIVGS	Internal 25	External 75	

#### **COURSE OUTCOMES**

On completion of the course, the students will be able to

- CO1: describe the fundamental concepts, domain specific applications of IoT, physical devices, IoT protocols, design methodology, IoT tools. [K1]
- CO2: recognize IoT applications, physical devices used for IoT, types of protocols, IoT tools. [K2]
- CO3: demonstrate control structures, functions, arrays in Arduino, Raspberry pi commands, python program on Raspberry pi , design dynamic web application using JavaScript and Mongo DB. [K3]
- CO4: compare the different IoT physical devices, endpoints and analyse the IoT web applications and various tools for IoT. [K4]
- CO5: assess transducers, sensors, actuators and various IoT protocols. [K5]

#### **UNIT I**

Introduction to Internet of Things: Introduction — IoT Ecosystem — IoT Reference model — Domain Specific IoT — Introduction — Home automation — Smart Cities - Environment — Retail- Health and Lifestyle . (16 Hours)

#### **UNIT II**

Transducers, Sensors and Actuators: Defining Transducers, Sensors and Actuators

– Introduction to Transducers – Introduction to Sensors – Introduction to Actuators –

Interfacing Concepts to Embedded System – Wireless Sensor networks and its Technologies.

**IoT Protocols:** Protocol Classification – MQTT – XMPP – DDS – AMQP. Arduino – Temperature Humidity Sensors, Interface Arduino with LED. (15 Hours)

#### **UNIT III**

IoT Platform Design Methodology - IoT Physical Devices and Endpoints

Arduino UNO: Define Arduino –Exploring Arduino Uno learning Board–Installing

Software – Fundamentals of Arduino Programming– Introduction to Communications.

(15 Hours)

#### **UNIT IV**

**IoT Physical Devices and Endpoints Raspberry Pi:** Define Raspberry Pi – Exploring Raspberry Pi learning Board – Raspberry Pi Operating Systems – Operating System setup on Raspberry Pi – Raspberry Pi Comments – Programming Raspberry Pi with Python – **IoT Physical Devices and Endpoints Intel Galileo:** Intel Edison Board – Intel Galileo – Installing the Arduino IDE Software – Example modules on Intel Galileo.

(15 Hours)

#### **UNIT V**

**IoT Web Application Development:**Introduction— HTML — CSS —JavaScript — MongoDB - **Tools for IoT:** Introduction — Chef — Puppet. (14 Hours)

#### **SELF-STUDY: (Not included for Examination)**

Logical Design using Python-control flow, Functions, Modules, Packages, File Handling (Pages 141-154)

#### **TEXT BOOK**

Srinivasa K.G, Siddesh G.M, Hanumantha Raju R. (2019). *Internet of Things*, Cengage Learning India Pvt. Ltd. Delhi.

UNIT	CHAPTER	<b>SECTIONS</b>
I	1	1.1 - 1.3
	4	4.1 - 4.5,4.8
II	2	2.1- 2.6
	3	3.1- 3.5
Ш	5	5.1- 5.11
	7	7.1-7.5
IV	8	8.1-8.6
	9	9.1- 9.4
$\mathbf{V}$	10	10.1-10.5
	11	11.1- 11.3

### **REFERENCE BOOKS**

- 1. Arshdeep Bahga, Vijay Madisetti (2015). *Internet of Things: A Hands-On Approach*, Orient Blackswan Private Limited.
- 2. Raj Kamal (2017). *Internet of Things Architecture and Design Principles*, McGraw Hill.

Course Code 20UCSE62	PO1		PO2		PO3	PO4	PO5		PO6	PO7
	PSO									
	1.a	1.b	2.a	2.b	3	4	5.a	5.b	6	7
CO1	Н	-	L	L	-	L	Н	M	-	-
CO2	Н	-	M	M	L	L	M	M	-	-
CO3	Н	M	L	L	M	L	M	M	-	-
CO4	Н	M	M	M	M	M	M	M	-	L
CO5	Н	M	L	M	M	Н	L	Н	-	M

Dr. G. Karthigai Lakshmi Mrs.P.Aruna Devi Heads of the Departments Dr. M. Chamundeeswari Mrs.V.Subhasini Course Designers



(Belonging to Virudhunagar Hindu Nadars)

An Autonomous Institution Affiliated to Madurai Kamaraj University, Madurai

Re-accredited with 'A' Grade (3<sup>rd</sup> Cycle) by NAAC

#### VIRUDHUNAGAR - 626 001

# B.Sc. COMPUTER SCIENCE (2020 -21 onwards)

Semester VI		Hours/Weel	x: 5
DSEC 3	INTRODUCTION TO BIG DATA	Credits: 4	
Course Code 20UCSE63		Internal 25	External 75

#### **COURSE OUTCOMES**

On completion of the course, the students will be able to

- CO1: describe Big Data, its sources, architecture, dataset of R, data management and graphs in R. [K1]
- CO2: explore Big Data Analytics, Big Data Stack, Dataset management, data manipulation and graph plotting in R. [K2]
- CO3: use the Analytics method, data structures and graphs appropriate for domain specific applications. [K3]
- CO4: examine the Data Analytics using R. [K4]
- CO5: select suitable analytics flow, data management and visualisation methods for an application. [K5]

#### **UNIT I**

**Introduction to Big Data:** Definition of Analytics – Big Data - Characteristics of Big Data - Domain Specific Examples of Big Data - Analytics Flow for Big Data.

(15 Hours)

#### **UNIT II**

Big Data Stack - Raw Data Sources - Data Access Connectors - Data Storage - Batch Analytics - Real-time Analytics - Interactive Querying - Serving Databases, Web & Visualization Frameworks - Case Study: Weather Data Analysis. (15 Hours)

#### **UNIT III**

Introduction to R: Usage of R - Working with R - Packages - Using output as input: reusing results - Working With Large Datasets. Creating Dataset: Understanding Datasets - Data Structures - Data Input - Annotating datasets - Useful functions for working

with data objects. **Getting started with graphs:** Working with graphs - A Simple example - Graphical Parameters - Adding text, customized axes and legends - Combining graphs.

(15 Hours)

#### **UNIT IV**

Basic Data Management: Creating new variables - Recoding variables - Renaming variables - Missing values - Date values - Type Conversions - sorting data - Merging datasets - Subsetting datasets - Using SQL Statements to manipulate data. Advanced Data Management: Numerical & Character functions - Control flow - User-written functions - Aggregation and reshaping. (15 Hours)

#### UNIT V

**Basic graphs:** Bar Plots - Pie charts – Histograms - Kernel density plots - Box Plots - Dot plots. **Basic Statistics:** Descriptive Statistics – Frequency and contingency tables – Correlations. (15 Hours)

#### **SELF-STUDY: (Not included for Examination)**

#### Text Book 2

T-Test : Pages 158 – 160

Nonparametric tests of group differences: Pages 160 – 163

#### **TEXT BOOKS**

- 1. Arshdeep Bahga, Vijay Madisetti (2019). *Big Data Analytics: A Hands-On Approach*, Published by Arshdeep Bahga & Vijay Madisetti.
- 2. Robert I. Kabacoff (2015). *R in Action Data analysis and graphics with R*, 2<sup>nd</sup> Edition, Dreamtech press, New Delhi.

UNIT	TEXT BOOK	CHAPTER	SECTIONS
I	1	1	1.1-1.5
II	1	1	1.6, 1.9
III	2	1	1.1,1.3, 1.4,1.6,1.7
		2	2.1-2.5
		3	3.1-3.5
IV	2	4	4.2- 4.11
		5	5.2, 5.4-5.6
$\mathbf{V}$	2	6	6.1 - 6.6
		7	7.1-7.3

#### **REFERENCE BOOKS**

- 1. DT Editorial Services (2016). Big Data Black Book, Dreamtech press, New Delhi.
- 2. EMC Education Services. (2017). Data Science and Big Data Analytics, Wiley, New Delhi.
- 3. Nitin Upadhyay. (2018). *Big Data Management and Analytics*, Cengage Learning India Pvt. Ltd., Delhi.
- 4. Hadley Wickham & Garrett Grolemund. R for Data Science, 1st Edition, O'Reilly.

Course Code 20UCSE63 PS	PO1		PO2		PO3	PO4	PO5		PO6	PO7
	PSO 1.a	PSO 1.b	PSO	PSO	PSO 3	PSO 4	PSO	PSO	PSO 6	PSO 7
	150 1.a	150 1.0	2.a	2.b	1503	150 +	5.a	5.b	1500	1507
CO1	Н	M	M	L	M	M	M	M	-	L
CO2	Н	Н	Н	L	M	M	M	M	-	L
CO3	Н	Н	Н	L	M	Н	M	M	-	L
CO4	Н	Н	Н	M	Н	Н	M	Н	-	M
CO5	Н	Н	Н	M	Н	Н	M	Н	-	M

Dr. G. Karthigai Lakshmi Mrs.P.Aruna Devi Heads of the Departments Dr. G. Karthigai Lakshmi Mrs.P.Aruna Devi Course Designers



(Belonging to Virudhunagar Hindu Nadars)

An Autonomous Institution Affiliated to Madurai Kamaraj University, Madurai

Re-accredited with 'A' Grade (3<sup>rd</sup> Cycle) by NAAC

#### VIRUDHUNAGAR - 626 001

### B.Sc. COMPUTER SCIENCE (2020 - 21 onwards)

Semester VI		Hours/We	ek: 4
DSEC 4 Practical II	COMPUTER GRAPHICS LAB	Credits: 2	
Course Code		Internal	External
20UCSE61P		40	60

#### **COURSE OUTCOMES**

On completion of the course, the learners will be able to

CO1: write C programs for plotting graphics primitives and objects. [K3]

CO2: apply transformation and clipping techniques to graphical objects. [K3]

CO3: execute C programs using built-in graphical functions. [K3]

CO4: prepare record with graphics programs. [K3]

CO5: examine the merits, demerits and space complexity of different graphical algorithms. [K4]

#### Write Programs for

- 1. Line Drawing using DDA.
- 2. Line Drawing using Bresenham's algorithm.
- 3. Circle Drawing.
- 4. Displaying National flag.
- 5. Displaying Traffic signal.
- 6. Drawing house.
- 7. Draw a color cube and spin it.
- 8. 2D Transformations.
- 9. Reflection.
- 10. Shearing.
- 11. Bouncing Ball animation.
- 12. Moving Car with Background.
- 13. Cohen-Sutherland line clipping algorithm.
- 14. Fill a Polygon using scan line fill algorithm.

Course Code 20UCSE61P	PO1		PO2		PO3	PO4	PO5		PO6	PO7
	PSO									
	1.a	1.b	2.a	2.b	3	4	5.a	5.b	6	7
CO1	Н	Н	Н	Н	Н	M	M	Н	M	M
CO2	Н	Н	Н	Н	Н	M	M	Н	Н	M
CO3	M	M	M	L	M	-	-	-	-	-
CO4	L	L	M	L	L	-	-	-	-	-
CO5	Н	Н	Н	Н	Н	Н	M	Н	Н	Н

Dr. G. Karthigai Lakshmi Mrs. P. Aruna Devi Heads of the Departments Dr. G. Karthigai Lakshmi Mrs. P. Aruna Devi Course Designers



(Belonging to Virudhunagar Hindu Nadars)

An Autonomous Institution Affiliated to Madurai Kamaraj University, Madurai

Re-accredited with 'A' Grade (3<sup>rd</sup> Cycle) by NAAC

#### VIRUDHUNAGAR - 626 001

### B.Sc. COMPUTER SCIENCE (2020-21 onwards)

Semester VI		Hours/We	ek: 4
DSEC 4 Practical II		Credits: 2	
Course Code	AND MAYA LAB	Internal	External
20UCSE62P		40	60

#### **COURSE OUTCOMES**

On completion of the course, the students will be able to

CO1: implement the timeline and scenes in a movie. [K3]

CO2: create animation using Tweening and Morphing. [K3]

CO3: explore multi layer animations. [K3]

CO4: prepare record with Flash and MAYA programs using basic animation, multilayer animation, Tween and Marphing. [K3]

CO5: examine implementation of animations using 2D and 3D characters. [K4]

#### **Exercises using Animate**

- 1. Create a Movie which includes Text Effects (Zooming, Rotating. Jumping)
- 2. Create a Movie which includes
  - (i) frame by frame animation
  - (ii) animation using guided path
- 3. Create a movie which includes an object animation using Motion Tweening (Bouncing Ball).
- 4. Create a movie which includes Animation using Multi-Layer (Globe Animation).
- 5. Create a movie which includes Animation using Multi-Layer (Wind Mill Animation).
- 6. Create a movie using shape Tweening (Countdown animation).
- 7. Create a movie which includes Image / Text Morphing.
- 8. Design a Commercial advertisement banner.

### **Exercises using Maya**

- 9. Create a 2D character.
- 10. Create a 3D character.
- 11. Create Background Scene.
- 12. Create a 3D flower vase.
- 13. Create a 3D table.
- 14. Create Text.
- 15. Flying Arrows.
- 16. Model a Screw Driver.

Course Code 20UCSE62P	PO1		PO2		PO3	PO4	PO5		PO6	PO7
	PSO									
	1.a	1.b	2.a	2.b	3	4	5.a	5.b	6	7
CO1	Н	Н	Н	L	M	-	M	-	-	M
CO2	Н	Н	Н	M	M	-	M	-	-	M
CO3	Н	Н	Н	M	Н	-	M	M	-	M
CO4	Н	Н	Н	Н	Н	-	M	M	-	M
CO5	Н	Н	M	M	Н	-	M	L	-	M

Dr. G. Karthigai Lakshmi Mrs. P. Aruna Devi Heads of the Departments Dr. M. Chamundeeswari Mrs. M. Sangeetha Alias Sheeba Course Designers



(Belonging to Virudhunagar Hindu Nadars)

An Autonomous Institution Affiliated to Madurai Kamaraj University, Madurai

Re-accredited with 'A' Grade (3<sup>rd</sup> Cycle) by NAAC

### VIRUDHUNAGAR - 626 001

### B.Sc. COMPUTER SCIENCE (2020-21 onwards)

Semester VI		Hours/Week	:: 4
DSEC 4 Practical II	DATA SCIENCE LAB	Credits:2	
Course Code 20UCSE63P		Internal 40	External 60

#### **COURSE OUTCOMES**

On completion of the course, the students will be able to

CO1: write programs in R using basic concepts like vector, array, matrix and functions. [K3]

CO2: write R programs to perform statistical analysis on the data and visualize the output.

[K3]

CO3: enter and execute R programs in an IDE with various inputs and sample dataset. [K3]

CO4: generate results and record outputs in an appropriate format. [K3]

CO5: analyse the results of the same problem with different procedures and methods. [K4]

#### Write R Program for the following:

- 1. Find the sum of natural numbers from 1 to N.
- 2. Print the multiplication table for given number.
- 3. Check whether a string is palindrome or not.
- 4. Find the largest element in a vector using function.
- 5. Write an infix function %div% and check if the left hand side divides right hand side. (For example 3 %div% 42 -->true)
- 6. Compute and plot the running totals of a vector using function.
- 7. Implement Linear & Binary search in a vector.
- 8. Perform month wise and sales person wise analysis of sales data for one year.
- 9. Create a 3-dimensional array using dim () and array() function.
- 10. Bind two matrices row wise and column wise.
- 11. Find the mean, median and mode for set of values.

12. Consider the following frequency distribution table of systolic blood pressure. Compute all the measures of dispersion.

Range	91-	101-	111-	121-130	131-140	141-	151-	161-170	171-
	100	110	120	121-130	131-140	150	160	101-170	180
Frequency	10	8	7	12	3	19	10	15	18

- 13. Obtain probability distribution of X, where X is number of spots showing when a six-sided symmetric die (i.e. all six faces of the die are equally likely) is rolled. Simulate random samples of sizes 40, 70 and 100 respectively and verify the frequency interpretation of probability.
- 14. Find the probability distribution for the set of colors & to pick 3 colors with the restriction that the same colors are not picked more than once.
- 15. Create data frame and perform the following operations:
  - a. Access
  - b. Modify
  - c. Add components
  - d. Delete components
- 16. Create data frame and find frequency count, proportion within row & column and proportion within entire data table.
- 17. Create data frame and perform subset operation using slice () & filter ().
- 18. Make visual representations of any data using base, lattice and ggplot2 packages in R.
- 19. Draw Boxplot for the Iris data set in R and do the following
  - a. Add notches to the boxes in the plot.
  - b. Increase the distance between boxes in the plot.
  - c. Add the title to the boxplot.

Course Code 20UCSE63P PSO 1.a	PO1		PO2		PO3	PO4	PO5		PO6	PO7
	DSO 1 a	PSO 1.b	PSO	PSO	PSO 3	PSO 4	PSO	PSO	PSO 6	PSO 7
	150 1.a	130 1.0	2.a	2.b	1303	1304	5.a	5.b	1300	
CO1	Н	Н	L	L	Н	L	-	-	-	-
CO2	Н	Н	L	M	Н	M	M	M	-	-
CO3	Н	Н	Н	ı	-	-	ı	-	L	ı
CO4	Н	Н	Н	1	-	-	ı	-	L	1
CO5	Н	Н	L	M	Н	Н	M	M	L	-

Dr. G. Karthigai Lakshmi Mrs. P. Aruna Devi Heads of the Departments Dr. R. Barani Ms. A. Dhivya Course Designers



(Belonging to Virudhunagar Hindu Nadars)

An Autonomous Institution Affiliated to Madurai Kamaraj University, Madurai

Re-accredited with 'A' Grade (3<sup>rd</sup> Cycle) by NAAC

#### VIRUDHUNAGAR - 626 001

## B.Sc. COMPUTER SCIENCE (2020-21 onwards)

Semester VI		Hours/Week	:: 1 T + 1 P
SEC 6 Practical IV	PHP AND MYSOL LAB	Credits: 2	
Course Code 20UCSS61P		Internal 40	External 60

#### **COURSE OUTCOMES**

On completion of the course, the students will be able to

- CO1: formulate and write user interactive web pages with necessary validations. [K3]
- CO2: design and develop the web pages using databases, COOKIES, and SESSIONS. [K3]
- CO3: demonstrate the user interactive webpages with the help of real time inputs. [K3]
- CO4: prepare output of interactive web pages and database manipulations. [K3]
- CO5: develop web pages for personal and business applications to satisfy real life requirements. [K4]

#### Write PHP Program for the following:

- 1. Display the Resume (Use PHP code to calculate Age).
- 2. Display Student Mark details (Use variables and constants in PHP to assign the marks and to calculate total, average and result).
- 3. Design a webpage that performs various Number Manipulation operations (Use Ordered list to display choice).
- 4. Design a webpage that performs various Number Checking operations (Use combo box to display choice and PHP functions to implement Checking).
- 5. Design a webpage that supports various String Operations (Use radio button to display the choices and use PHP string functions).
- 6. Design E-tutorial for Logic Gates (Use Image map to display the E-tutorial content).
- 7. Design a webpage to display the details of each district in Tamil Nadu (Use Image map).
- 8. Implement English to English Dictionary (Use Associative Array).

- 9. Design the webpage for User Login (Use MYSQL).
- 10. Design the webpage for Alumnae Registration and also perform validation (Use MYSQL).
- 11. Design the webpage to get the Register Number and display the mark details of a student (Use select statement to read data from database).
- 12. Display the student details by getting the register number (Use select and join statement).
- 13. Implement the Bank transactions 'Deposit' and 'Withdraw' (Use update statement).
- 14. Store the current date and time in a COOKIE and display the information about the 'Last Visit'.
- 15. Store the number of visits on a web page in SESSION and to show it on the webpage. (Increment the count on each refresh of the web page).

Course Code	PO1		PO2		PO3	PO4	PO5		PO6	PO7
20UCSS61P	PSO									
200C3301F	1.a	1.b	2.a	2.b	3	4	5.a	5.b	6	7
CO1	Н	Н	Н	Н	Н	M	M	Н	M	M
CO2	Н	Н	Н	Н	Н	M	M	Н	Н	M
CO3	M	M	M	L	M	-	-	-	-	-
CO4	L	L	M	L	L	-	-	-	-	1
CO5	Н	Н	Н	Н	Н	Н	M	Н	Н	Н

Dr. G. Karthigai Lakshmi Mrs. P. Aruna Devi Heads of the Departments Dr. R. Barani Mrs. M. Sangeetha Alias Sheeba Course Designers

(Belonging to Virudhunagar Hindu Nadars)

An Autonomous Institution Affiliated to Madurai Kamaraj University, Madurai

Re-accredited with 'A' Grade (3<sup>rd</sup> Cycle) by NAAC

#### VIRUDHUNAGAR - 626 001

### B.Sc. COMPUTER SCIENCE (2023 - 2024 onwards)

Semester VI		Hours/Week:	1 T + 1P
SEC 6 Practical IV	PYTHON PROGRAMMING LAB	Credits: 2	
Course Code 22UCSS61P		Internal 40	External 60

#### **COURSE OUTCOMES**

On completion of the course, the students will be able to

- CO1: write Python Programs for various control structures of Python. [K3]
- CO2: data flow chart and write programs for various program structures of Python. [K3]
- CO3: demonstrate data representation using List, Tuple, Dictionary, Strings and GUI Applications in Python. [K3]
- CO4: design object-oriented programs with classes and exception handling mechanism in python. [K3]
- CO5: explore the uses of Python Programs. [K4]

### Write Python Programs for the following concepts

- 1. Various Data types
- 2. Arithmetic Operations
- 3. String Operations
- 4. Conditional Statements
- 5. Iterative Statements
- 6. Array
- 7. Built-in Functions
- 8. User defined Functions
- 9. Recursion
- 10. Classes
- 11. Inheritance
- 12. Exception Handling

- 13. User Defined Exceptions
- 14. File I/O operations
- 15. Tuples
- 16. Dictionaries
- 17. Lists
- 18. Date and Time Module
- 19. Package Creation
- 20. 2D & 3D Plots

### **Web References**

- 1. https://www.w3schools.com/python/matplotlib\_intro.asp
- 2. https://www.geeksforgeeks.org/plot-2d-data-on-3d-plot-in-python/amp/

Course Code	PC	PO1		PO2		PO4	PO5		PO6	PO7
22UCSS61P	PSO									
220033011	1.a	1.b	2.a	2.b	3	4	5.a	5.b	6	7
CO1	Н	Н	L	M	M	M	M	M	L	ı
CO2	Н	Н	L	M	M	Н	M	M	L	ı
CO3	Н	Н	M	M	M	M	Н	Н	L	L
CO4	Н	Н	Н	M	Н	Н	Н	Н	Н	M
CO5	Н	Н	Н	Н	Н	Н	Н	Н	Н	Н

Dr. G. Karthigai Lakshmi Mrs. P.Aruna Devi Heads of the Departments Mrs.T.Chitra Ms.M.Porkalai Selvi Course Designers